

Credit Card Transaction Report

Revenue

55M

Total Interest

7.84M

Amount

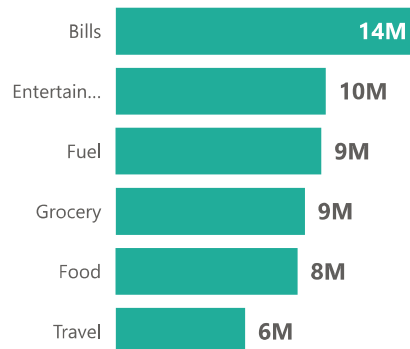
45M

T Count

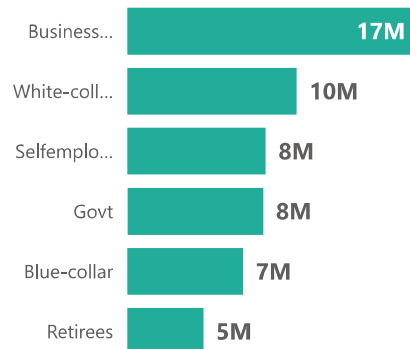
656K

Card_Category	Sum of Revenue	Sum of Total_Trans_Amt	Sum of Interest_Earned
Platinum	1135608	953314	1,61,629.05
Gold	2454072	2024078	3,73,784.16
Silver	5586332	4586746	8,12,081.28
Blue	46139398	36957875	64,95,887.74
Total	55315410	44522013	78,43,382.23

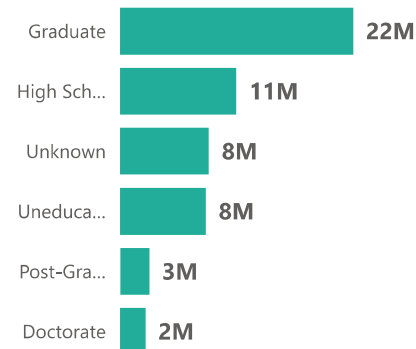
Revenue by Exp Type



Revenue by Customer Job



Revenue by Education level



Week_Start_Date

All

F

M

Silver

Blue

Gold

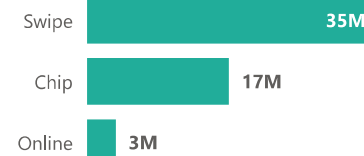
Platin...

Med

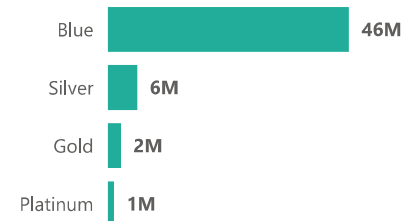
Low

High

Revenue by Exp Type



Revenue by Card Category



Q4

Q3

Q2

Q1

QTR Revenue and total trans count

