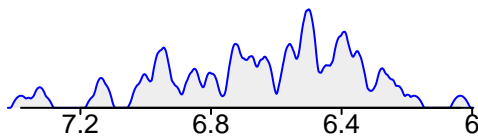


Nomogram

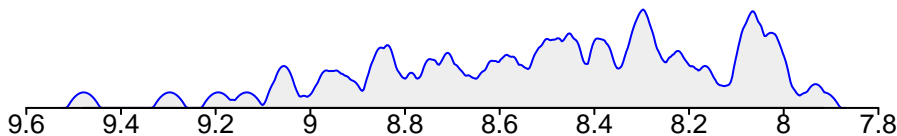
Points

0 10 20 30 40 50 60 70 80 90 100

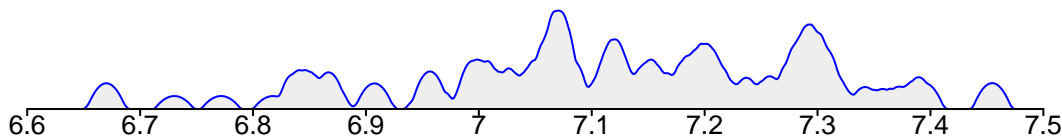
WWP1



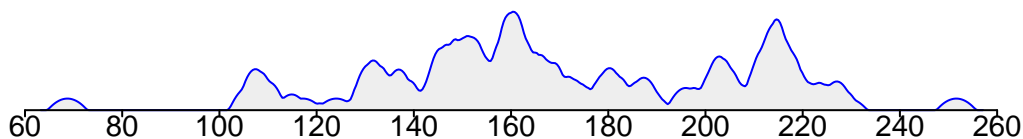
TRIM28



PDPK1



Total points



$Pr(.)$
0.002 0.008 0.025 0.1 0.3 0.7 0.9 0.965 0.99 0.997