

# Quality Dashboard

2020/01/0

2020/08/3



131K

Total Task



9860

7.53%  
Sample



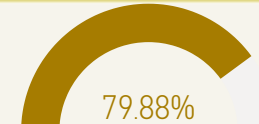
1984

20.12%  
Defects



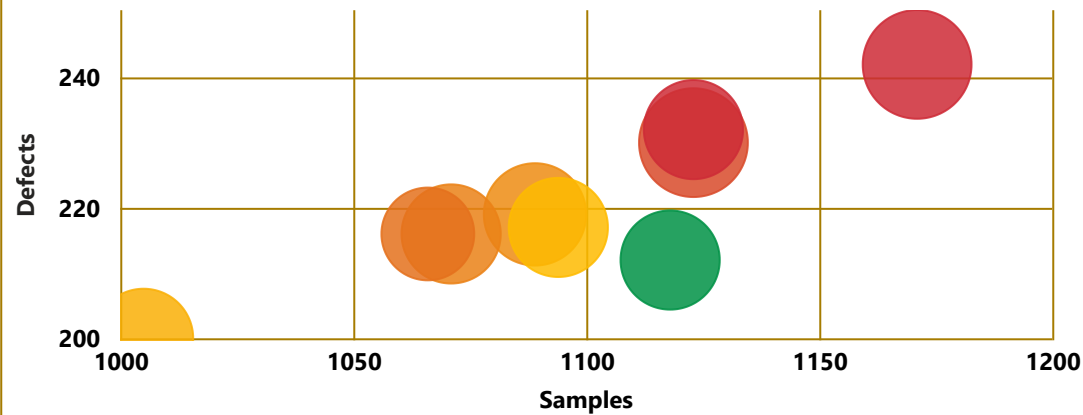
801

8.12%  
Fatal Error

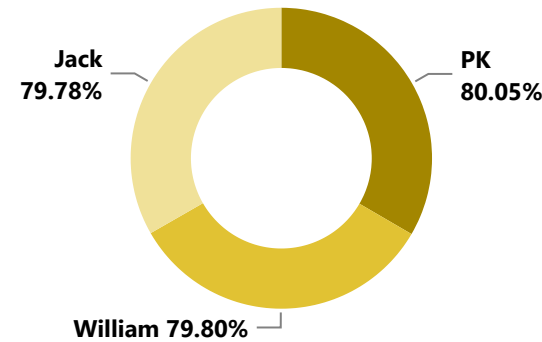


79.88%  
Quality Score

Samples Vs Defects Analysis



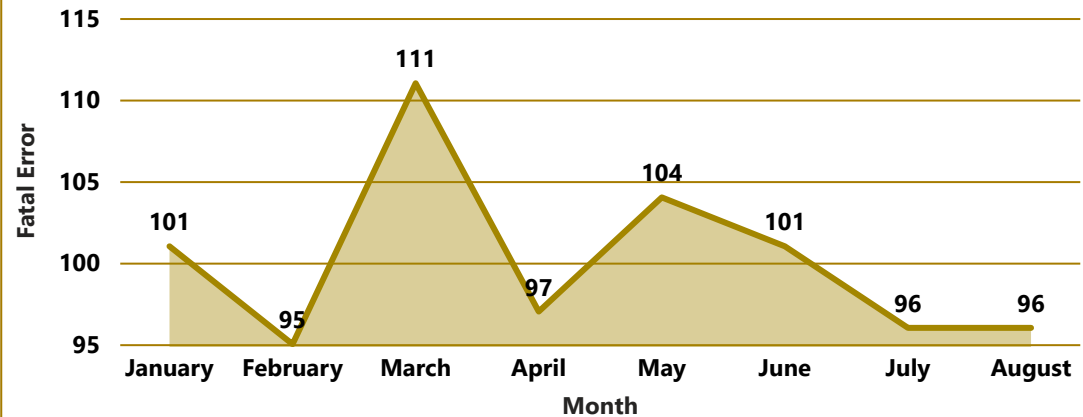
Quality Score by Supervisor



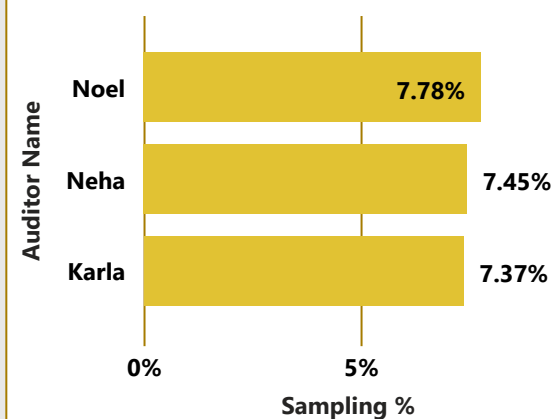
Quality Score by Work Location



Fatal Error by Month



Sampling % by Auditor Name



# Employee Performance

2020/01/0

2020/08/3

Supervisor	EMP Name	Total Task	Samples	Sampling %	Defects	Defects%	Fatal Error	Fatal Error%	Quality Score
☐ PK	Sachin Sierra	14337	1094	7.63%	217	19.84%	85	7.77%	80.16%
	Maude Rowland	14529	1005	6.92%	200	19.90%	85	8.46%	80.10%
	Mildred Frye	14822	1089	7.35%	219	20.11%	93	8.54%	79.89%
	<b>Total</b>	<b>43688</b>	<b>3188</b>	<b>7.30%</b>	<b>636</b>	<b>19.95%</b>	<b>263</b>	<b>8.25%</b>	<b>80.05%</b>
☐ William	Dalton Shaw	14720	1118	7.60%	212	18.96%	86	7.69%	81.04%
	Reef Tran	14541	1123	7.72%	230	20.48%	105	9.35%	79.52%
	Elana Montoya	14794	1123	7.59%	232	20.66%	83	7.39%	79.34%
	Henrietta O'Connor	14075	1171	8.32%	242	20.67%	104	8.88%	79.33%
	<b>Total</b>	<b>58130</b>	<b>4535</b>	<b>7.80%</b>	<b>916</b>	<b>20.20%</b>	<b>378</b>	<b>8.34%</b>	<b>79.80%</b>
☐ Jack	Dan Weeks	14702	1071	7.28%	216	20.17%	87	8.12%	79.83%
	Haleema Zamora	14379	1066	7.41%	216	20.26%	73	6.85%	79.74%
	<b>Total</b>	<b>29081</b>	<b>2137</b>	<b>7.35%</b>	<b>432</b>	<b>20.22%</b>	<b>160</b>	<b>7.49%</b>	<b>79.78%</b>
<b>Total</b>		<b>130899</b>	<b>9860</b>	<b>7.53%</b>	<b>1984</b>	<b>20.12%</b>	<b>801</b>	<b>8.12%</b>	<b>79.88%</b>