

COFFEE SHOP SALES

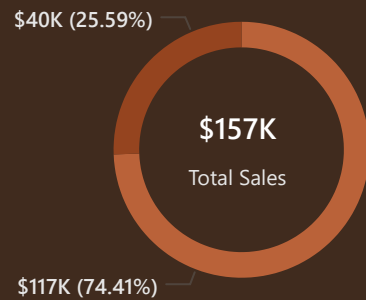
Sales Report

Month May 2023

May 2023

	Mon	Tue	Wed	Thu	Fri	Sat	Sun
1	2	3	4	5	6	7	
8	9	10	11	12	13	14	
15	16	17	18	19	20	21	
22	23	24	25	26	27	28	
29	30	31					

Sales by Weekday/Weekend



Sales by Store Location

Hell's Kitchen 52.60K	▲ +30.5% +12.3K vs LM
Astoria 52.43K	▲ +32.8% +13.1K vs LM
Lower Manhattan 51.70K	▲ +32.0% +12.5K vs LM

Total Sales

\$157K

▲ +31.8% | +37.8K vs LM



Total Orders

33527

▲ +32.3% | +8.2K vs LM



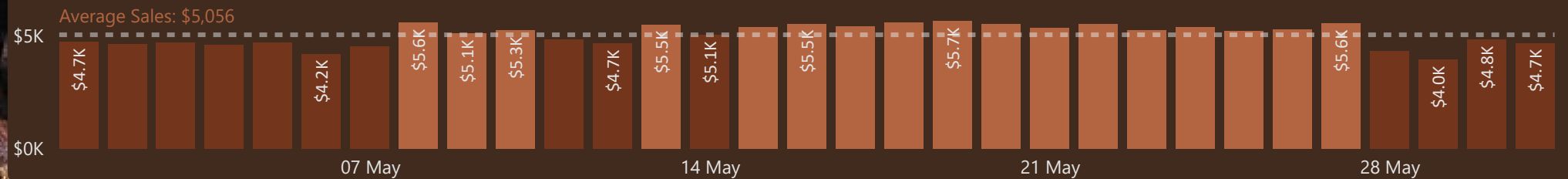
Total Quantity Sold

48233

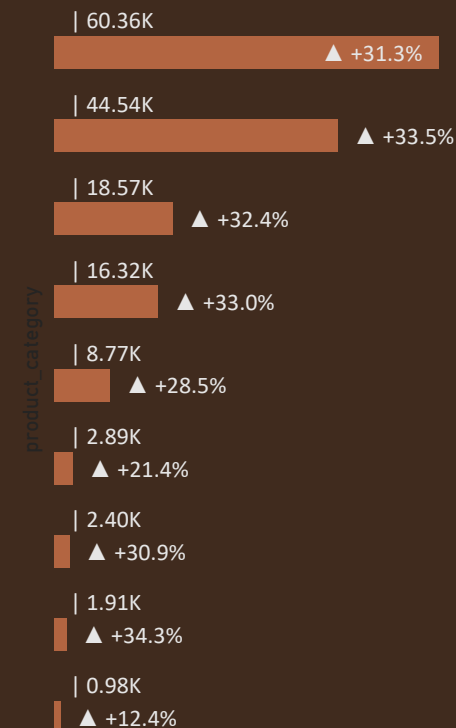
▲ +32.3% | +11.8K vs LM



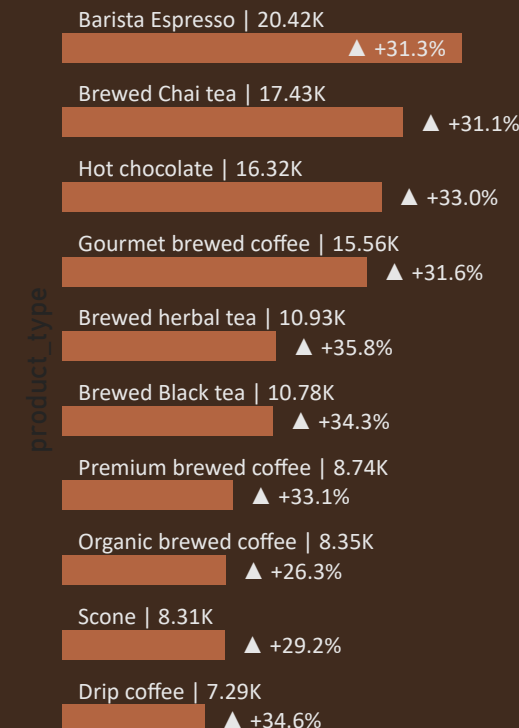
Sales trend over the period



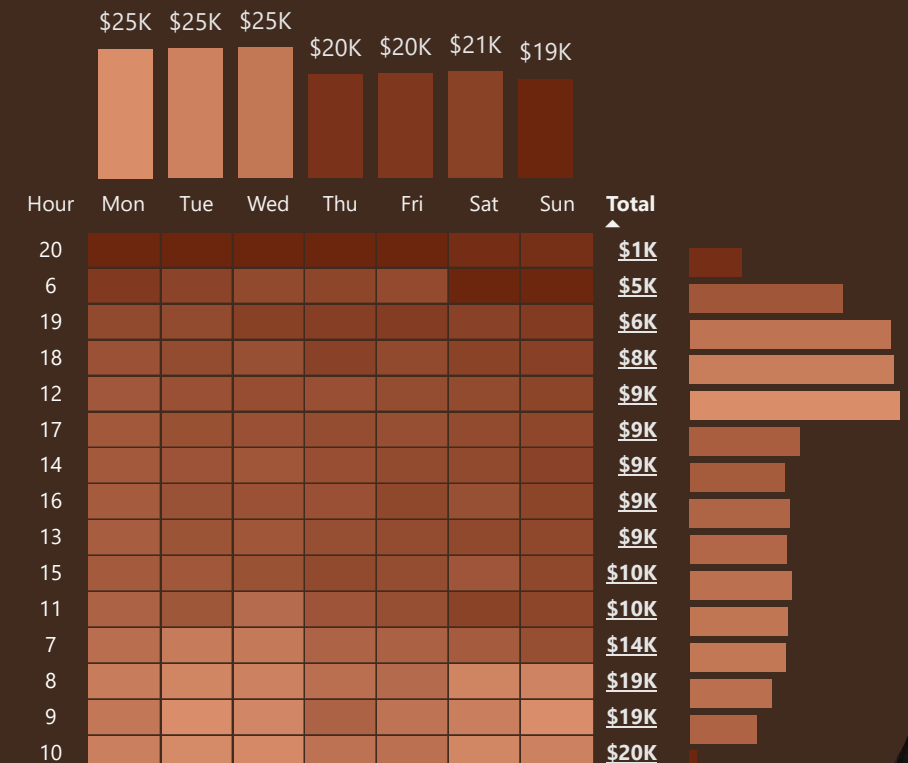
Sales by Product Category



Sales by Product Type



Sales by Day | Hours



Total Sales

\$6,98,812

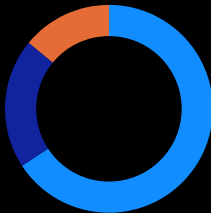
Total Orders

149116

Total Quantity Sold

214470

01 January 2023



● Sales

● Qty

● Orders

▼ vs LM

Total Sales

\$6,98,812

Total Orders

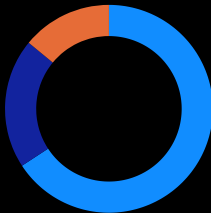
149116

Total Quantity Sold

214470

Fri

Hour No: 12



● Sales

● Qty

● Orders



vs LM