

Executive Summary

The Problem

Zomato a multinational restaurant aggregator and food delivery company, wants to know what restaurants are popular, what restaurants generate the highest revenue, and why? By looking at the given data, set we must pinpoint the exact factors that determine a restaurants' popularity and profitability to continue to increase sales.

The Proposed Solution

By focusing on cuisines that are more desirable in the specific region, we can possibly introduce a new order menu that caters to the demands of our consumers. Also, we can probably reduce the yearly lost profits by reducing or eliminating certain cuisines that are less desirable to consumers in the area. We believe the answer lies within our datasheet.

The Opportunity

By the end of our analysis, we should be able to propose a plan that will increase sales and cut losses of our client, Zomato.

The Value

Not only will we be able to increase profitability for our customer Zomato, we will be able to increase sales for restaurants that Zomato distributes their products to by showing them the data that will show them what cuisines are more desirable within their region.

Restaurant Analysis

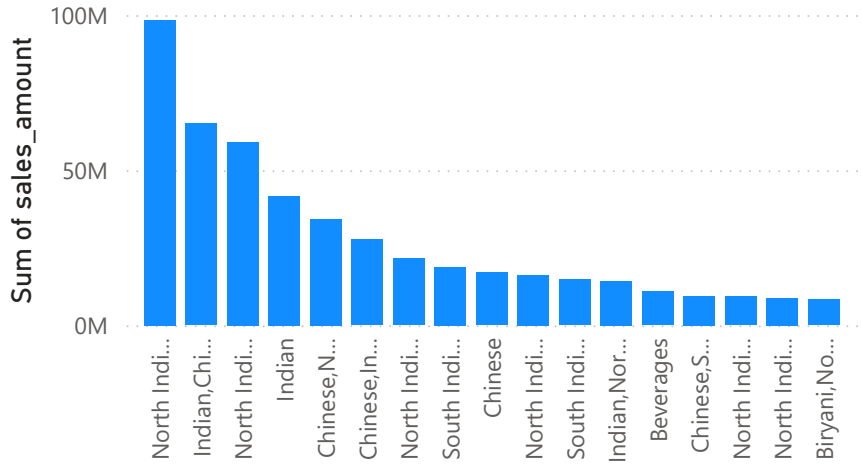
name	rating	rating_count
Domino's Pizza	3.8	100+ rating
Happy Brew Cafe	3.5	20+ rating
Jaysika DDN Fast Food	3.7	500+ rating
Huber & Holly	4.5	50+ rating
Blue Tokai Coffee Roasters	4.7	50+ rating
SRI LAKSHMI BAR AND RESTAURANT	2.8	20+ rating
Biryani House	3.6	50+ rating
REDDY VISHNU FAST FOODS	3.6	100+ rating
Mirch Masala	4.0	20+ rating
Jayhind Sweets	4.3	20+ rating

Total

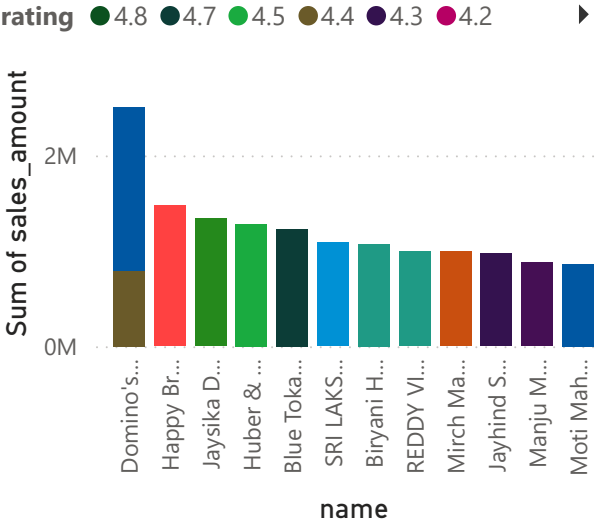
cuisine	name
North Indian,Chinese	Radhika Restaurant
American,Continental	KANHA SWEETS & NAMKEEN
North Indian,Combo	Honest
Chinese,Pizzas	Ajatsatru Hotel
Italian,Fast Food	The Wok Tales
Asian,North Indian	Veg Potli
Indian,Chinese	WoW China
Indian,Chinese	Black Chimney
North Indian,Continental	Paaji De Parathe
Indian	Hotel Chhungle International

Total

Sum of sales_amount by cuisine



Sum of sales_amount by name and rating

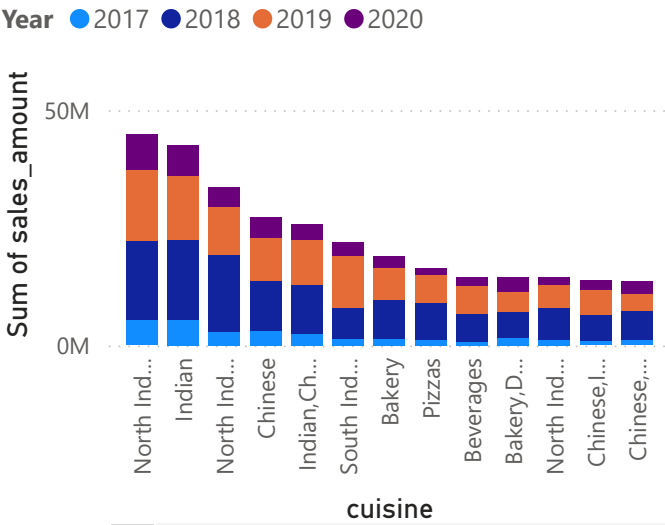


Sum of sales_amount by cuisine and Year

name	veg_or_nonveg
ZZZ Pizza Point	Non-veg
Zyqa Restaurant	Veg
Zyng - Pan Asian Dining	Veg
Zyqa	Veg
ZYAKA PARATHA	Veg
Zyaka Grills	Veg
Zwarma-The Shawarma Makers	Veg
Zwarma(The Shawarma Makers)	Veg
ZWARMA VNR (HYGIEIA)	Veg
Zwarma Vilwa Foods	Veg
Zwarma Limelight Kitchen	Veg
ZWARMA (TOWN CLUB)	Veg

Total

Sum of sales_amount by cuisine and Year

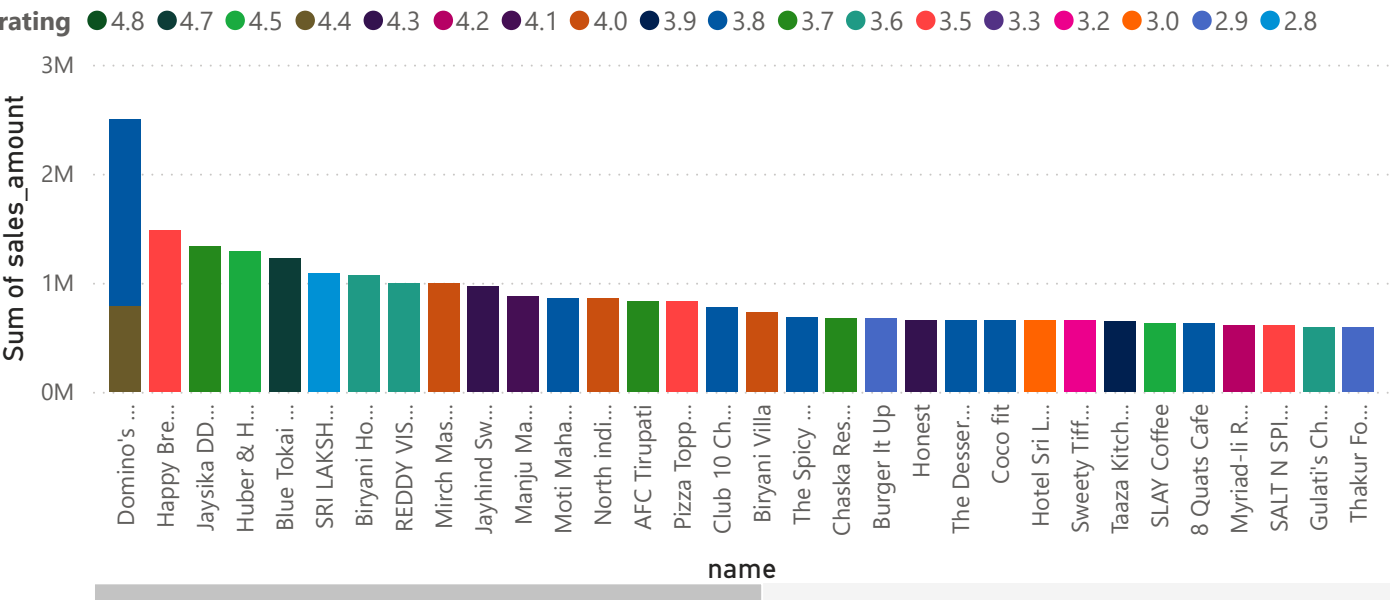


name	cuisine
Janta Snacks	North Indian
Domino's Pizza	North Indian
Happy Brew Cafe	Fast Food
Kouzina Kafe - The Food Court	South Indian
Jaysika DDN Fast Food	North Indian
Cafe Yummy	Chinese, Indian
Huber & Holly	Street Food
Krishna Food	Chinese
ZAATAR SPICE	Chinese, Indian
Blue Tokai Coffee Roasters	Fast Food
NBK Food Home	Chinese, Indian
McCafe by McDonald's	Pizzas, Italian

Total

name	rating	rating_count	Sum of sales_amount	cuisine
Domino's Pizza	3.8	100+ ratings	1492435	North Indian,Beverage
Happy Brew Cafe	3.5	20+ ratings	1477458	Fast Food,Biryani
Jaysika DDN Fast Food	3.7	500+ ratings	1338264	North Indian
Huber & Holly	4.5	50+ ratings	1283875	Street Food,South Indi
Blue Tokai Coffee Roasters	4.7	50+ ratings	1228148	Fast Food,Pizzas
SRI LAKSHMI BAR AND RESTAURANT	2.8	20+ ratings	1089685	Chinese,Biryani
Biryani House	3.6	50+ ratings	1072000	South Indian,North Inc
REDDY VISHNU FAST FOODS	3.6	100+ ratings	994954	Pizzas,Italian-American
Mirch Masala	4.0	20+ ratings	994241	Chinese,Indian
Jayhind Sweets	4.3	20+ ratings	970130	North Indian,Continen
Manju Mamta Restaurant	4.1	100+ ratings	878935	South Indian,North Inc
Moti Mahal Delux -Tandoori Trail	3.8	50+ ratings	860306	North Indian,Chinese
North indian fast food	4.0	20+ ratings	860306	Indian
AFC Tirupati	3.7	20+ ratings	829130	Pizzas,Italian-American
Pizza Toppers	3.5	100+ ratings	829130	Indian
Total			41694094	

Sum of sales_amount by name and rating



Here is a table and graph of restaurants with a rating of 2.8 to 4.8.

The majority of restaurants serve either American, Indian, Oriental, or Italian cuisine, or they specialize in deserts and beverages.

The rating count ranges from 0 to 10K plus ratings

Also, the sum of the restaurant sales are over 400,000.

All unnamed restaurants have been omitted.

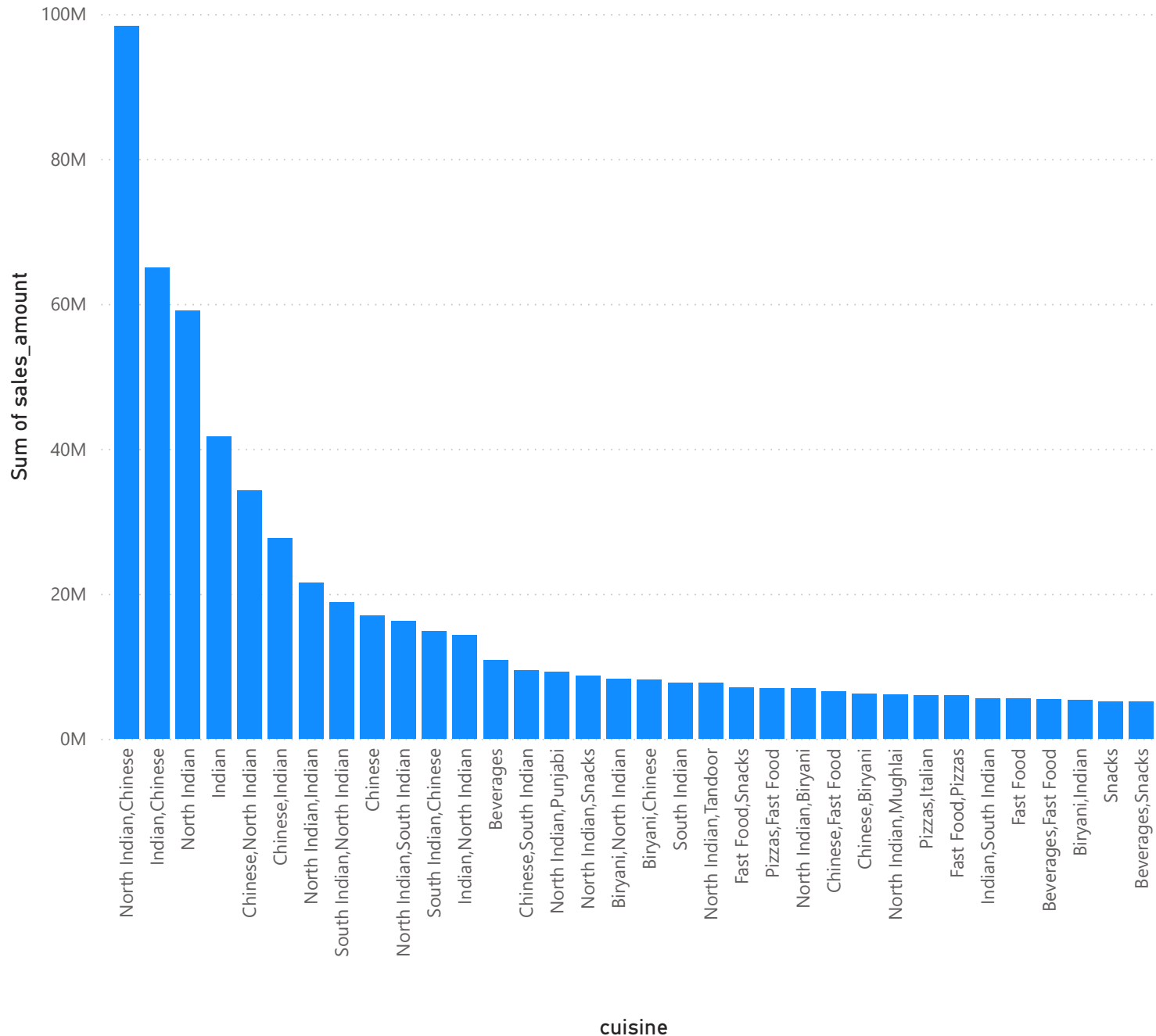
Regardless of the restaurants' rating, there were still signs of profit.

cuisine	name	Average of price	currency	Sum of sales_amount
North Indian,Chinese	Radhika Restaurant	499.00	INR	304259
American,Continental	KANHA SWEETS & NAMKEEN	385.00	INR	437292
North Indian,Combo	Honest	360.00	INR	659380
Chinese,Pizzas	Ajatsatru Hotel	359.00	INR	473759
Italian,Fast Food	The Wok Tales	350.00	INR	659380
Asian,North Indian	Veg Potli	325.00	INR	459083
Indian,Chinese	WoW China	325.00	INR	970130
Indian,Chinese	Black Chimney	319.00	INR	272968
North Indian,Continental	Paaji De Parathe	310.00	INR	401347
Indian	Hotel Chhungte International	300.00	INR	213449
Chinese,Continental	Sri Selva Balaji Hotel	299.00	INR	308611
North Indian,Continental	Zwarma	299.00	INR	357912
Indian,Chinese	THE SHAIKHS RESTAURANT	295.00	INR	216667
Beverages,Pizzas	McDonald's Gourmet Burger Collection	280.00	INR	356709
Indian,North Indian	Mamta food park	280.00	INR	364269
Chinese,North Indian	De Pizzeria	270.00	INR	412620
Chinese,North Indian	Woody Jhone's Pizza	270.00	INR	420731
Fast Food,Chinese	jay ambe bhajipav pulav & chinese	270.00	INR	322495
North Indian,American	McDonald's Gourmet Burger Collection	270.00	INR	300148
Street Food,South Indian	Huber & Holly	270.00	INR	1283875
Italian,Continental	Khurana Dhaba (Shaheed Bhagat Singh Chowk)	260.00	INR	357333
American,Pizzas	BOWL LICIOUS	250.00	INR	286926
Andhra,Biryani	Burger Kong	250.00	INR	216690
Chinese,North Indian	Happinezz Ice Creams by Vadilal	250.00	INR	251162
North Indian,Italian	New Hotel Ashok Bavan	250.00	INR	215009
Chinese,Indian	Gujrat Fry Center	249.00	INR	342755
Indian,North Indian	Heavens Park	249.00	INR	316218
Pizzas,Fast Food	Munchane Pizza	249.00	INR	213028
Chinese,South Indian	Fruitango	245.00	INR	563319
Indian,Chinese	Ronak Restaurant	240.00	INR	283704
North Indian	Cocoworks	240.00	INR	325977
North Indian	Jamila BBN Fast Food	240.00	INR	1228264
Total		86.70		203790169

After taking a look at the average prices of the items served at the restaurants, you will notice that even though some restaurants are expensive, they are still able to generate a great number of sales.

Now we must ask is there a certain kind of cuisine or a specific restaurant that is more popular than others and able to generate a large number of sales.

Sum of sales_amount by cuisine



By looking at the bar graph, you will notice that the cuisine that is most popular in our data is North Indian, Chinese.

So possibly depending on the type of cuisine sold at the restaurant can determine whether a business will be successful or fail.

name	veg_or_non_veg	price	rating	Sum of sales_amount
Domino's Pizza	Veg	50	3.8	1492435
Happy Brew Cafe	Veg	120	3.5	1477458
Jaysika DDN Fast Food	Veg	240	3.7	1338264
Huber & Holly	Veg	270	4.5	1283875
Blue Tokai Coffee Roasters	Veg	79	4.7	1228148
SRI LAKSHMI BAR AND RESTAURANT	Veg	159	2.8	1089685
Biryani House	Veg	120	3.6	1072000
REDDY VISHNU FAST FOODS	Veg	40	3.6	994954
Mirch Masala	Veg	195	4.0	994241
Jayhind Sweets	Veg	225	4.3	970130
Manju Mamta Restaurant	Veg	130	4.1	878935
Moti Mahal Delux -Tandoori Trail	Veg	155	3.8	860306
North indian fast food	Veg	90	4.0	860306
AFC Tirupati	Veg	40	3.7	829130
Pizza Toppers	Veg	20	3.5	829130
Club 10 Chicken	Non-veg	60	3.8	778588
Biryani Villa	Veg	80	4.0	725699
The Spicy Saga	Veg	140	3.8	682556
Chaska Restaurant	Veg	85	3.7	678398
Burger It Up	Veg	95	2.9	671963
Honest	Veg	360	4.3	659380
Coco fit	Veg	40	3.8	656648
Hotel Sri Lakshmi Bhavan	Veg	25	3.0	656648
Sweetly Tiffins & Fast Foods	Non-veg	39	3.2	656648
The Dessert Heaven - Pure Veg	Veg	30	3.8	656648
Taaza Kitchen	Veg	45	3.9	648676
8 Quats Cafe	Veg	55	3.8	629745
SLAY Coffee	Veg	145	4.5	616472
Myriad-li Restaurant And Banquet	Non-veg	179	4.2	613532
SALT N SPICE	Veg	120	3.5	612949
Domino's Pizza	Non-veg	90	4.4	599542
Coltite Chining Point	Veg	155	3.6	585556
Total				425466485

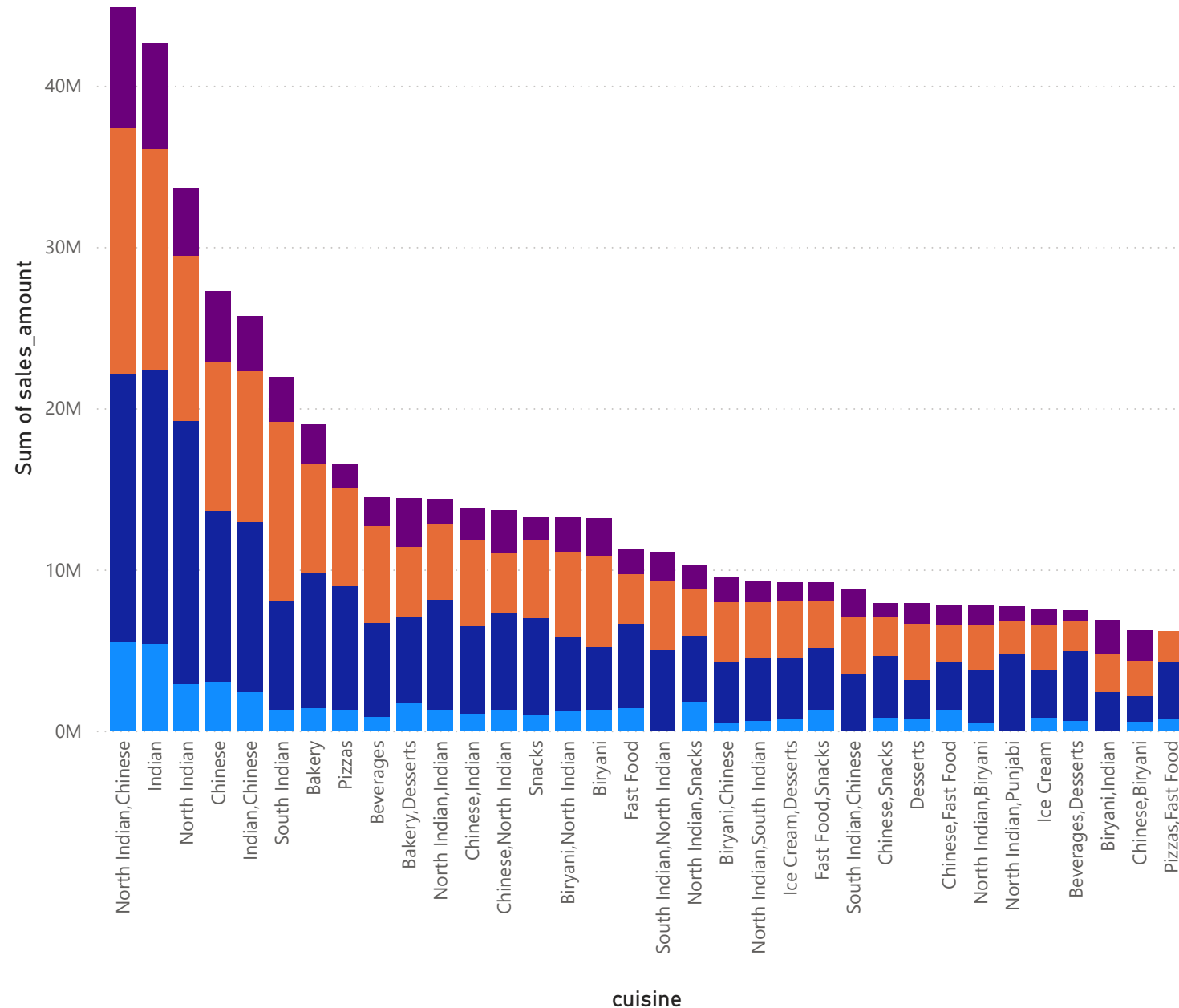
By looking at this table, we are able to see the restaurants that generate the most sales. You will also notice that even though some restaurants may have a low to no rating, or a higher average of priced items, they are still able to profit at a large amount and have success.

This also shows us that there are certain types of restaurants that are more popular than others.

The majority of restaurants in this region appeal to the vegan population.

Sum of sales_amount by cuisine and Year

Year ● 2017 ● 2018 ● 2019 ● 2020



This graph shows us the some of sales per cuisine each year.

Throughout the years North Indian Chinese cuisine has always been the most profitable restaurant archetype.

Year 2020 still has that cuisine type being the most profitable, but some food categories indicate that they haven't received any sales for the year. This shows the

name	cuisine	Sum of sales_amount
Janta Snacks	North Indian,Chinese	1510944
Domino's Pizza	North Indian,Beverages	1496536
Happy Brew Cafe	Fast Food,Biryani	1477458
Kouzina Kafe - The Food Court	South Indian,Chinese	1477394
Jaysika DDN Fast Food	North Indian	1338264
Cafe Yummy	Chinese,North Indian	1316921
Huber & Holly	Street Food,South Indian	1283875
Krishna Food	Chinese	1283875
ZAATAR SPICE	Chinese,Indian	1235347
Blue Tokai Coffee Roasters	Fast Food,Pizzas	1228148
NBK Food Home	Chinese,North Indian	1224088
McCafe by McDonald's	Pizzas,Italian	1160782
SRI LAKSHMI BAR AND RESTAURANT	Chinese,Biryani	1089685
Biryani House	South Indian,North Indian	1072000
Meals & More by The Asian Secret	Indian	1007972
Wack Waffles & Brownies	North Indian,Italian	996102
REDDY VISHNU FAST FOODS	Pizzas,Italian-American	994954
Mirch Masala	Chinese,Indian	994241
Sujay Krishna Cool Cafe	North Indian	984977
Jayhind Sweets	North Indian,Continental	970130
WoW China	Indian,Chinese	970130
Manju Mamta Restaurant	South Indian,North Indian	878935
Man Pasand Family Restaurant	Chinese,North Indian	873528
Moti Mahal Delux -Tandoori Trail	North Indian,Chinese	860306
North indian fast food	Indian	860306
NGO Restaurant	Maharashtrian,Kebabs	850509
Andhra military cafe	North Indian,Chinese	833143
AFC Tirupati	Pizzas,Italian-American	829130
Pizza Toppers	Indian	829130
Araku vari millet idli	Indian,Chinese	820810
PUNJAB TIME	North Indian,Chinese	809574
Red Chilli Chinese Food	North Indian,Chinese	807381
Total		963293874

By looking at this final table, it is safe to assume that ratings will not determines a business's success.

Businesses that serve North Indian, Chinese, South Indian, Pizzas, Biryani, Beverages, Maharashtrian, or Fast Food have a strong possibility of being successful in this region.