

Order Trends & Volume Analysis



All

2598

Total orders

¥3.7M

Total paid all orders

Price Ranges of Orders



¥12.89

Average price per Item

¥138.70

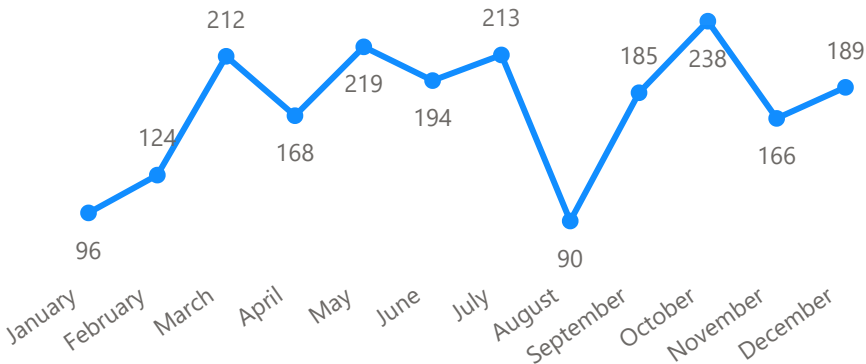
Highest price per Item

993

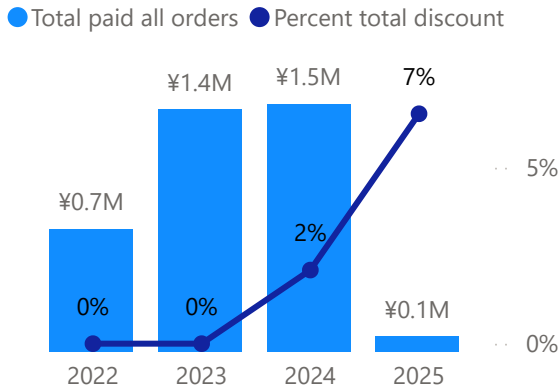
of Suppliers



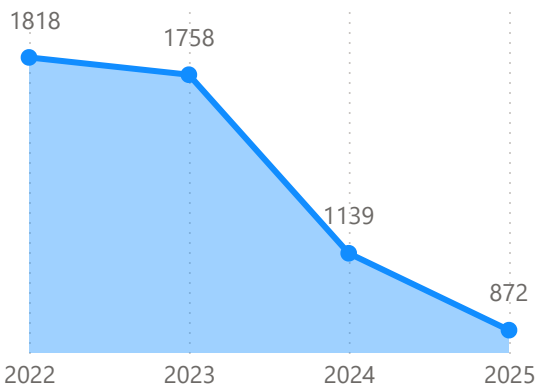
Total Orders each Month (2023 - 2024)



Total Paid and Discount

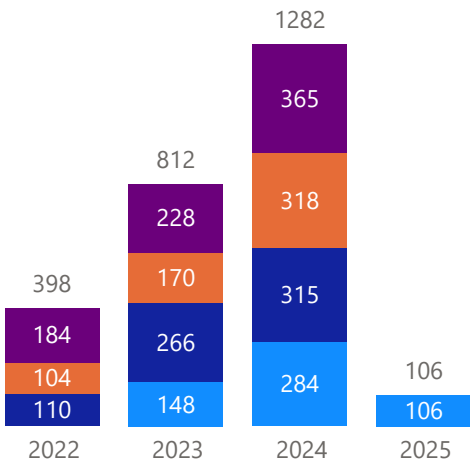


Avg Spent each



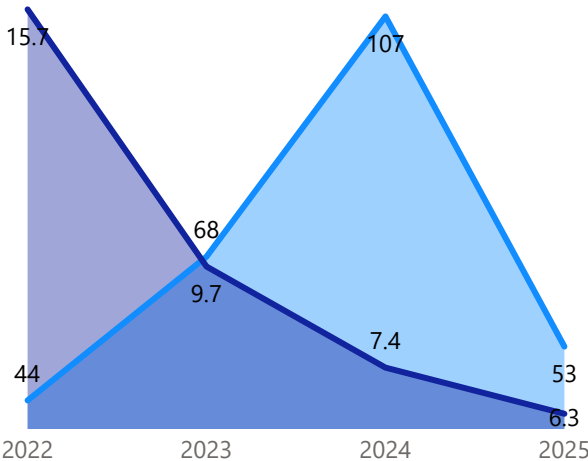
Total Orders per Year

Quarter ● Qtr 1 ● Qtr 2 ● Qtr 3 ● Qtr 4



Monthly Volume of Orders

● AVG Orders per Month ● AVG items per order



Supplier Summary

supplier ID	Orders	Total Items	Total Spent	Total Discount
126	22	6,269	¥90,991.2	¥0
69	27	1,318	¥85,777.4	¥0
265	35	11,982	¥81,172.2	¥1,968
528	67	19,855	¥74,709.3	¥1,096
188	23	4,692	¥55,787.4	¥1,019
557	14	2,509	¥48,332.3	¥0
448	14	3,481	¥48,153.1	¥0
181	6	1,590	¥45,446.3	¥0
792	17	1,374	¥42,293.5	¥0
671	12	727	¥42,012.0	¥0
57	13	643	¥41,022.0	¥0
Total	2598	581,005	¥3,703,947.5	¥36,563