

Port Scanner









192.168.63.1

Port Scanner Query Parameters:

IP or Host	192.168.63.1
Timeout (s)	5.0
Ports	TCP 21, TCP 80, TCP 443, TCP 143, TCP 993, TCP 110, TCP 995, TCP 22
Query Date	July 28, 2019 at 7:50:23 AM EDT

Port Scanner

192.168.63.1

	PORT TCP 21
	PORT TCP 80
	PORT TCP 443
	PORT TCP 143
	PORT TCP 993
	PORT TCP 110
	PORT TCP 995
	PORT TCP 22