

UB INFORMS Beamer Workshop

Demetrios Papazaharias¹

¹University at Buffalo

October 21, 2020



Table of Contents

1 Section 1

2 Section 2



This is a text in the first frame.



Table of Contents

1 Section 1

2 Section 2



Bullet Lists

This is a bullet list, with effects.

- Text on slide 1-4



Bullet Lists

This is a bullet list, with effects.

- Text on slide 1-4
- Text on slide 2-4



Bullet Lists

This is a bullet list, with effects.

- Text on slide 1-4
- Text on slide 2-4
- Text only on slide 3



Bullet Lists

This is a bullet list, with effects.

- Text on slide 1-4
- Text on slide 2-4
- Text on slide 4



Table of Contents

1 Section 1

2 Section 2



Blocks for Emphasis

Remark

Sample remark

Theorem

Sample theorem in red

Example

Examples are shown in green



First column text

$$\sum_{j \in \delta^+(i)} x_{ij} - \sum_{j \in \delta^-(i)} x_{ji} = b_i$$

- First item
- Second item

Second column text. Second column provides a nice layout



Overlay Area

- Use overlayarea environment in order to sequence images without them “dancing” on the slide



$$z^* = 8.2$$
$$(3.8, 3)$$

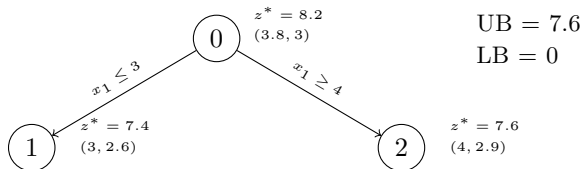
$$UB = 8.2$$

$$LB = 0$$



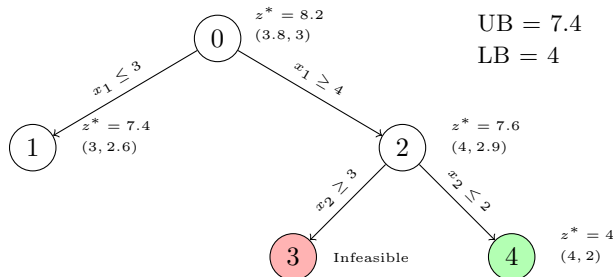
Overlay Area

- Use overlayarea environment in order to sequence images without them “dancing” on the slide



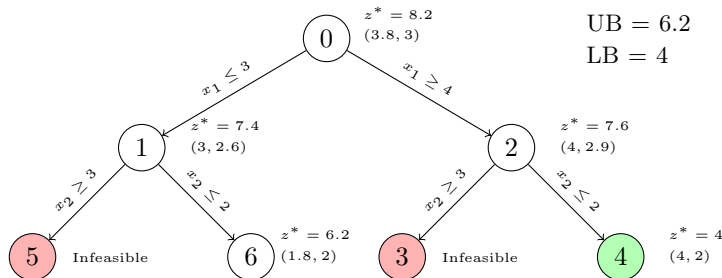
Overlay Area

- Use overlayarea environment in order to sequence images without them “dancing” on the slide



Overlay Area

- Use overlayarea environment in order to sequence images without them “dancing” on the slide



Overlay Area

- Use overlayarea environment in order to sequence images without them “dancing” on the slide

