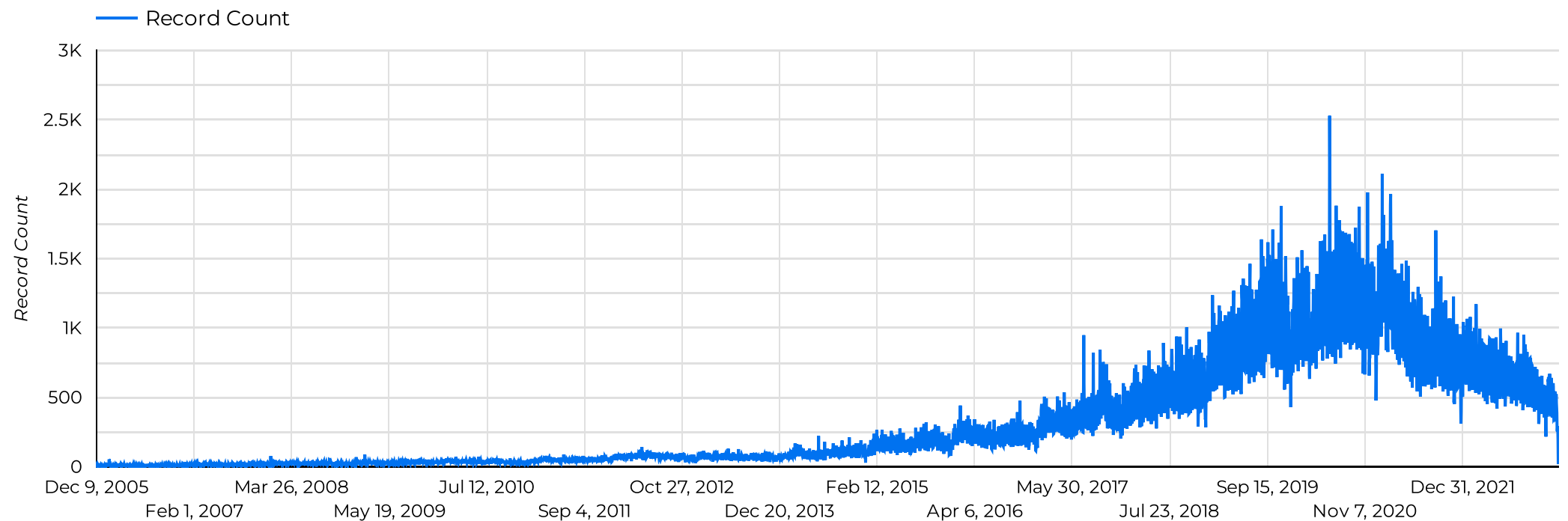


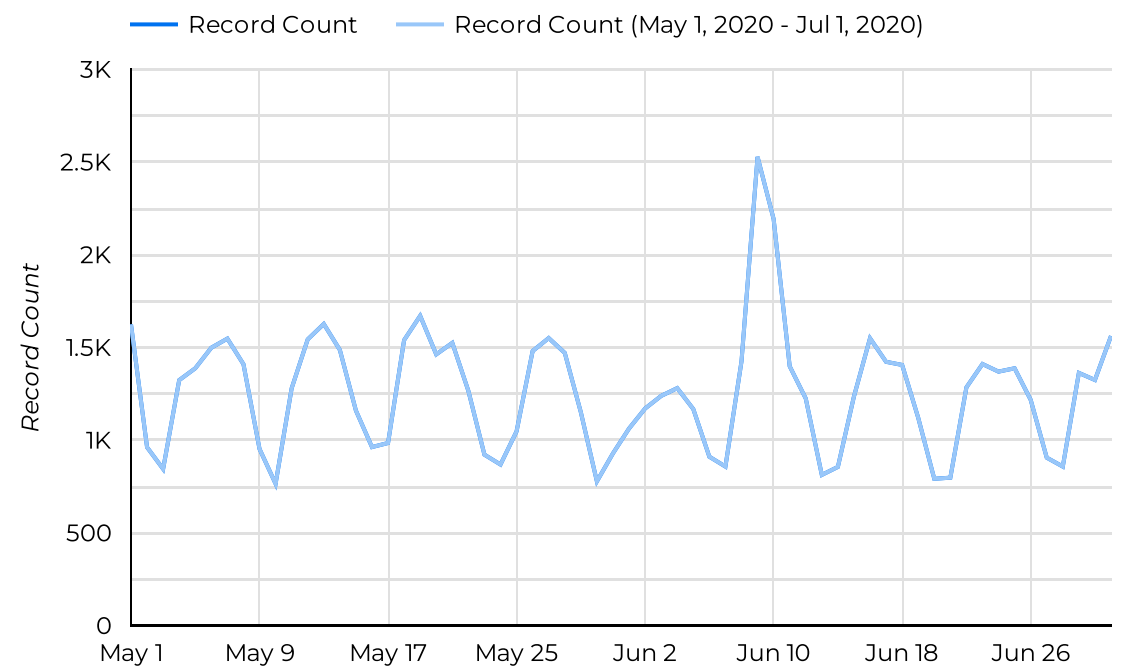
Podcast reviews: Average reviews per day analysis










Key points of the analysis:

1. Day 9 June, 2020 had over 2 500 reviews of podcasts written.
2. It seems like an outlier.
3. This day is not particularly special.
4. Reasons unknown.

This is part of the data from dataset uploaded at [kaggle.com](https://kaggle.com/datasets/thoughtvector/podcastreviews/versions/28) analysis. Full data:
kaggle.com/datasets/thoughtvector/podcastreviews/versions/28



Podcast reviews: Average rating analysis

day_of_week	rating ▾
Wednesday	4.64 
Friday	4.63 
Tuesday	4.63 
Thursday	4.63 
Monday	4.62 
Saturday	4.62 
Sunday	4.6 

Kay points of the analysis:

- 1. Reviews in the middle of workweek tend to be very well received.
- 2. Reviews written on Sunday tend to be the worst among other weekdays.