

amazon

\$137.3M

Total Revenue

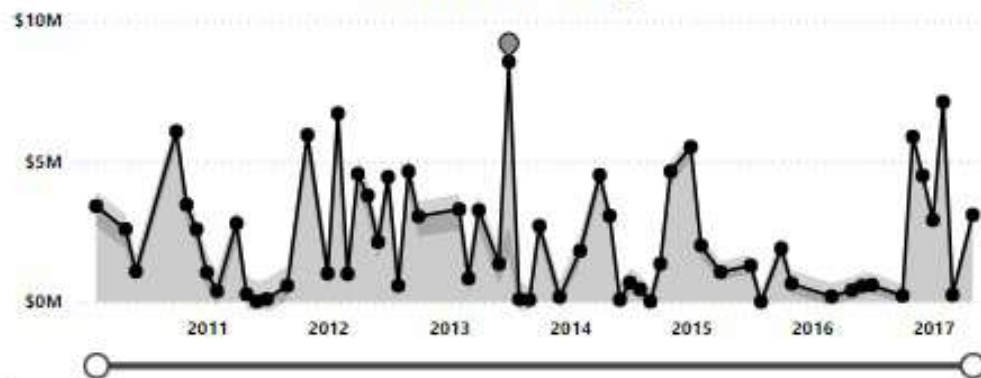
\$44.2M

Total Profit

512.9K

Total sales

Revenue Trending



Select all

2010

2011

2012

2013

2014

2015

2016

2017

Monthly Revenue

\$3.1M

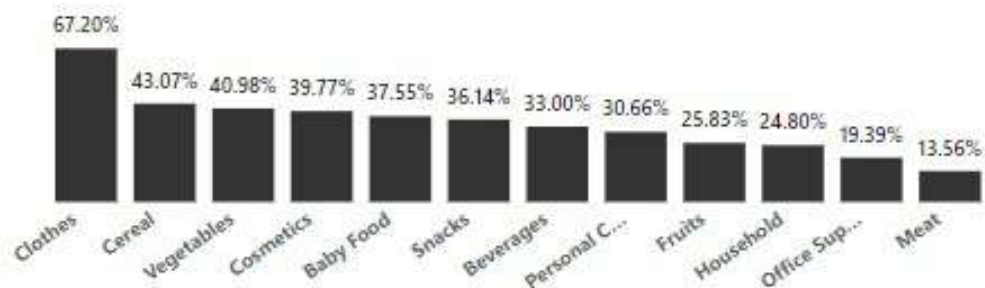
Monthly Profit

\$1.24M

Monthly Sales

16.88K

Profit Margin by Item Type



Item Type	Units Sold	Total Revenue	Total Profit
Baby Food	40.55K	\$10.35M	\$3,886.64K
Beverages	56.71K	\$2.69M	\$888.05K
Cereal	25.88K	\$5.32M	\$2,292.44K
Clothes	71.26K	\$7.79M	\$5,233.33K
Cosmetics	83.72K	\$36.60M	\$14,556.05K
Fruits	50.00K	\$0.47M	\$120.50K
Household	44.73K	\$29.89M	\$7,412.61K
Meat	10.68K	\$4.50M	\$610.61K
Office Supplies	46.97K	\$30.59M	\$5,929.58K
Personal Care	48.71K	\$3.98M	\$1,220.62K
Snacks	13.64K	\$2.08M	\$751.94K
Vegetables	20.05K	\$3.09M	\$1,265.82K

Region

- ☒ Select all
- ☐ Asia
- ☐ Australia and O...
- ☐ Central America...
- ☐ Europe
- ☐ Middle East and...
- ☐ Sub-Saharan Af...

Sales Channel

- ☒ Select all
- ☐ Offline
- ☐ Online

Order Priority

- ☐ Select all
- ☐ H
- ☐ L
- ☐ M

on

\$9.1M

Total Revenue

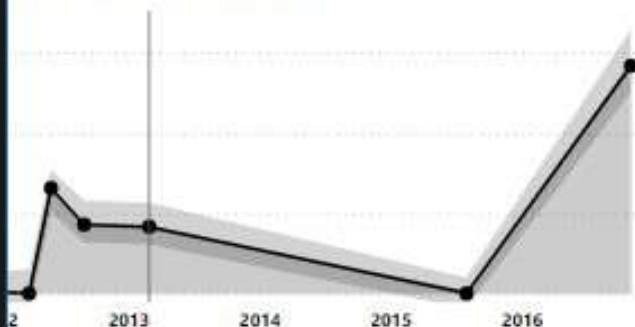
\$3.6M

Total Profit

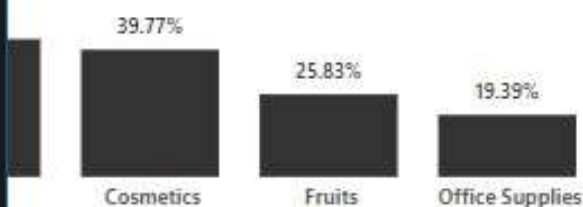
32.7K

Total sales

Revenue Trending



Margin by Item Type



Select all

2010

2011

2012

2013

2015

2016

Monthly Revenue

\$2.84M

Monthly Profit

\$1.13M

Monthly Sales

6.49K

Item Type	Units Sold	Total Revenue	Total Profit
Cereal	4.06K	\$0.84M	\$359.94K
Clothes	7.88K	\$0.86M	\$579.00K
Cosmetics	13.72K	\$6.00M	\$2,386.02K
Fruits	4.98K	\$0.05M	\$12.00K
Office Supplies	2.02K	\$1.32M	\$255.15K



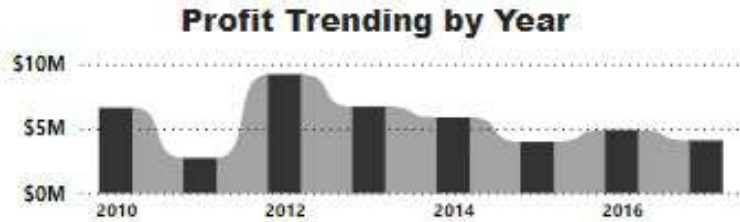
- Select all
- Asia
- Australia and Oceania
- Central America and the Caribbean
- Europe
- Middle East and North Africa
- North America
- Sub-Saharan Africa

- ☐ Select all
- ☐ Albania
- ☐ Angola
- ☐ Australia
- ☐ Austria
- ☐ Azerbaijan
- ☐ Bangladesh
- ☐ Belize
- ☐ Brunei

Item Type

All

Order Priority	Average of Ship Time
C	23.86
H	21.40
L	23.59
M	25.33



\$44.17M

Total Profit

\$137.35M

Total Revenue

Top 3 Item type By sell

Item Type	Total Profit	Units Sold
Baby Food	\$3.89M	41K
Beverages	\$0.89M	57K
Cereal	\$2.29M	26K
Clothes	\$5.23M	71K

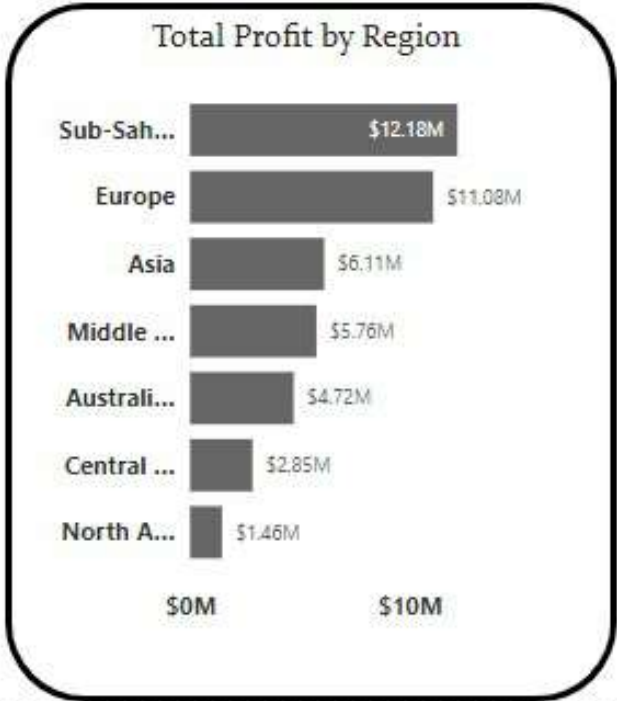
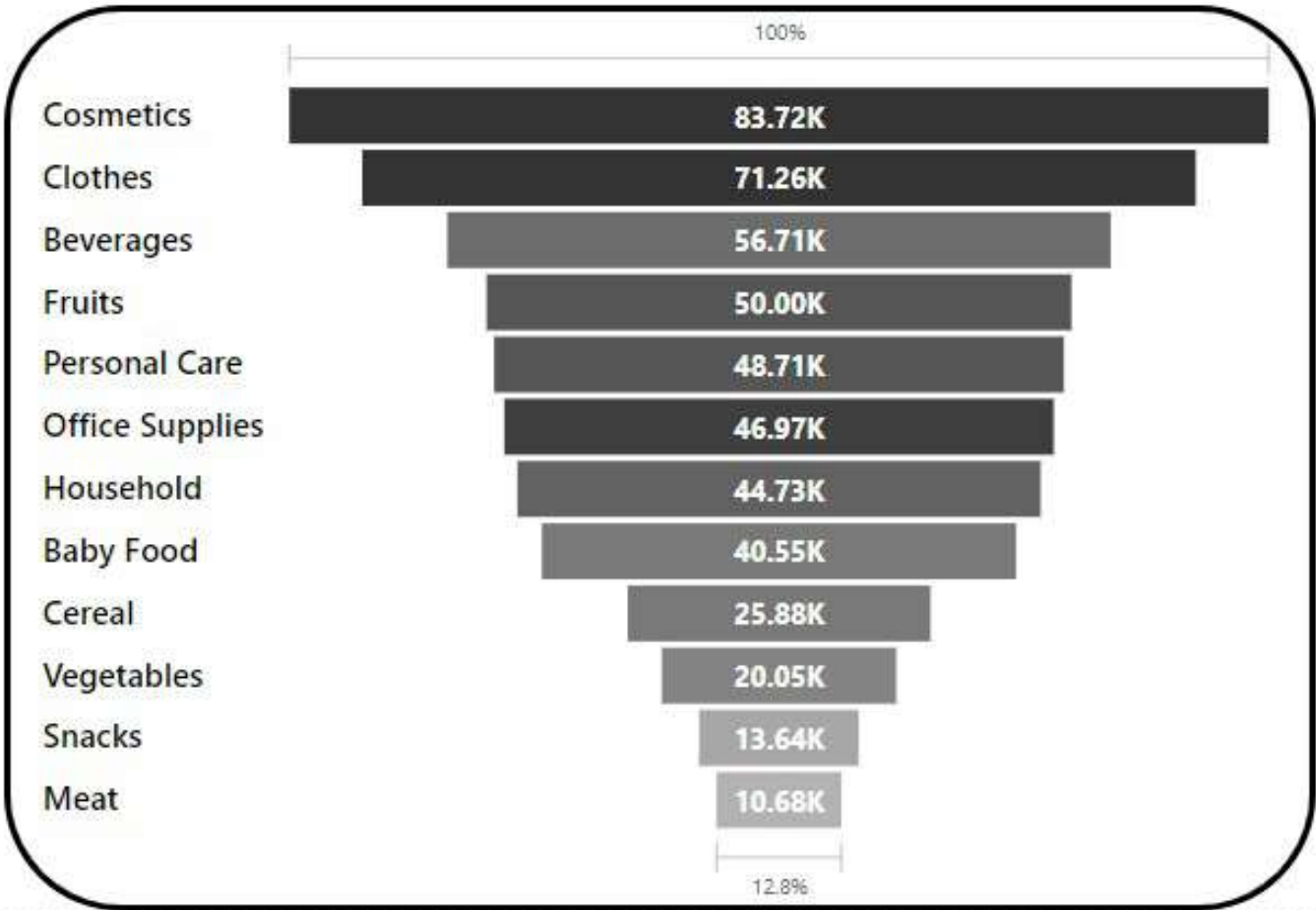


Select all	Australia and Oceania	Europe	North America
Asia	Central America and the Caribbean	Middle East and North Africa	Sub-Saharan Africa

Country

All

- Baby Food
- Beverages
- Cereal
- Clothes





Select all

Australia and
Oceania

Europe

North America

Asia

Central America
and the Caribbean

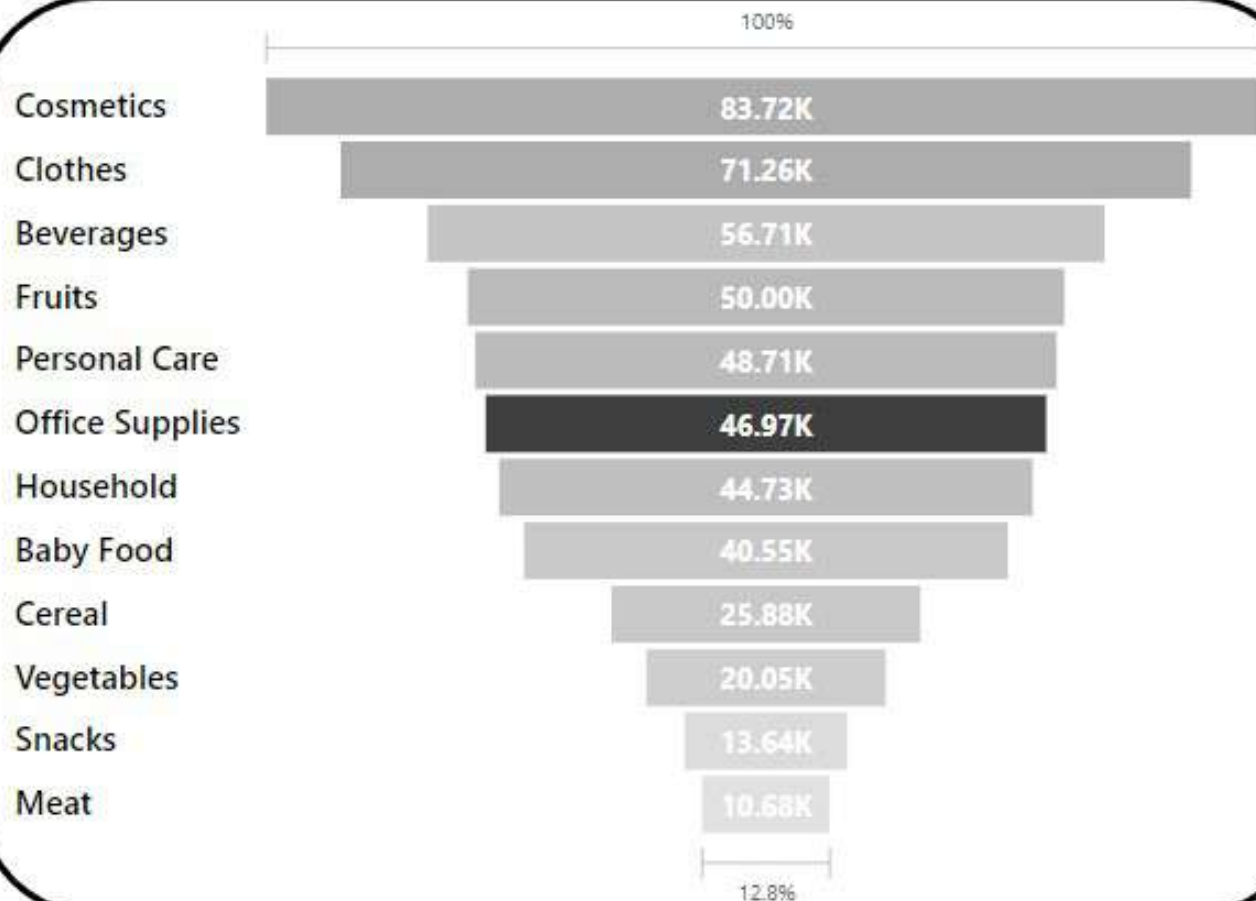
Middle East and
North Africa

Sub-Saharan
Africa

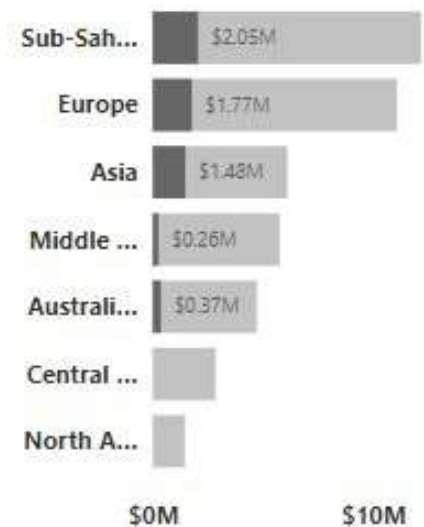
Country

All

Office Supplies



Total Profit by Region





Select all

Australia and
Oceania

Europe

North America

Asia

Central America
and the Caribbean

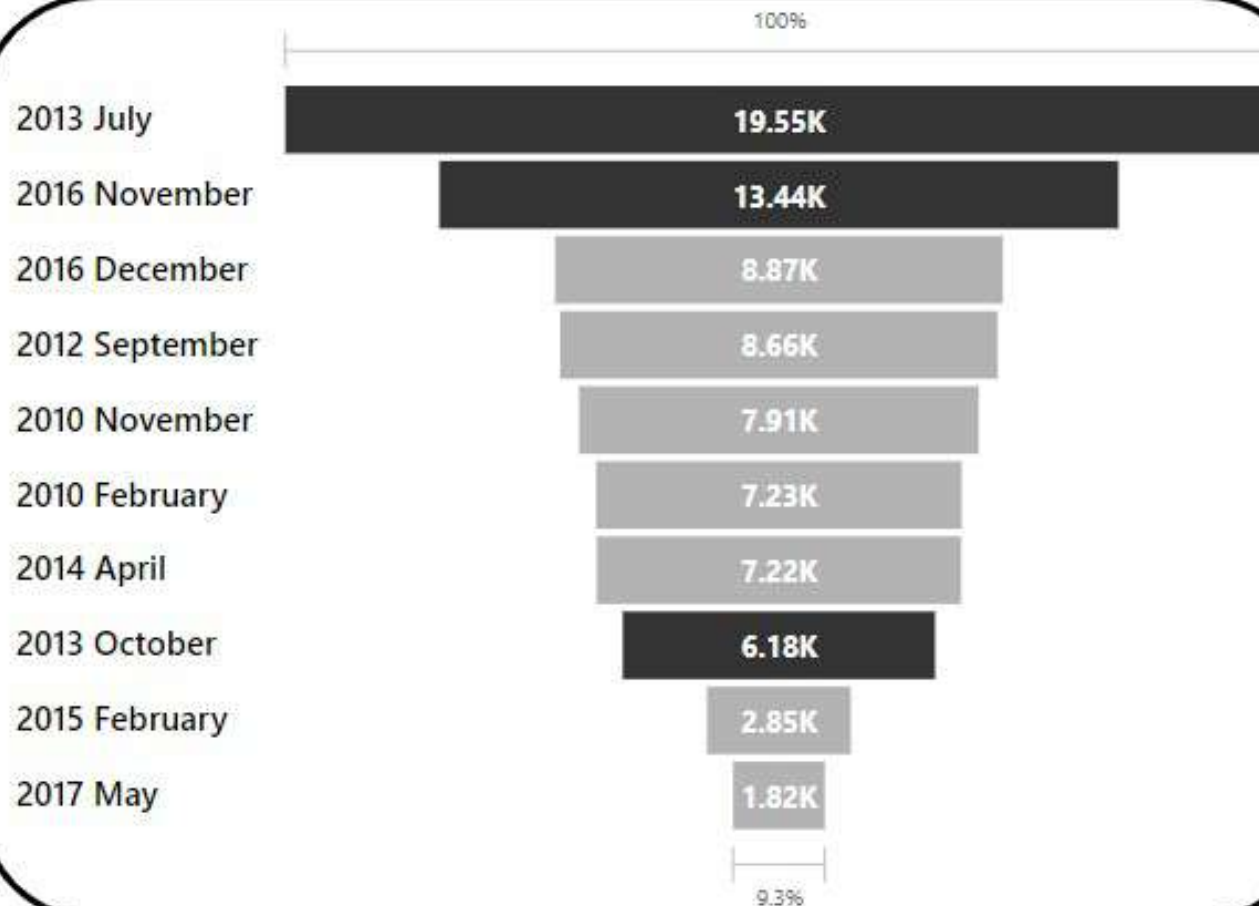
Middle East and
North Africa

Sub-Saharan
Africa

Country

All

Cosmetics



Total Profit by Region

