



CROP PRODUCTION ANALYSIS

141.18bn

Total Production

33

States

646

District

Yearly Production

Sum of Production



Crop_Year

Select all

Monsoon

Summer

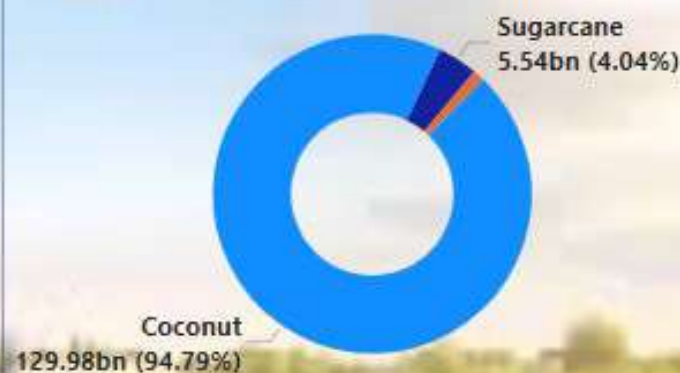
Whole
Year

Winter

Total Production by Season



Top 3 Crop Production



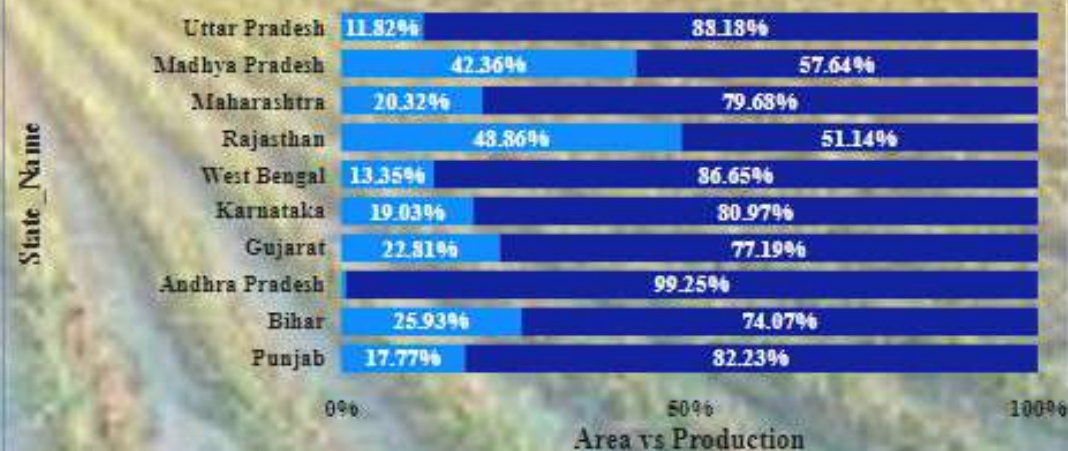
Top 3 States with Production

Andhra Pradesh
17,32,45,90,296.00
Sum of Production

Kerala
97,88,00,45,375.70
Sum of Production

Tamil Nadu
12,07,64,43,048.93
Sum of Production

Area Vs Production





CROP PRODUCTION ANALYSIS

4.09bn

Total Production

33

States

643

District

Yearly Production



Select all


Monsoon

Summer

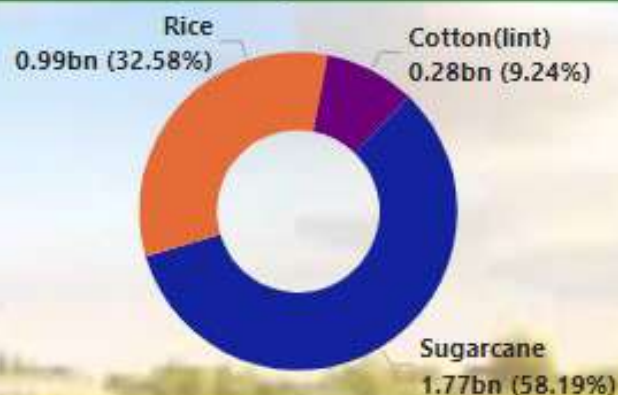
Whole
Year

Winter

Total Production by Season



Top 3 Crop Production



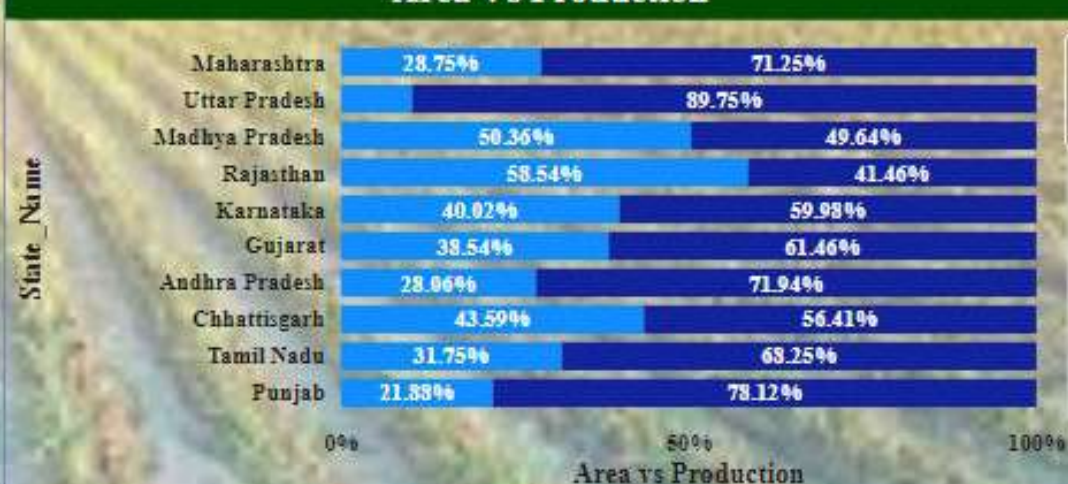
Top 3 States with Production

Maharashtra
53,64,83,501.70
Sum of Production

Punjab
21,70,36,762.00
Sum of Production

Uttar Pradesh
1,72,16,77,764.20
Sum of Production

Area Vs Production





CROP PRODUCTION ANALYSIS

SELECT STATE :

All



District_Name	Crop_Year	Total Production
COIMBATORE	2011	1,251.49M
COIMBATORE	2013	1,212.57M
MALAPPURAM	2012	1,125.34M
MALAPPURAM	2009	1,063.32M
KOZHIKODE	1999	1,059.16M
KOZHIKODE	2014	1,001.09M
KOZHIKODE	1998	999.14M
MALAPPURAM	2008	952.39M
KOZHIKODE	2013	948.12M
MALAPPURAM	2011	947.07M
KOZHIKODE	2008	941.08M
MALAPPURAM	2013	935.29M
MALAPPURAM	2014	933.30M
MALAPPURAM	2010	916.35M
KOZHIKODE	2000	903.14M
MALAPPURAM	2004	900.29M
KOZHIKODE	2003	898.17M
KOZHIKODE	2001	895.14M
KOZHIKODE	2002	888.17M
KOZHIKODE	2012	882.12M
KOZHIKODE	2009	868.08M
MALAPPURAM	2005	863.29M
MALAPPURAM	2006	859.32M

State_Name	All state %
Kerala	69.33%
Andhra Pradesh	12.27%
Tamil Nadu	8.55%
Uttar Pradesh	2.29%
Assam	1.50%
West Bengal	0.99%
Maharashtra	0.90%
Karnataka	0.61%
Andaman and Nicobar Islands	0.51%
Punjab	0.42%



Crop	Monsoon	Summer	Whole Year	Winter	Total
Coconut	0.00%		96.69%		92.07%
Sugarcane	43.34%	0.00%	2.79%	0.65%	3.92%
Rice	24.27%	74.83%	0.01%	18.73%	1.14%
Wheat	0.00%	0.03%	0.01%	53.25%	0.94%
Potato	0.11%	0.34%	0.15%	8.90%	0.30%
Cotton(list)	6.88%	0.01%	0.01%	0.03%	0.21%
Maize	5.02%	8.16%	0.00%	1.93%	0.19%
Jute	4.43%	0.00%		0.00%	0.13%
Banana	0.09%	0.36%	0.10%	0.05%	0.10%
Soyabean	3.25%		0.01%	0.08%	0.10%

CROPYEAR

All

