

2019	2020	2021	2022	2023	2024
------	------	------	------	------	------

₹ 42.46bn

₹ 37bn

₹ 121.99bn

14.72%

Amount YTD

Amount PYTD

Total Received

Year Var %

Political Party

- Search

Select all

AAM AADMI PARTY

ALL INDIA TRINAMOOL CONGRESS

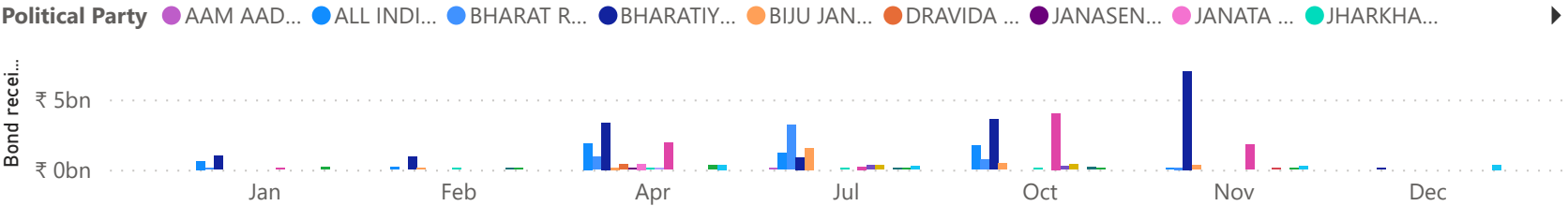
BHARAT RASHTRA SAMITHI

RHARATIYA JANATA PARTY

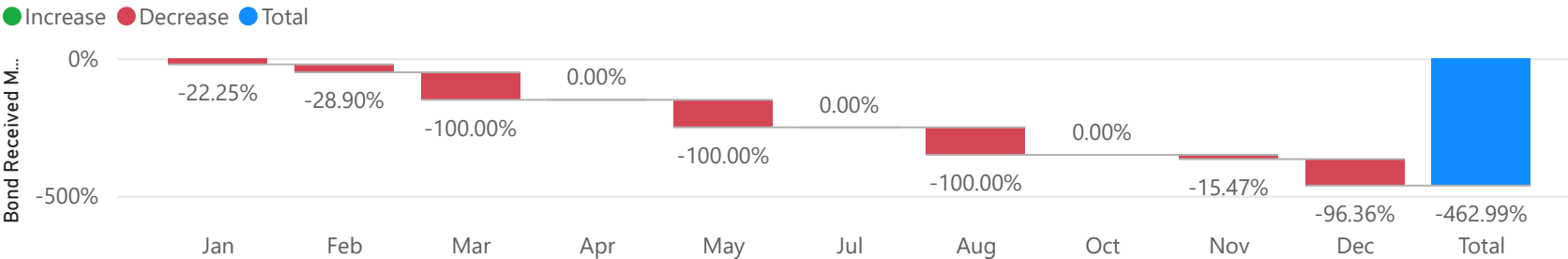
Name of Party

BHARATIYA JA...	ALL IN...	PRESI...	BHAR...	BIJU J...	DRA...
	Bond P...	Bond P...	Bond P...	Bond ...	Bond ...
TotalRu...	Bon...	TotalRu...	TotalRu...	TotalRu...	
YSR CONGRE...	JANAT...	SIKKI...	NATI...	ADYA...	BIHAR...
Bond Purchase...					
SHIVSENA	Bond P...	Bond P...	Bond P...	Bond P...	Bond P...
Bond Purchase ...	JHARKHAND...	SIKKIM DEM...	JAM...	GOA...	
TELUGU DESA...	Bond Purchas...	Bond Purchas...			
Bond Purchase ...	SHIROMANI ...	JANASENA P...			
AAM AADMI P...	Bond Purchas...	Bond Purchas...	Bond...	Bond...	
Bond Purchase ...	Bond Purchas...	Bond Purchas...			
RASHTRIYA JA...	ALL INDIA A...	MAHARASH...	Name of the...		
Bond Purchase ...	Bond Purchas...	Bond Purchas...	Bond Purchas...		

Bond Amount YTD KPIs



Growth compared with Previous Month



Net Bonds Amount Analysis by Quarter & Month

Political Party	MTD	YTD	PYTD	Var %	Total bond Received
⊕ BHARATIYA JANATA PARTY	₹ 13,000,000.00	₹ 16,763,261,000.00	₹ 17,635,499,000	⬇ -4.95%	₹ 58,585,111,000
⊕ PRESIDENT, ALL INDIA CONGRESS COMMITTEE		₹ 7,933,700,000.00	₹ 2,893,600,000	⬆ 174.18%	₹ 13,859,655,000
⊕ ALL INDIA TRINAMOOL CONGRESS		₹ 5,624,738,000.00	₹ 4,688,000,000	⬆ 19.98%	₹ 14,790,814,000
⊕ BHARAT RASHTRA SAMITHI		₹ 4,955,700,000.00	₹ 5,289,870,000	⬇ -6.32%	₹ 12,147,099,000
⊕ BIJU JANATA DAL		₹ 2,525,000,000.00	₹ 1,950,000,000	⬆ 29.49%	₹ 7,755,000,000
⊕ YSR CONGRESS PARTY (YUVAJANA SRAMIKA RYTHU	₹ 340,000,000.00	₹ 1,185,000,000.00	₹ 520,000,000	⬆ 127.88%	₹ 3,340,000,000
Total	₹ 353,000,000.00	₹ 42,462,713,000.00	₹ 37,014,569,000	14.72%	₹ 121,990,393,000


2019	2020	2021	2022	2023	2024
------	------	------	------	------	------

₹ 42.46bn	₹ 37bn	₹ 121.99bn	14.72%
Amount YTD	Amount PYTD	Total Received	Year Var %

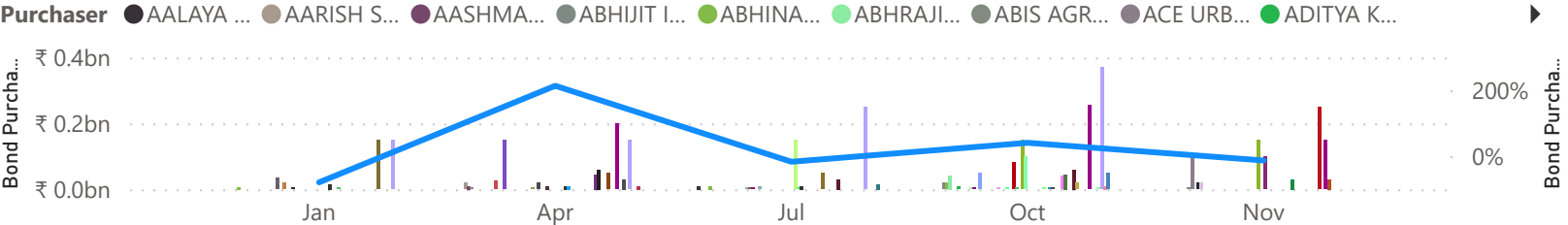
Bond Puchaser

- 🔍 Search
- ☐ Select all
- ☐ AALAYA CONSTRUCTIONS
- ☐ AARISH SOLAR POWER PRIVATE LIMITED
- ☐ AASHMAN ENERGY PRIVATE LIMITED
- ☐ ABHIJIT INTERNATIONAL

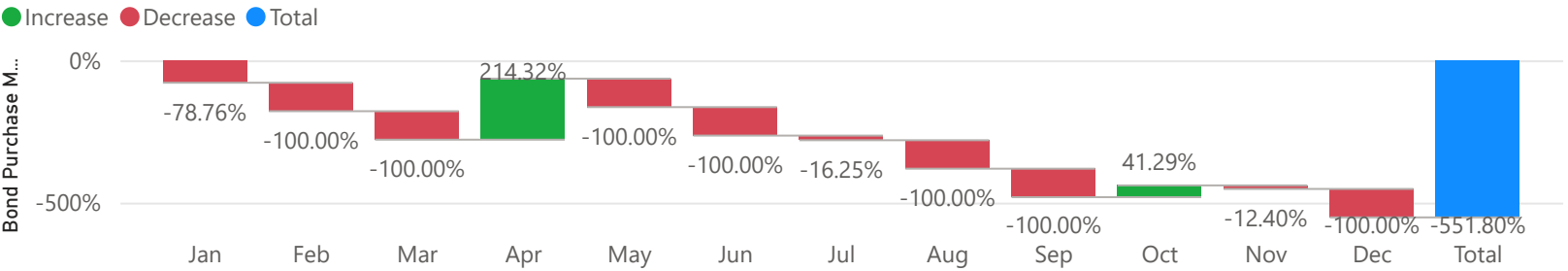
Name of Purchaser



Bond Amount YTD KPIs



Growth compared with Previous Month



Net Purchase bonds Analysis by Quarter & Month

Purchaser	Purchase YTD	Purchase PYTD	Purchased Var %	Total Purchased
MEGHA ENGINEERING AND INFRASTRUCTURES LI MITED	₹ 4,150,000,000.00	₹ 780,000,000	432.05%	₹ 8,210,000,000.00
FUTURE GAMING AND HOTEL SERVICES PR	₹ 2,560,000,000.00	₹ 4,050,000,000	-36.79%	₹ 11,450,000,000.00
WESTERN UP POWER TRANSMISSION COMPANY LI MITED	₹ 1,900,000,000.00		0.00%	₹ 1,900,000,000.00
HALDIA ENERGY LIMITED	₹ 1,150,000,000.00	₹ 850,000,000	35.29%	₹ 3,420,000,000.00
MKJ ENTERPRISES LIMITED	₹ 1,111,000,000.00	₹ 172,500,000	544.06%	₹ 1,283,500,000.00
UTKAL ALUMINA INTERNATIONAL LIMITED	₹ 1,000,000,000.00	₹ 350,000,000	185.71%	₹ 1,353,000,000.00
JINDAL STEEL AND POWER LIMITED	₹ 980,000,000.00	₹ 250,000,000	292.00%	₹ 1,230,000,000.00
Total	₹ 42,464,745,000.00	₹ 37,048,576,000	14.62%	₹ 115,837,129,000.00

Bond Purchaser

- Search
- Select all

AALAYA CONSTRUCTIONS

AARISH SOLAR POWER PRIVATE LI...

AASHMAN ENERGY PRIVATE LIMIT...

ABHIJIT INTERNATIONAL

ABHINANDANSTOCKBROKINGPVT...

ABHRAJIT MITRA

ABIS AGROTECH PVT LTD

ACE URBAN DEVELOPERS PVT LTD

ADITYA KUMAR GARG

AIC VMR PROJECTS PVT LTD

AJAY GUPTA

AJAY METALLOYS PVT LTD

AJAY SARAF

AJIT KUMAR JAIN

AKSENTT TECH SERVICES LIMITED...

AKSHAT GREENTECH PRIVATE LIMI...

ALA RAMANJANEYULU

ALEMBICPHARMACEUTICALSLINC...

AMAR KRISHNA SAJJA

AMARAVATI TEKSYSTEMS PRIVATE...

AMD ENGINEERING CONSULTANTS

AMRITA AGARWAL

ANAND AGRAWAL

ANAND SAKHARAM PIMPARKAR

ANIL KUMAR MALAWAT

ANIMALA WIND POWER PRIVATE ...

ANITA HEMANT SHAH

ANKUR SINGHAL S O SH ANIL SIN

ANTIQUE INDIA PRIVATE LIMITED

₹ 42.46bn

6365

Purchased Bonds Amount

Purchased Bonds Counts

2019

2020

2021

2022

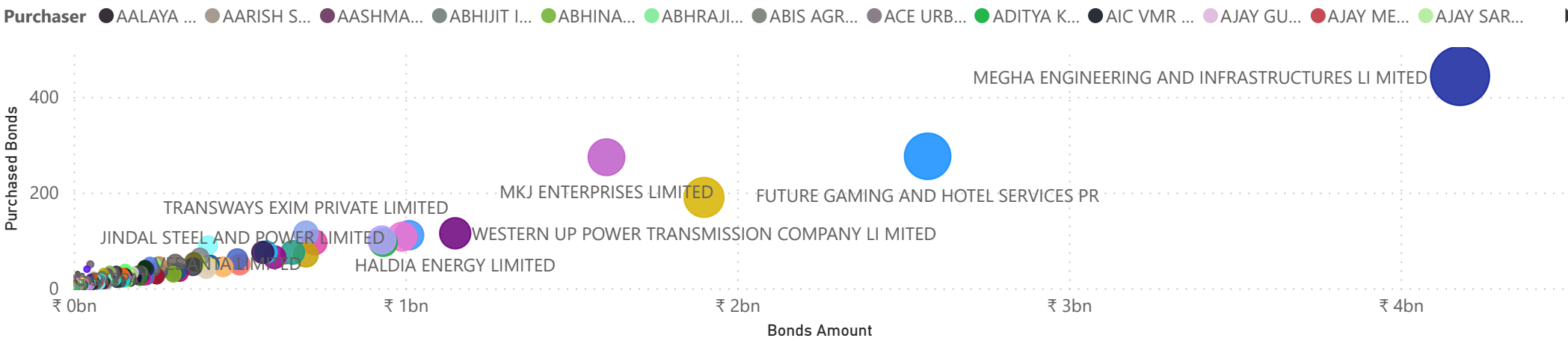
2023

2024

Purchased Bond Distribution in Political Parties

Name of the Purchaser	MonthName	To Political Party	Bond Amount	Bond Counts
MEGHA ENGINEERING AND INFRASTRUCTURES LI MITED	October	TELUGU DESAM PARTY	₹ 1,600,000,000.00	160
	April	TELUGU DESAM PARTY	₹ 1,400,000,000.00	140
	July	YSR CONGRESS PARTY (YUVAJANA SRAMIKA RYTHU CONGRESS PARTY)	₹ 750,000,000.00	75
	January	TELUGU DESAM PARTY	₹ 80,000,000.00	8
FUTURE GAMING AND HOTEL SERVICES PR	April	PRESIDENT, ALL INDIA CONGRESS COMMITTEE	₹ 1,500,050,000.00	155
	July	ALL INDIA TRINAMOOL CONGRESS	₹ 630,000,000.00	63
	January	ALL INDIA TRINAMOOL CONGRESS	₹ 200,000,000.00	20
	November	SIKKIM DEMOCRATIC FRONT	₹ 50,000,000.00	5
WESTERN UP POWER TRANSMISSION COMPANY LI MITED	November	PRESIDENT, ALL INDIA CONGRESS COMMITTEE	₹ 1,000,000,000.00	100
	October	PRESIDENT, ALL INDIA CONGRESS COMMITTEE	₹ 900,000,000.00	90
MKJ ENTERPRISES LIMITED	October	RASHTRIYA JANTA DAL	₹ 678,000,000.00	156
	April	PRESIDENT, ALL INDIA CONGRESS COMMITTEE	₹ 433,000,000.00	55
	November	PRESIDENT, ALL INDIA CONGRESS COMMITTEE	₹ 150,000,000.00	15
	July	AAM AADMI PARTY	₹ 70,000,000.00	7
HALDIA ENERGY LIMITED	January	BHARATIYA JANATA PARTY	₹ 450,000,000.00	45
	April	ALL INDIA TRINAMOOL CONGRESS	₹ 250,000,000.00	25

Purchaser Bonds Amount, Bonds by Companies



YTD	PYTD	Var %	Total Amount Received
₹ 42,462,713,000.00	₹ 37,014,569,000	14.72%	₹ 121,990,393,000.00

2019	2020	2021	2022	2023	2024
------	------	------	------	------	------

Net Sales Analysis by Quarter & Month

Political Party	YTD	PYTD	Var %	Total Amount Received
AAM AADMI PARTY	₹ 101,500,000.00	₹ 479,500,000	⬆️ -78.83%	₹ 654,500,000.00
ADYAKSHA SAMAJVADI PARTY		₹ 32,100,000	⬆️ -100.00%	₹ 140,500,000.00
ALL INDIA ANNA DRAVIDA MUNNETRA KAZHAGAM				₹ 60,500,000.00
ALL INDIA TRINAMOOOL CONGRESS	₹ 5,624,738,000.00	₹ 4,688,000,000	⬇️ 19.98%	₹ 14,790,814,000.00
BHARAT RASHTRA SAMITHI	₹ 4,955,700,000.00	₹ 5,289,870,000	⬆️ -6.32%	₹ 12,147,099,000.00
BHARATIYA JANATA PARTY	₹ 16,763,261,000.00	₹ 17,635,499,000	⬆️ -4.95%	₹ 58,585,111,000.00
BIHAR PRADESH JANTA DAL(UNITED)		₹ 100,000,000	⬆️ -100.00%	₹ 140,000,000.00
BIJU JANATA DAL	₹ 2,525,000,000.00	₹ 1,950,000,000	⬇️ 29.49%	₹ 7,755,000,000.00
DRAVIDA MUNNETRA KAZHAGAM (DMK)	₹ 400,000,000.00	₹ 2,850,000,000	⬆️ -85.96%	₹ 6,190,000,000.00
GOA FORWARD PARTY		₹ 3.500.000	⬆️ -100.00%	₹ 3.500.000.00
Total	₹ 42,462,713,000.00	₹ 37,014,569,000	14.72%	₹ 121,990,393,000.00

TotalRunning Bond Amount Received by CITY_NAME

