



Mountain Lion UEFI HDMI Audio

A simple HDMI Audio dsdt editing tool for OS X HDMI audio UEFI motherboards. Despite the perception, all Intel based systems (including UEFI), have a dsdt. OS X HDMI audio requires dsdt edit to enable HDMI audio. Based on the MaciASL built by SJ_UnderWater, the Apply button automatically makes the HDMI audio dsdt edits.

Benefits

1. Automated dsdt editing for HDMI audio
2. Installs HD4K/HD3K HD Graphics HDMI audio dsdt edits
3. Installs AMD/Nvidia discrete graphics HDMI audio dsdt edits
4. Enables native CPU and GPU power management (with proper sysdef and ssdt)
5. Enables HD4K/HD3K HD Graphics with GraphicsEnabler=No
 - 5a. Nvidia 6xx, 7xx
 - 5b. AMD HD7xxx
6. Supports HDMI audio on all Nvidia 6xx Kepler video connectors (HDMI, DP, DVI)
7. Minimum edits, no Method (DTGP., faster boot

Before You Start:

1. OS X does not provide HDMI audio controls (No volume, no mute, no balance, etc.)
2. The connected HDMI device (TV, receiver, etc.) provides any and all audio controls
3. Delete any audio enablers (S/L/E/HDAEnabler1.kext)
4. Remove any property-type injection (Extra/org.chameleon.Boot.plist)

Requirements

1. AMI UEFI/Intel based motherboard
 - 1a. Not supported - X79
2. OS X
 - 2a. Mountain Lion - 10.8.3 and newer
3. dsdt - no compile errors
 - 3a. If no dsdt, extract dsdt, see **I. Preparation**
 - 3b. See PJALM's DSDT Patches

4. Motherboard onboard audio codec
 - 4a. Realtek supported audio codecs (8xy): 885, 887, 888, 889, 892, 898
 - 4b. Unsupported audio codecs: ML HDMI audio works with any unsupported audio codec/no onboard audio
5. AppleHDA.kext (one of the following)
 - 5a. ML: MultiBeast 5.2.1 or newer/Audio/Realtek ALC8xx/With DSDT/ALC...
 - 5b. ML: Native AppleHDA.kext (unsupported audio codecs)

Not Supported

1. AMD HD7xxx HDMI audio, 0210 01aa_v100300 HDMI codec not supported
2. GTS 450, GTX 550 ti and GTX 560 ti (work arounds available)

More Information

Special HDMI Audio Considerations

Detailed Instructions

See

Tools

1. MaciASL [MaciASL | Free Development software downloads at SourceForge.net](https://sourceforge.net/projects/maciasl/)
2. IORegistryExplorer see [\[Guide\] How to Make a Copy of IOReg](#)
3. CarbonCopyCloner or SuperDuper
4. Download/ZIP: https://github.com/toleda/audio_hdmi_uefi

Mountain Lion Audio IDs (10.8.2 AppleHDA.kext_v2.3.1 or newer)

1. Audio ID 1/A1: supports AMD/Nvidia HDMI and 3, 5 and 6 port ALC8xx onboard audio (HD3000/HD4000 HDMI audio not available)
2. Audio ID 3/A3: supports HD3000/HD4000 with or without AMD/Nvidia HDMI and 3, 5 and 6 port ALC8xx onboard audio (Black port - not available)

Patches - github.com/toleda/audio_hdmi_uefi/tree/master/Patches

- ib1. UEFI-Clean Compile - fix native dsdt compiler errors for successful dsdt edits
- uefi1. Desktop-AMD/Nvidia-A1 - AMD/Nvidia HDMI audio dsdt edits
- uefi2. Desktop-HD4K/HD3K/AMD/Nvidia-A3 - HD4000 HDMI audio dsdt edits
- uefi3. Laptop-A3-FB_01 - Laptop HD4K/HD3K HDMI audio dsdt edits
- uefi4. Laptop-A3-FB_03 - Laptop HD4K/HD3K HDMI audio dsdt edits
- uefi5. NUC-HD4K-A1 - NUC HDMI audio edits (2xHDMI and TB)
- ib4. HD4K-on-6_Series_MEI - HD4K MEI dsdt edit (apply once, only with uefi1 - uefi4)
- 3b5. HD3K-on-7_Series_MEI - HD3K MEI dsdt edit (apply once, only with uefi1 - uefi4)

Attachments

N/A HDMI audio dsdt edits are available in MaciASL/Patch

Patch File Edits

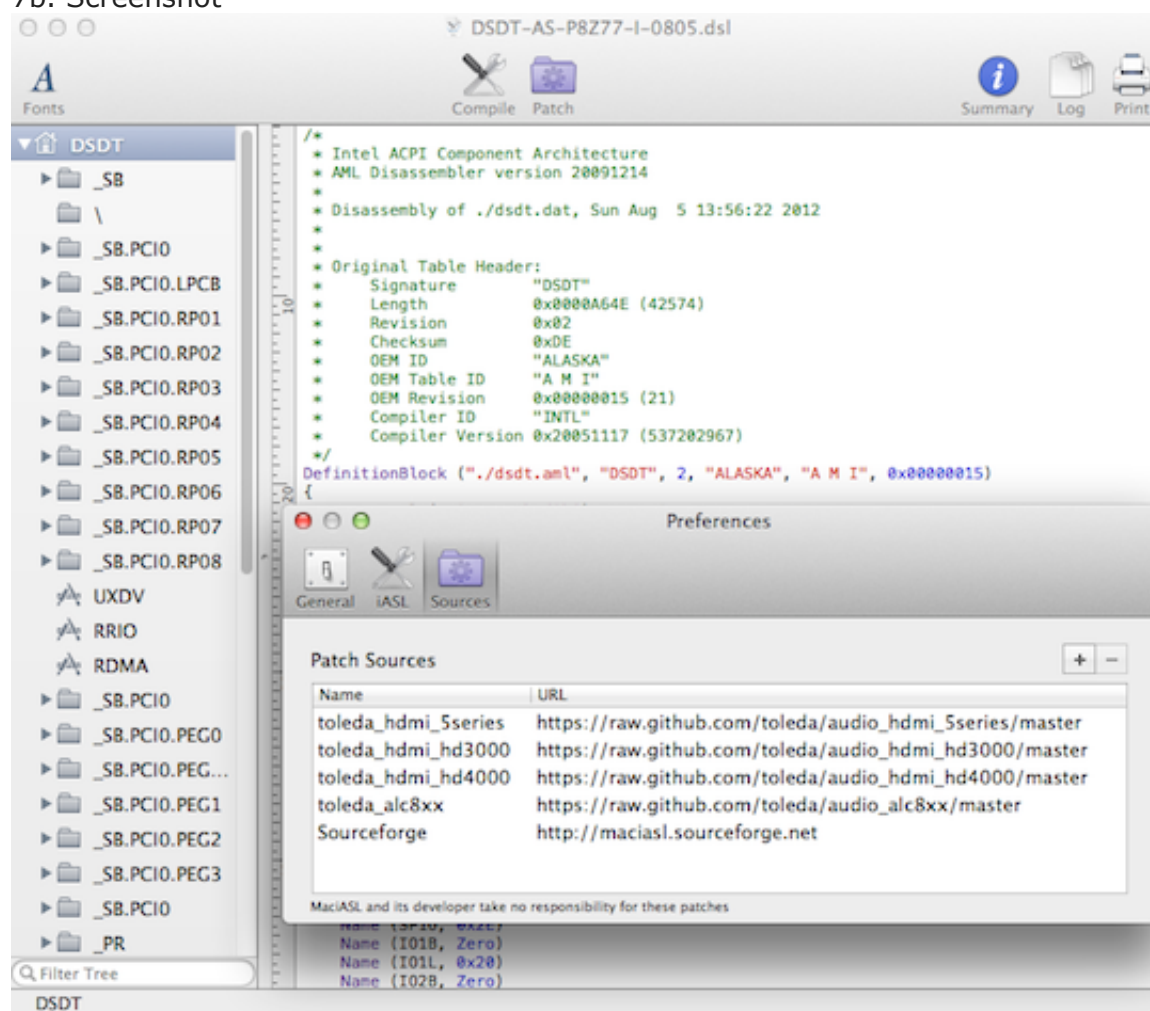
1. If the Patch file requires edits,
2. Edit the Patch file in MaciASL/Patch window or
 - 2a. Download the Patch from:
github.com/toleda/audio_hdmi_uefi/tree/master/Patches
 - 2b. Select Folder/Select Patch/Raw/Copy/Save to Desktop
 - 2c. edit with TextEdit and save to desktop.

Start of Procedure

ML: UEFI HDMI audio edits

I. Preparation

1. Make bootable backup of system (CarbonCopyCloner or SuperDuper)
2. Make a copy of IOReg, see **Tools**/2.
3. Verify no audio enablers (S/L/E/HDAEnabler1.kext, HDAEnabler8xx.kext, etc.)
4. MultiBeast 5.3.1 or newer - Select/Drivers & Bootloaders/Drivers/Audio/Realtek ALC8xx/With DSDT/ALC8--, if Realtek ALC8xx audio,
5. Download MaciASL and install/Applications, see **Tools**/1.
6. Applications/MaciASL
7. MaciASL/Preferences/Sources/+/https://raw.githubusercontent.com/toleda/audio_hdmi_eufi/master
- 7a. URL: https://raw.githubusercontent.com/toleda/audio_hdmi_hd4000/master
- 7b. Screenshot

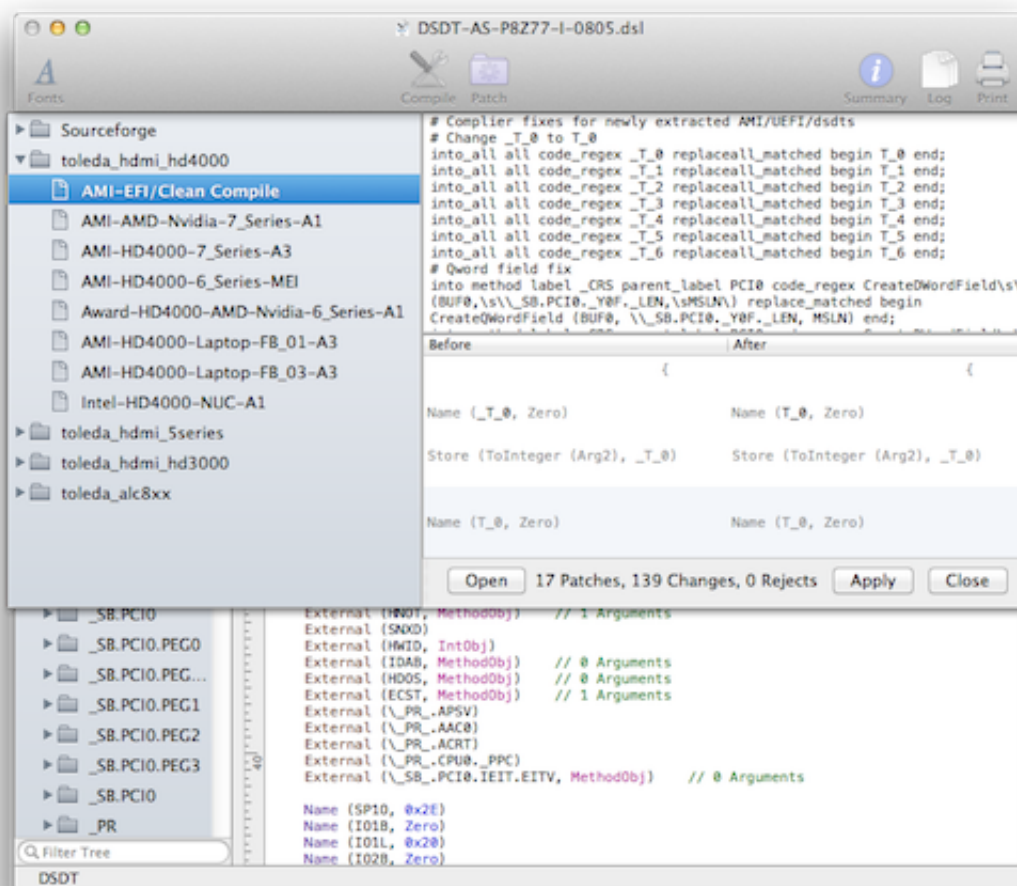


8. With dsdt,
- 8a. Copy Extra/dsdt.aml to Desktop
- 8b. MaciASL/File/Open/Desktop/dsdt.aml
- 8c. jump to **II. Native Compile**
9. If no dsdt,

- 9a. MaciASL/File/New from ACPI/DSDT
- 9b. MaciASL/File/Save As../Desktop/dsdt-motherboard-native.dsl

II. Native Compile

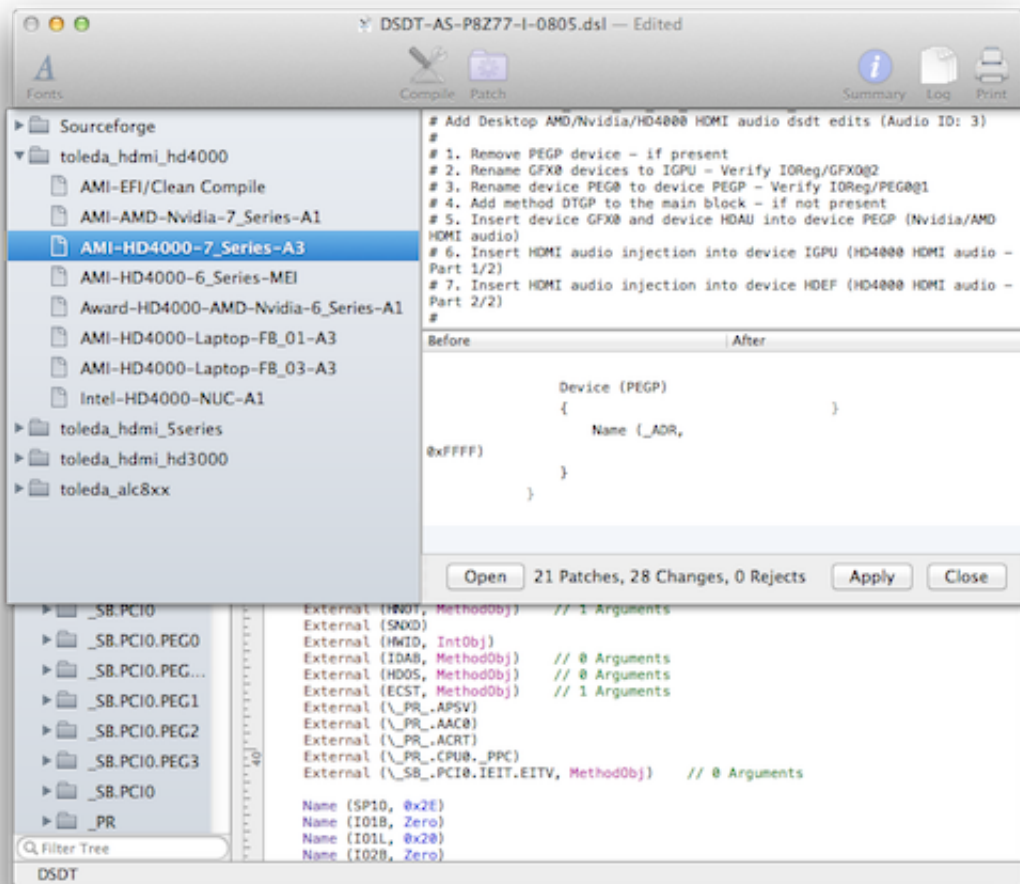
10. Verify AMI dsdt (1st line)
- 10a. DefinitionBlock ("./dsdt.aml", "DSDT", 2, "ALASKA", "A M I", 0x000000..)
- 10b. See Screenshot at 7b.
- 10c. If dsdt is not AMI, this method will not work. Full Stop.
11. MaciASL/Patch/Select AMI/Clean Compile
- 11a. Screenshot



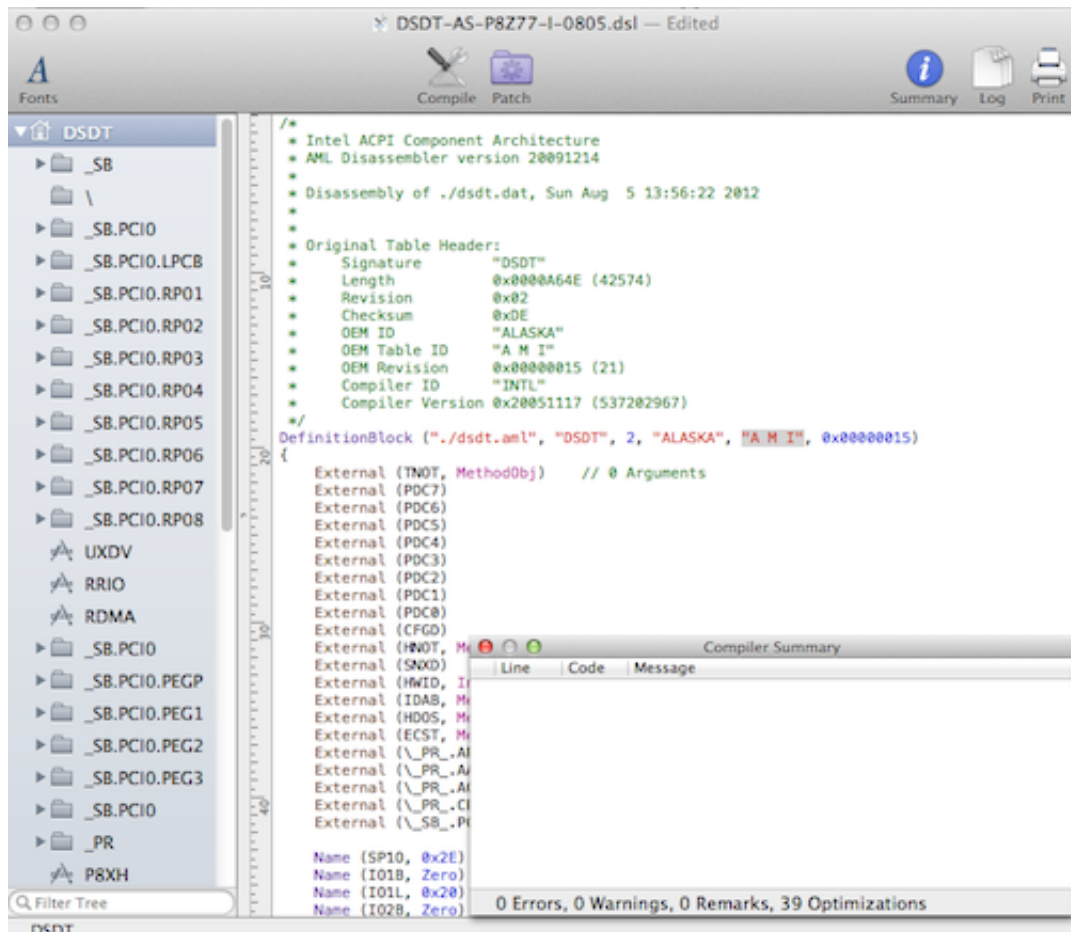
12. MaciASL/Patch/Apply
13. MaciASL/Patch/Close
14. MaciASL/Compile
- 14a. See Screenshot at 19a
15. If no errors, jump to **III. Apply Patch file - MaciASL**
- 15a. Errors, see Troubleshooting/Problem Reporting/4.

III. Apply Patch file - MaciASL

16. Patch/toleda_hdmi_hd4000/Select appropriate Patch file/make any edits
- 16a. Screenshot



17. MaciASL/Patch/Apply
18. MaciASL/Patch/Close
19. MaciASL/Compile
- 19a. Screenshot



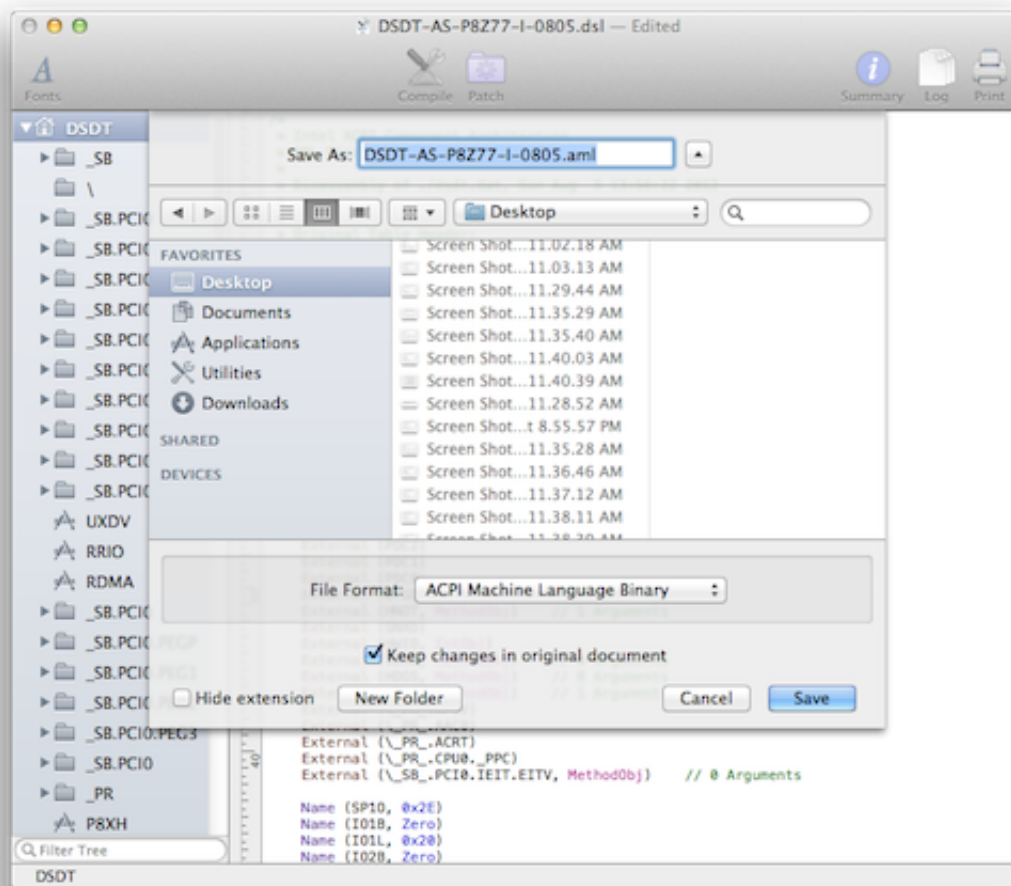
20. If no errors, jump to **IV. Save dsdt.aml - MaciASL**

20a. Errors, see Troubleshooting/Problem Reporting/4.

IV. Save dsdt.aml - MaciASL

21. MaciASL/File/Save As... /ACPI Machine Language Binary/Desktop/dsdt.aml (add extension)

21a. Screenshot



V. Install dsdt.aml - MaciASL

22. MaciASL/File/Save As... /ACPI Machine Language Binary/Extra/dsdt.aml (add extension)

VI. Restart

23. Repair permissions and cache (Ex., Disk Utility, Kext Beast, Kext Utility, Kext Wizard, etc.)

24. Restart

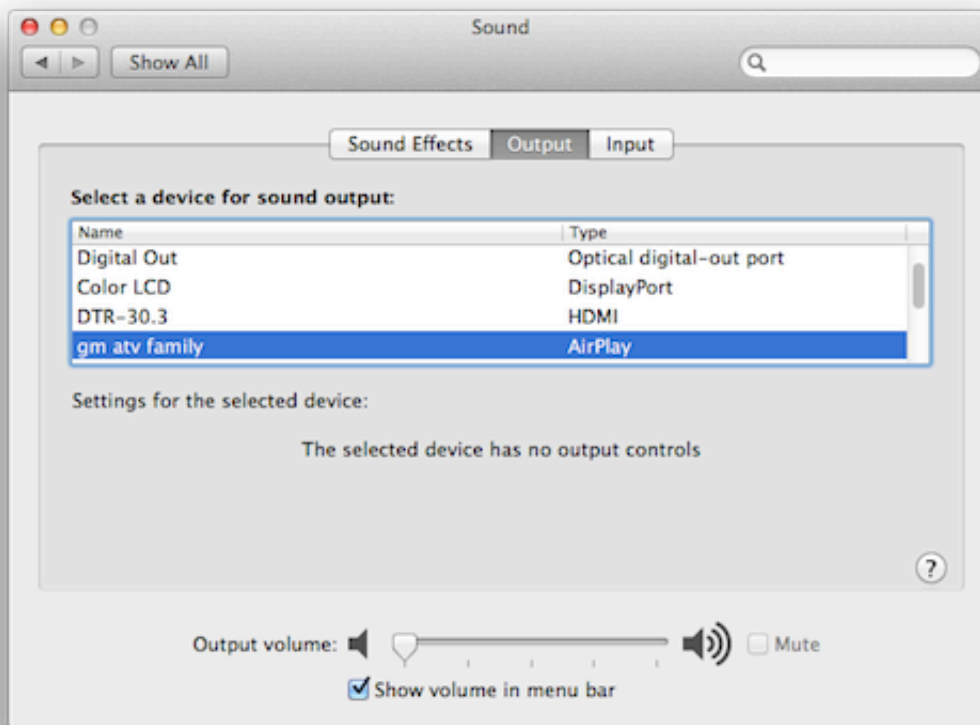
VII. Notes

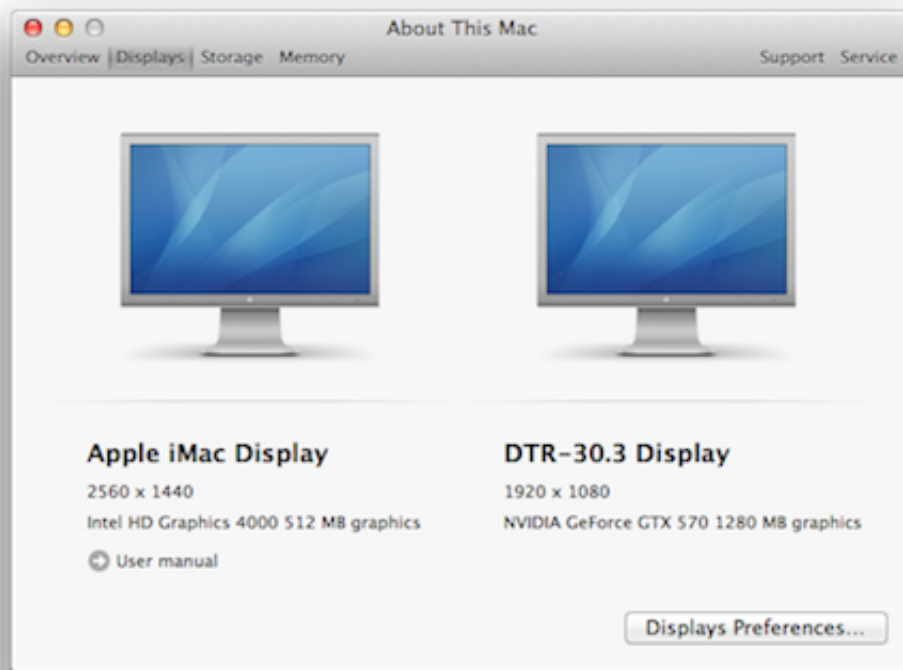
1. HD4K/HD3K HD Graphics may require framebuffer edits for working HDMI audio
2. AMD HD 5xxx and 6xxx graphics may require framebuffer edits for working HDMI audio

VII. Verify HDMI Audio

P8Z77 I Deluxe/i7-3770K/HD4000 DP audio/NVidia HDMI audio/AirPlay Mirroring

25. System Preferences/Sound/Outputs/Select HDMI





Troubleshooting

1. Verify HDMI device connected
 - 1a. System Information/Graphics/Display/HDMI device name/Television/Yes
2. Verify Extra/dsdt.aml is
 - 2a. .aml file
 - 2b. edited
3. Run IOREg/Verify Devices (PEGP, GFX0, HDAU, HDEF and IGPU)
 - 3a. Device (IGPU) may not be present if HD4000 Graphics is not enabled
 - 3b. Device (GFX0) and Device (HDAU) may not be present if no discrete graphics
4. Problem Reporting/Post to [\[Easy Guide\] ML: HDMI Audio/HD4000/7 Series MB](#)
 - 4a. Motherboard/BIOS version/processor/graphics/OS and version
 - 4b. dsdt
 - 4c. copy of IOREg

References

[\[Easy Guide\] ML: HDMI Audio/HD4000/7 Series MB](#)
[Mountain Lion HDMI Audio - AMI DSDT](#)
[toleda/audio_hdmi_hd4000 · GitHub](#)

Credits:

PikeRAAlpha:USB 3.0 DSDT mods
PJALM: PJALM's DSDT Patches
RehabMan:ASUS DSDT Patch Repository for MaciASL - Page 3
SJ_UnderWater: [Native DSDT/AML IDE & Compiler: MaciASL Open Beta](#)
VCH888: [ALC889A, Gigabyte \(Intel\): now having a working front mic - Page 38 - Sound - InsanelyMac Forum](#)

[Guide] ML-uefi-hdmi_audio_dsdt_edits_v2.0