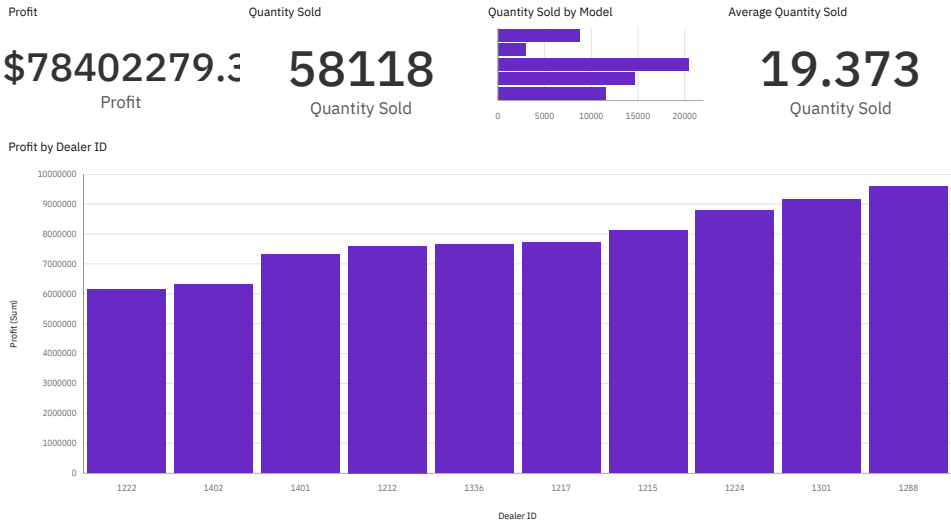


Sales

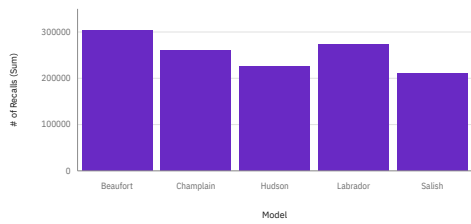


Profit by Dealer ID

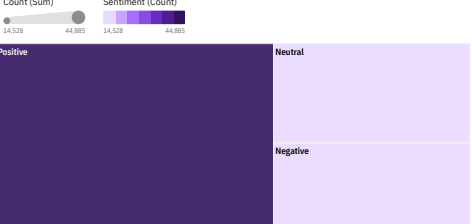
Dealer ID	Profit (\$m)
1222	6,200,000
1402	6,400,000
1401	7,300,000
1212	7,600,000
1336	7,700,000
1217	7,800,000
1215	8,100,000
1224	8,800,000
1301	9,200,000
1288	9,600,000

Service

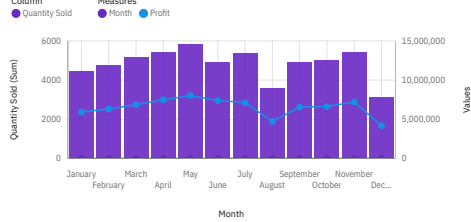
of Recalls by Model



Comparison of Sentiments



Month and Profit and Quantity Sold by Month



Affected System for # of Recalls regions

