

Credit Card Transaction Report

Revenue

55.32M

Total Amount

45M

Interest

7.84M

Card_Category Sum of Revenue Sum of Total_Trans_Amt Sum of Interest_Earned

Blue	4,61,39,397.74	36957875	64,95,887.74
Silver	55,86,332.28	4586746	8,12,081.28
Gold	24,54,072.16	2024078	3,73,784.16
Platinum	11,35,608.05	953314	1,61,629.05
Total	5,53,15,410.23	44522013	78,43,382.23

Q4

Q3

Q2

Q1

Silver

Blue

Gold

Platin...

Week_Start_Date

All

Mid

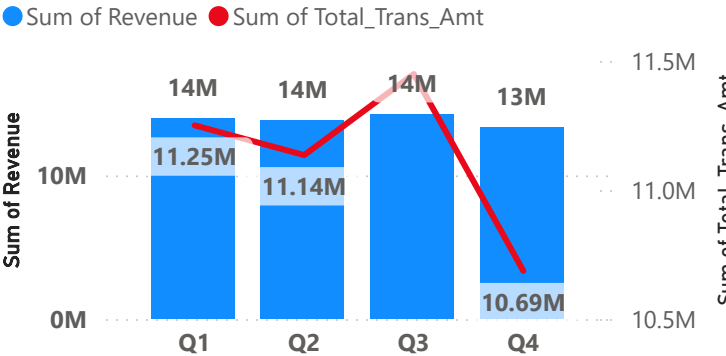
Low

High

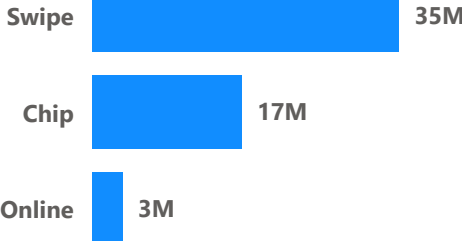
F

M

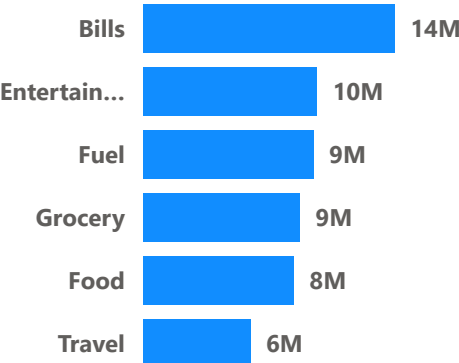
QTR Revenue And Total Transaction



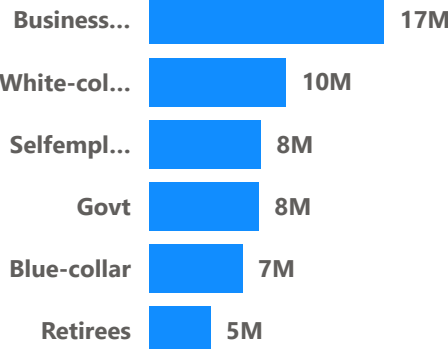
Revenue by Use Chip



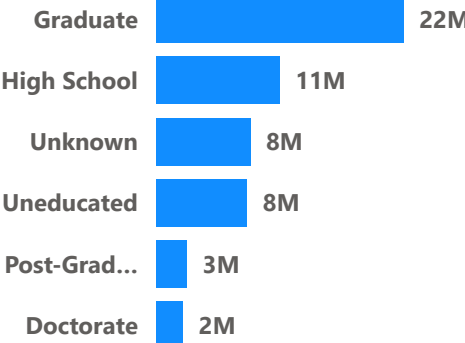
Revenue by Expenditure Type



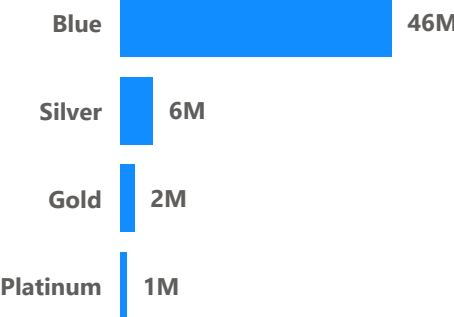
Revenue by Customer Job



Revenue by Education Level



Revenue by Card Category



Credit Card Customer Report

Revenue

55.32M

Income

576M

Customer
Satisfaction

3.19

Q4

Q3

Q2

Q1

Week_Start_Date

All

Silver

Blue

Gold

Platin...

Mid

Low

High

M

30.22M

F

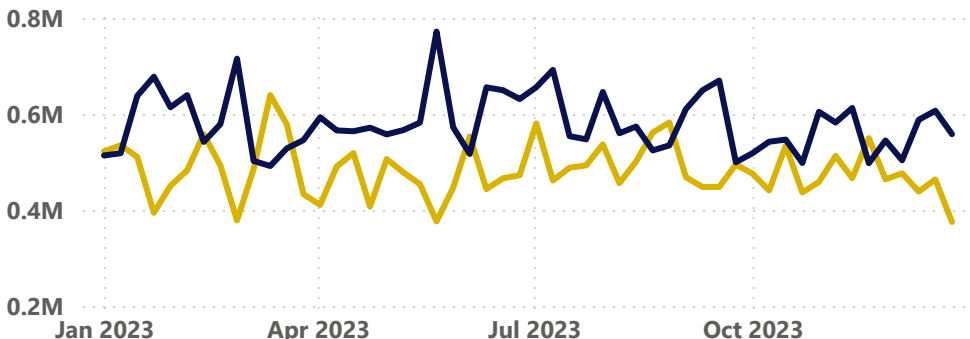
25.09M

Swipe

Online

Chip

Sum of Revenue by Year, Month, Day and Gender



Customer_Job	Sum of Income	Sum of Revenue	Sum of Interest_Earned
Blue-collar	72262158	69,04,278.57	9,52,800.57
Businessman	186959919	1,73,87,832.31	25,39,390.31
Govt	88773989	81,11,701.37	11,60,016.37
Retirees	48675030	45,35,184.24	6,30,359.24
Selfemployed	75313288	82,61,757.81	11,19,741.81
White-collar	103930055	1,01,14,655.93	14,41,073.93

High

7M

22M

Mid

8M

8M

Low

10M

0M

20M

20-30

30-40

40-50

50-60

60+

0M

20M

Business...

9M

8M

White-coll...

3M

7M

Selfemplo...

5M

3M

Govt

3M

5M

Blue-collar

3M

4M

Retirees

3M

0M

10M

20M

Graduate

10M

12M

High School

5M

6M

Unknown

4M

4M

Uneducated

4M

4M

Post-Grad...

3M

Doctorate

3M

0M

20M