

Stock Performance Dashboard

1057M

Max of Volume

100.00

Max of RSI

2.02K

Max of Close

1.96K

Max of MA_50

Date

11-03-2002



03-10-2024



Ticker

☐ AXISBANK.NS

☐ FEDERALBNK.NS

☐ HDFCBANK.NS

☐ ICICIBANK.NS

☐ INDUSINDBK.NS

☐ YESBANK.NS

Ask a question about your data



Try one of these to get started

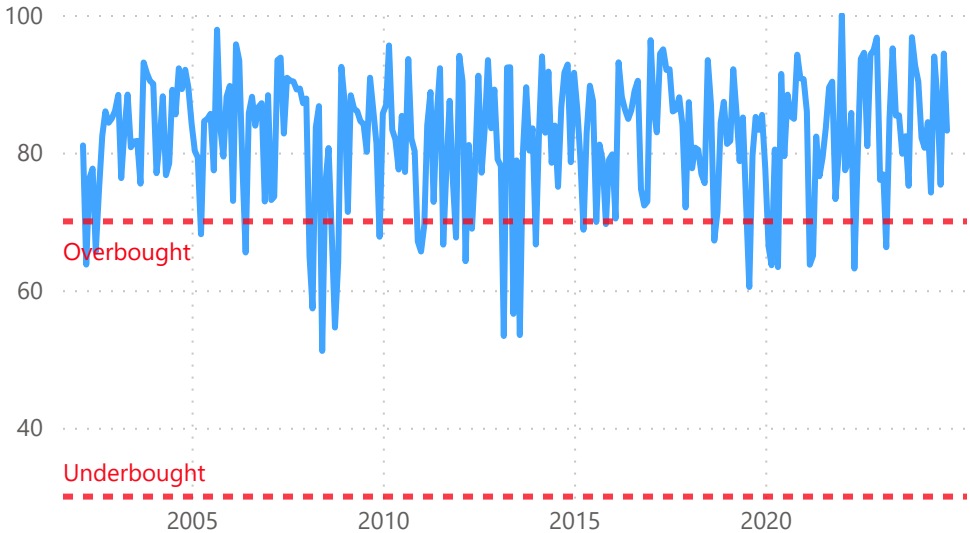
top tickers by last RSI

top tickers by crossover

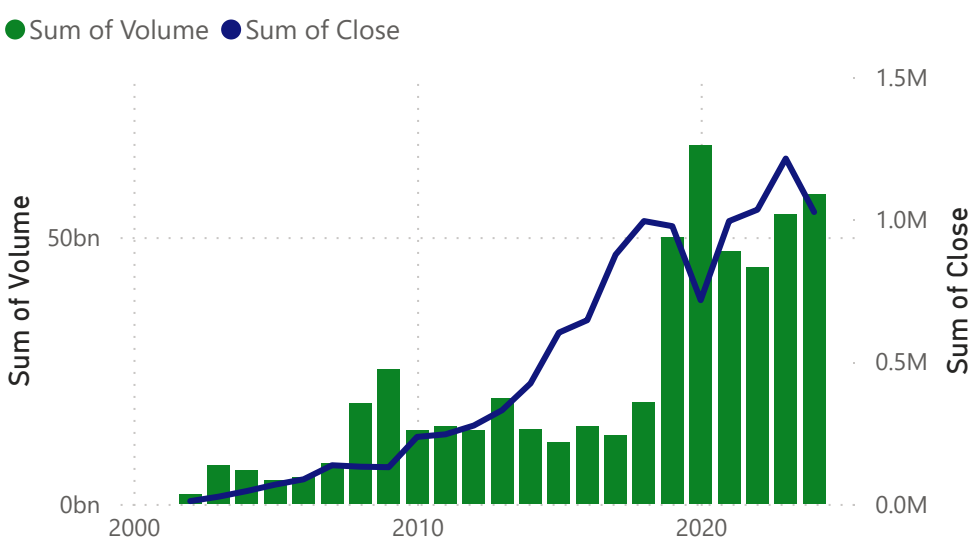
what is the last RSI by ticker

what is the crossover by ticker

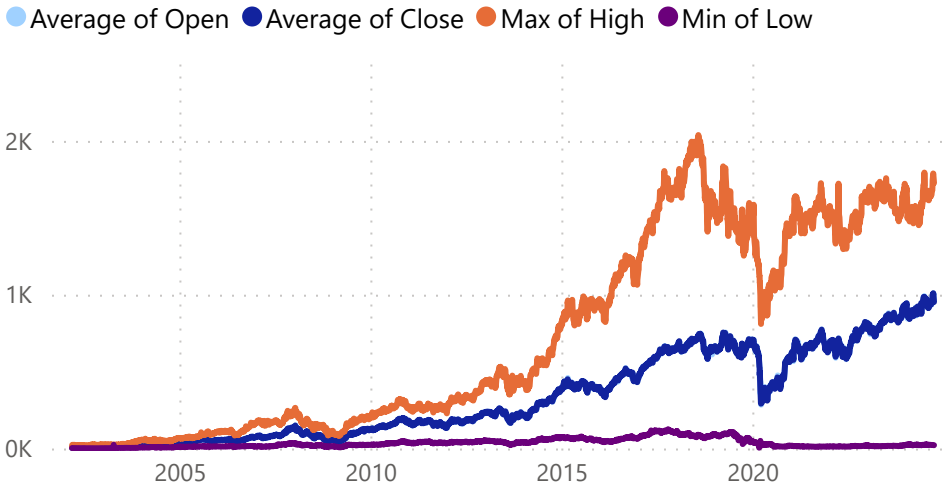
Max of RSI by Year



Sum of Volume and Sum of Close by Year



Average Open, Average Close, Max High, and Min Low Prices Over Time



Close Price and 50-Day Moving Average

