

Sales CRM Dashboard

Number of Opportunities

8.8K

Win Rate

48.16%

Sales Velocity

208.49K

Average Sales Cycle (Days)

47.99

Total Revenue

\$10.01M

Account

▼

All

▼

Regional Office

▼

All

▼

Product

▼

All

▼

Sector

▼

All

▼

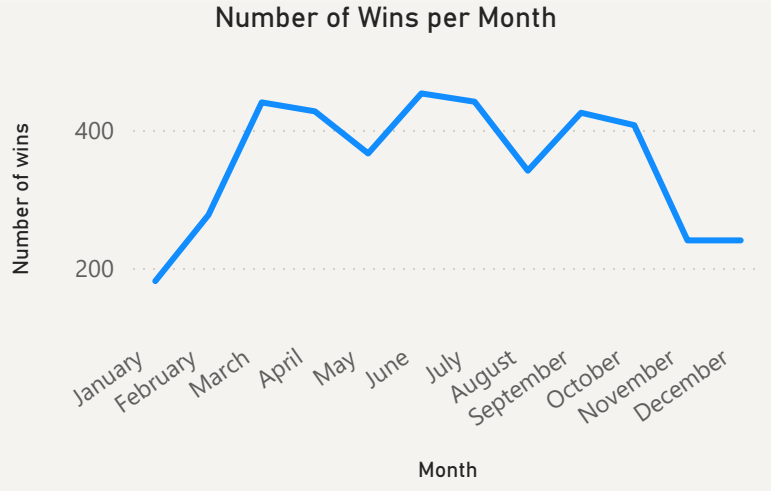
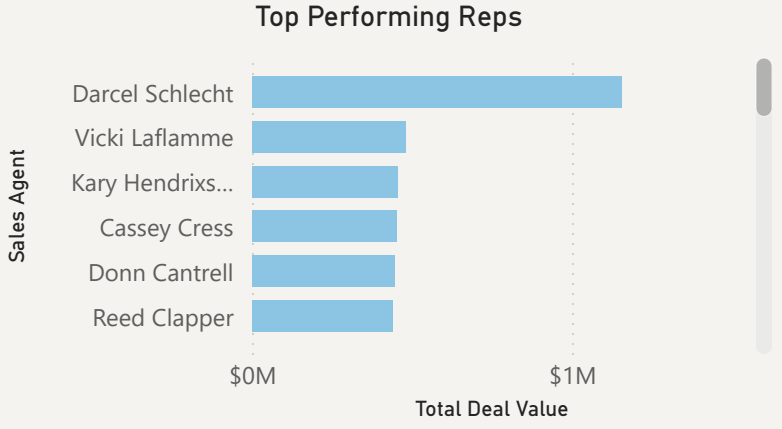
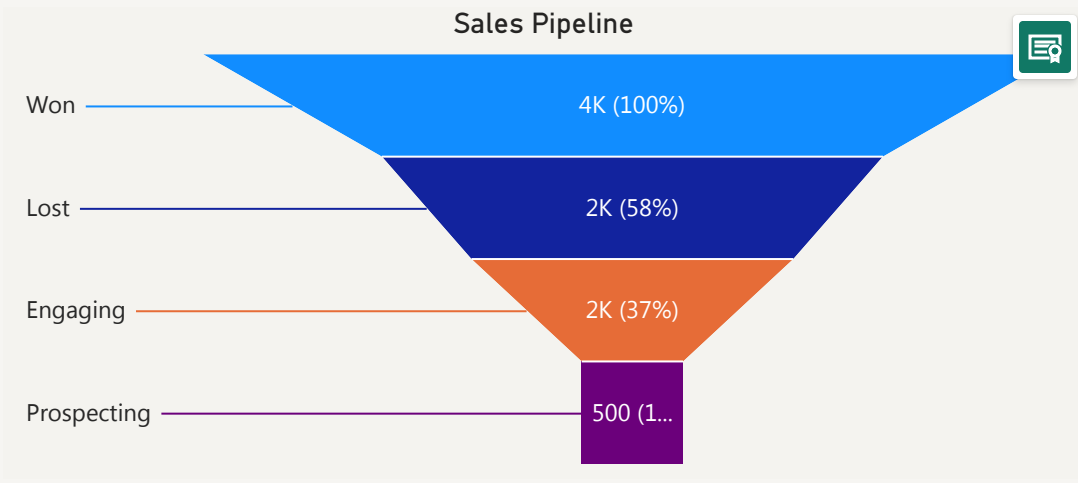
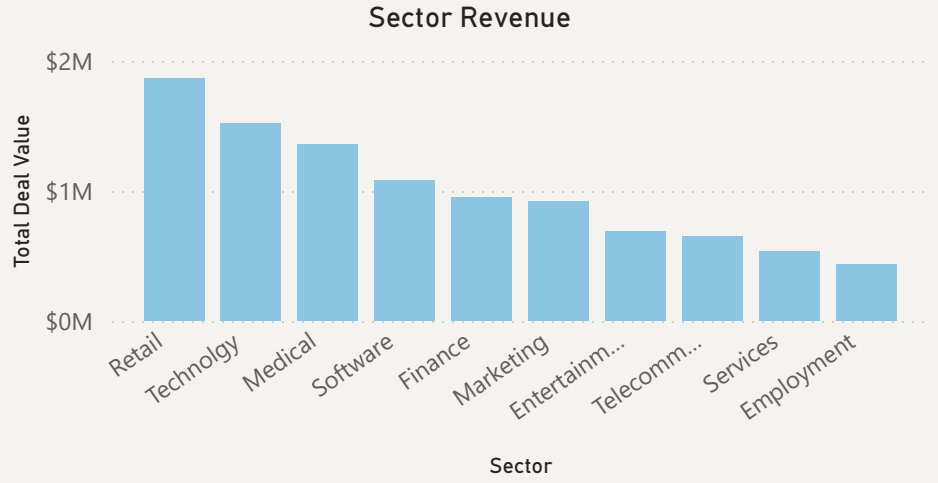
Sales Agent

Search

🔍

✎

Clear all slicers



Product Breakdown

Product	Total Revenue	Median Revenue
GTXPro	\$3,510,578	\$4,433
GTX Plus Pro	\$2,629,651	\$5,031
MG Advanced	\$2,216,387	\$3,053.5
GTX Plus Basic	\$705,275	\$987
GTX Basic	\$499,263	\$504
GTK 500	\$400,612	\$24,899
MG Special	\$43,768	\$51
Total	\$10,005,534	\$472