


Nukewar

NUKEWAR RULES

©1983 Microcomputer Games, Inc., division of

The Avalon Hill Game Co., Baltimore, Md. Printed in USA



FOR:

Atari 400/800/1200®, 16K Memory

Commodore 64®, 64K Memory

Commodore VIC-20®, with 16K Memory Expansion Cartridge

TRS-80® Models I & III, Level II Basic, 16K Memory

® Trademarks of Warner Communications, Commodore and Tandy Corp.

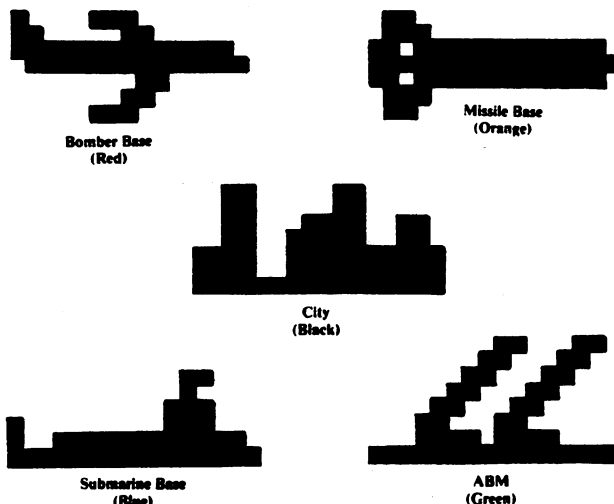
INTRODUCTION

NUKEWAR is a semi-serious simulation of the choices facing the leaders of democratic nations as they attempt to provide strategic defenses for their countries in the nuclear age. The key assumption in this simulation is that strategic nuclear war will occur as the arms race causes continued stockpiling of nuclear weapons. This makes for a lively game, but let us hope that we can prevent nuclear war from happening in real life!

GAME DISPLAY

The basic game display is a symbolic map of 8×8 grid points representing the player's country, and a similar map of the computer's country. The map of the computer's country is initially all unknown, to be filled in bit by bit during the Cold War phase of the game by spies in the enemy country. The computer has a similar display (with similar restrictions) in its memory.

On the display, 'C' is a city, 'M' is a missile base, 'B' is a fighter-bomber base, 'S' is a missile submarine base, 'A' is an ABM (anti-ballistic missile) base, and '•' is suburban-rural land or an unknown area. On the Commodore 64 version the letters have been replaced by a graphics character.



Grid points are referenced as a pair of numbers: row, column. For instance, 1,1 is the upper left corner and 1,8 is the upper right corner. (Note that the grid points are referenced somewhat differently in the Commodore and Atari versions. The columns are lettered A-H instead of numbered and the COLUMN is typed first, rather than the row as in the TRS-80 version. Also, there is no comma between column and row. Thus, A1 is the upper left corner and H8 is the lower right corner.)

BEGINNING THE GAME

When the program begins, the computer will ask for the names of the two countries.

Once the computer has the names of the countries, it will generate the city locations (8 cities) and two bases (one missile base and one fighter-bomber base) for each country. The game then enters the first Cold War turn, in a random year from 1956 to 1965.

COLD WAR TURNS

Each turn (Cold War or Hot War) begins with the display of the current maps. Remember that the enemy map does not contain complete information, but it does contain all that is known at the time.

The computer will ask for 'Cold War orders' after displaying the maps. Three orders are valid: S(py), W(ar), and normal. Only the first letter counts, and the answer is assumed to be 'normal' if not 'S' or 'W'.

Spying means that a lot of information will be gained about the enemy country, but at the cost of one new base. War attempts to call a first-strike on the enemy, but could be disobeyed (You have a democracy, after all!), resulting in a lost turn. Normal strategy allows two new bases and a mediocre espionage effort.

BUILDING NEW BASES

Based on the Cold War orders, the computer will ask questions relevant to the building of zero, one, or two new bases. The first question is what base type. The answer should be 'M', 'B', 'S', or 'A' depending on the desired base type. The other question is what is to be the

location of the new base. The row and column of the desired location should be entered, separated by a comma. (Note as before the different format for the Commodore versions.) The location must be empty, i.e. show on the display as '•'. Additional restrictions are (1) 'S' bases cannot be built before 1965 (2) 'S' bases must be built on the map edge, and (3) 'A' bases cannot be built before 1970.

NUCLEAR WAR (HOT WAR)

Nuclear war will begin eventually when it is started by the computer or by the player. The party that starts the war will be able to activate his bases more successfully on the first turn of Hot War, and will have the chance to carry out a first-strike before the enemy has a chance to get his strategic weapons off the ground or out to sea. If both sides declare war at the same time, then both will have the same advantage. Note that a S(py) order during Cold War will prevent first-strike surprise in case the computer declares war that turn. The computer is more likely to declare war each turn that the game progresses.

ACTIVATING BASES DURING HOT WAR

Bases which have not been activated will appear on the display map during Hot War. As bases are activated, they are replaced by '•' grid markers. Known enemy bases are also displayed, but they are not removed when they are activated.

In order to activate a base when the computer asks, simply input the base location in the same format used when building bases. The base type is not needed. The computer will then take the appropriate action depending on the type of base activated.

Bases will often activate themselves. When this happens, the computer will ask the necessary questions and the player should respond as he would if he had activated the base normally.

WHAT MISSILE BASES DO WHEN ACTIVATED

When a missile base is activated, the computer will display the number of missiles ready to launch and ask for a target for each one. The target location in the other country is input in the same format as the grid locations in the home country. Missiles can often drift off target, and so several may be needed to hit a specific location.

A new display map will be given when a missile base activates itself so that targets can be easily selected. Also, line feed is suppressed during the input of targets so that the maps do not roll off the top of the screen. However, the TRS-80 and Commodore versions require the ENTER or RETURN. In any case, the screen will NOT "scroll up" during the input of missile targets.

WHAT FIGHTER-BOMBER BASES DO WHEN ACTIVATED

When a fighter-bomber base is activated, the number of jets ready to take off will be displayed. The number of jets to arm as fighters should then be input; the rest will be armed as bombers.

Bombers will arrive over the enemy country in an unknown number of Hot War turns. Defending fighters will shoot them down and the bombers will shoot back. Generally, fighters are about 20% tougher than bombers in this type of combat. If any bombers are left after the defending fighters are eliminated, the bombers will attack any targets of opportunity they can find, whether

the targets are shown on the spy map or not. Thus, bombers are the most powerful strategic weapons if they can get through the enemy fighter defense.

WHAT MISSILE SUBMARINES DO WHEN ACTIVATED

An activated missile submarine goes to sea, where it is immune from attack. An unknown number of Hot War turns later, it will report itself as having reached its launch location. When that happens, the procedure is identical to self-activation of a missile base.

WHAT ABM BASES DO WHEN ACTIVATED

An activated ABM base adds its ABM's to the total of ABM's in 'active tracking mode.' Every incoming missile and every bomber that gets past the fighter screen will be allocated one ABM from the total in an attempt to bring it down before it gets to its target. This attempt is not always successful, especially against bombers. If a bomber is missed, there is time to fire another ABM, but there is no second chance against a missile.

WHAT HAPPENS WHEN A GRID LOCATION IS HIT

Grid locations that are hit by nuclear weapons are displayed as '*'. On the Commodore 64 version the '*' is replaced by a graphics character. If an unactivated base is present, it is destroyed.

A nuclear accident sometimes occurs (rarely) during Cold War at a base. The result is a nuclear hit at the base grid zone and a second hit at a grid zone within one unit in a random direction (possibly the same one).

ENDING HOT WAR

Hot War ends either as the result of negotiation or after all offensive weapons have been expended.

Negotiations occur when the Premier of the enemy country (the computer) calls on the Hot Line (the terminal) and the player agrees to negotiate. After sizing up the player's remaining threat (bombers on the way and missile submarines at sea are very good threats), the computer will either agree to a truce and stop the Hot War, or continue as before.

THE WINNER

The winner is generally the side with the greater population at the end. Cities have 11 million people each, while other non-bombed grid locations have 1 million each. If world opinion goes against the side that declared war, it is harder for that side to win. The winning country and the degree of victory are given after a final printing of the maps, this time with total and correct information for both sides. There is no winner if the population is reduced far enough.

EXAMPLES OF PLAY

This section gives some examples that will be useful for the computer game beginner. An important thing to keep in mind is that the computer expects the player to input his commands in a very precise format and terminate them by pressing the "ENTER" (or "RETURN") key. The computer is very literal-minded and can't make guesses about what was REALLY meant! (Note that there will be some very minor differences between the versions for the different computers, but all versions are very nearly identical.)

The standard routine during cold war is to build

bases. The following sequence is an example of this for one turn of cold war:

COLD WAR ORDERS? (Computer puts this on the screen.)

[ENTER] (Player presses ENTER for normal strategy.) ('N' RETURN for Commodore)

TYPE OF BASE TO BUILD? (Computer)

M [ENTER] (Player. Missile base.)

LOCATION TO BUILD BASE? (Computer.)

1,8 [ENTER] (Player. Upper right corner. H1 on the Commodore versions.)

TYPE OF BASE TO BUILD? (Computer)

B [ENTER] (Player. Fighter-bomber base.)

LOCATION TO BUILD BASE? (Computer.)

8,1 [ENTER] (Player. Lower left corner. A8 on the Commodore versions.)

(Computer now proceeds to its own strategy.)

During hot war, the normal activity is to activate bases. The following example is the activation of a fighter-bomber base:

BASE TO ACTIVATE? (Computer.)

8,1 [ENTER] (Player. Base type is not needed.)

7 PLANES READY AT AIRBASE 1. (Computer.)

NUMBER TO ARM AS FIGHTERS? (Computer.)

3 [ENTER] (Player. 3 fighters, 7-3 = 4 bombers.)

(Computer now proceeds to other hot war activities.)

While entering commands may seem difficult at first, a little experience will make entering them almost second nature. Note that the computer won't let you do anything against the rules, so don't worry about that!

CASSETTE LOADING INSTRUCTIONS

ATARI 400/800

Lift the cartridge door on your ATARI 400/800 computer and insert the COMPUTING LANGUAGE BASIC cartridge into the computer. Use the LEFT CARTRIDGE slot on the ATARI 800 system.

Press the POWER switch on the side of the console ON. With SIDE ONE of the cassette up, put it into your ATARI CASSETTE RECORDER and press 'REWIND' until the tape stops moving. Using the keyboard, type:

CLOAD

Then press the 'RETURN' key on the keyboard. You will hear one beep. Push 'PLAY' on the recorder and press the 'RETURN' key on the keyboard again. The recorder should start to move and the program will be loaded. By turning up the volume on your video screen you can hear the program being loaded. When the tape stops, the program has been transferred from the cassette tape to the computer. 'READY' will be displayed on the screen. Type: 'RUN' and press the 'RETURN' key to play the game. Should your video screen display the word ERROR, press the RESET button at the top righthand corner of the keyboard and repeat all of the above loading instructions.

To assure a successful load on your Atari computer we suggest you advance the clear portion of tape (leader)

until the brown magnetic portion is just visible to the left of the cassette head.

COMMODORE 64

Turn the tape over to SIDE TWO. Insert the tape in your recorder and rewind to the beginning of the tape. When ready, type:

LOAD

and press the RETURN key on the keyboard and then the PLAY button on the recorder. The monitor screen will go blank as it searches for the program. When it finds the program it will display

FOUND NUKEWAR

on the monitor screen. Press the COMMODORE KEY on the keyboard. The screen will again go blank as the program is loaded. When the READY prompt again reappears type:

RUN

and press the RETURN key to start the game.

COMMODORE VIC-20

The VIC-20 program is located on SIDE TWO after the Commodore 64 program at approximately cassette player counter location 65. There is a portion of blank tape between the two programs:

When ready type:

LOAD "VICNUKE"

and press the RETURN key on the keyboard, the PLAY button on the tape recorder. The cassette tape should start moving, and start loading your program. The computer will tell you when it finds the program and starts loading. When done, the computer will print READY and the tape will stop. Type:

RUN

and press the RETURN key to start the game.

TRS-80

The TRS-80 program is located on SIDE ONE after the ATARI program. The Atari program must be skipped before the TRS-80 program can be loaded. By pulling out the EAR and MIC jacks on the recorder and listening to the tape, you can differentiate the ATARI program from the TRS-80 program. The Atari program has a very characteristic Atari buzz. There is a portion of blank tape after the Atari program which is your cue to prepare to load the TRS-80 program.

Check that the volume control is set to the proper level (between 5 and 6 is normal). Press 'PLAY' on the recorder, type:

CLOAD

(For Mod III only, enter: L after CASS?, then CLOAD)

and press the 'ENTER' key on the keyboard. The

recorder should start to move and your program will be loaded. This will be indicated by the flashing asterisk at the upper right corner of the screen. This program is not short, and will take several minutes to load. When the tape stops and the TRS-80 prints 'READY' on the screen, type:

RUN

and press 'ENTER' to play the game.

YOU NAME IT, WE'VE GOT A GAME ON IT . . .

The Avalon Hill Game Company is the world's largest publisher of a great variety of strategy board games of skill. We manufacture over 150 games; including wargames, sports strategy and statistical replay games, games of power politics, adventure and role-playing games, as well as fantasy and science fiction games. For complete information with pretty pictures, write the factory and ask for a *Complete Game Catalog*. Consult parts list for current price.

The Avalon Hill Game Company

Consumer Relations

4517 Harford Road, Baltimore, MD 21214

QUESTIONS ON PLAY

The clarity of these rules has been verified by *Software Testers of Universal Microcomputer Programmers (STUMP)* and deemed "complete" in all facets of instruction. Please re-read them in areas that seem unclear at first reading. Questions on play can be answered by the factory *only* upon receipt of a self-addressed envelope bearing first-class postage.

IF YOU CANNOT LOAD THE PROGRAM

1. Check your equipment carefully to be sure that all cables and connections are correct.

2. Re-read the section in your computer's manual that tells you how to load software. Try to load software again.

3. If you can adjust the volume on your recorder, try different settings, both higher and lower.

4. If possible, load another program from a tape or disk you know works on your computer. This will prove that your equipment works. Try once more to load your game.

5. The normal reason software will not load is tape recorder or disk drive head misalignment. Your computer may be able to save and load programs on its own recorder, but be unable to read software made on a different recorder for this reason. Be sure your recorder heads are correctly aligned. Your local computer store or dealer can help you with this.

6. If the program still cannot be loaded, send the software, with a complete description of the problem (what type of computer you have, what the computer says, if anything, when you try to load the software or play the game, and what you did to try to get it to load) to:

Avalon Hill Microcomputer Games

4517 Harford Road

Baltimore, Maryland 21214

Defective software will be replaced.

UNAUTHORIZED REPRODUCTION OF THIS GAME IN ANY FORM IS SPECIFICALLY PROHIBITED. WE CONSIDER ANY VIOLATION OF THIS REQUEST DETRIMENTAL TO OUR LEGAL RIGHT TO EXIST IN A COMPETITIVE BUSINESS ENVIRONMENT.

DESIGN CREDITS

Game Design: National Microcomputer Associates

Package Design & Art: Bob Haynes

Commodore 64 version: Winchell Chung

Commodore VIC-20 version: Steve Greene


TRS-80, Atari versions: National Microcomputer Associates

Prep. Dept. Coordinator: Elaine M. Adkins

Typesetting: Colonial Composition

Production: Monarch Services, Inc.

Playtesters: John Patch, Gary Stone, Arthur DeFilippo



©1983 The Avalon Hill Game Company All Rights Reserved
Computer Program and Audio Visual Display Copyrighted

©1983 The Avalon Hill Game Co., Baltimore, MD 21214, Printed in USA



microcomputer games®

A Division of The AVALON HILL Game Co.

4030101
W-5557 5/83