

Years

2019

2020

Quarter

QTR 1

QTR 2

QTR 3

QTR 4

Rank

Store 1

Store 2

Store 3

Store 4

30.10M

total Revenue

36.88K

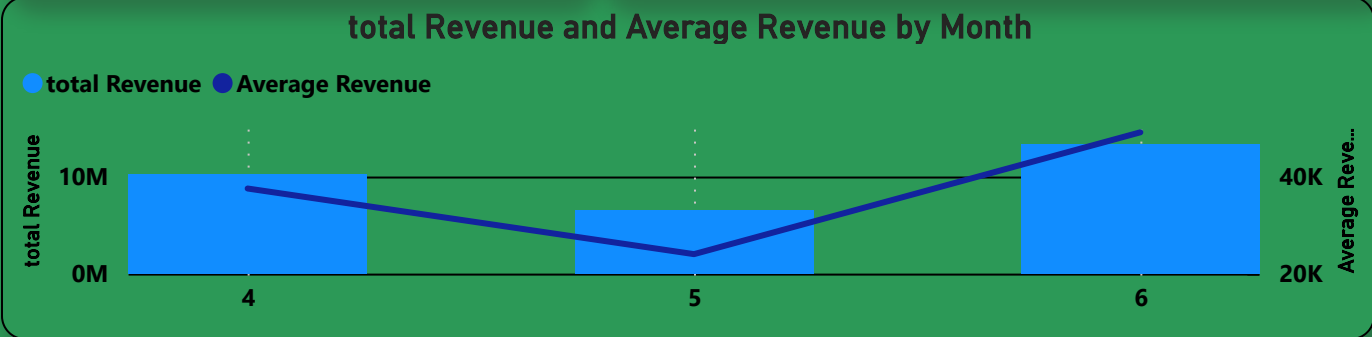
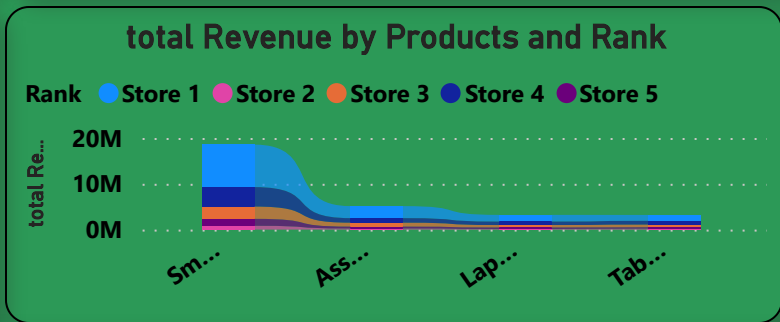
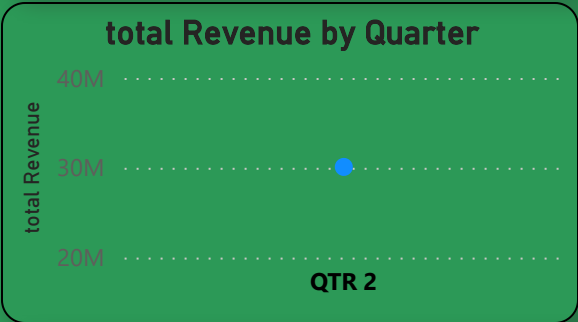
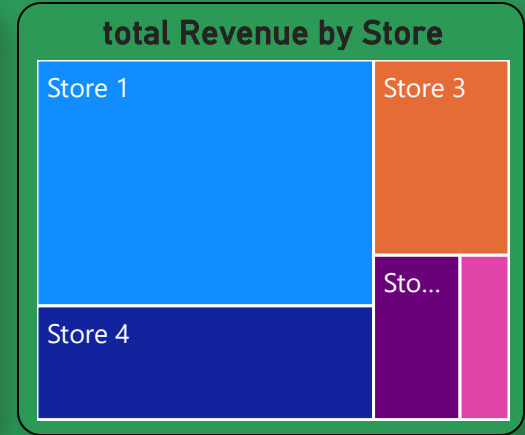
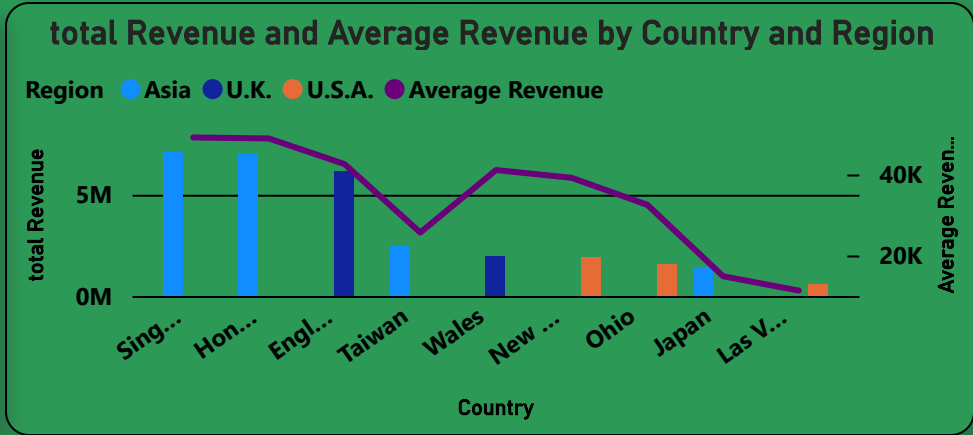
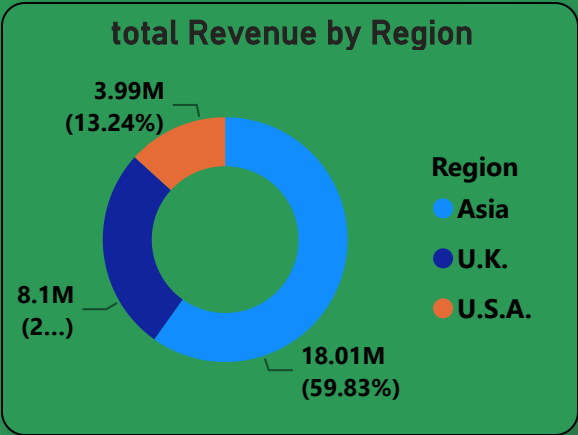
Average Revenue

816

Total Country

816

Total Transaction



Sales Reps	Total Transaction	total Revenue	Average Revenue
Louis N.	48	4,792,420.68	
Andrew T.	48	4,156,838.21	
Jansen B.	48	3,845,256.03	
Jason W.	48	2,296,460.29	
Trevor P.	48	1,972,764.47	
Dennis C.	48	1,940,031.89	
Bryan K.	48	1,880,850.09	
Claire P.	48	1,754,628.27	
George C.	48	1,559,894.40	
Winnie C.	48	1,426,872.48	
Edson L.	48	821,545.95	
Toshiro T.	48	794,795.38	
Yui M.	48	632,990.46	
Total	816	30,097,917.27	