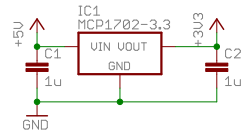
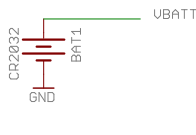


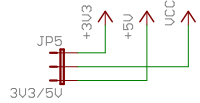
Power and connectors



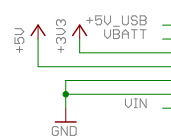
3V3 regulator



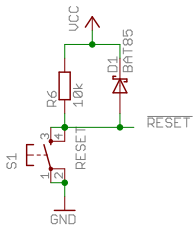
RTC battery



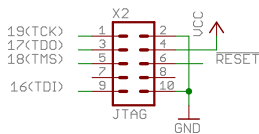
Power selection



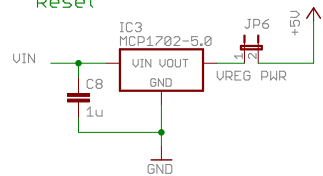
Power header



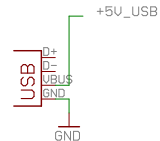
Reset



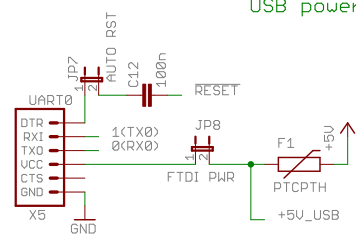
JTAG header



5V regulator

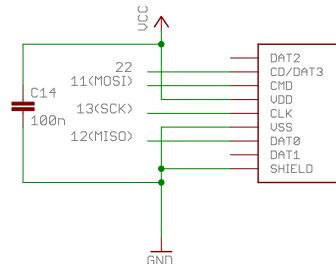


USB power



FTDI for UART0

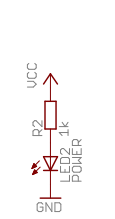
Omit load capacitors if resonator fitted instead of crystal



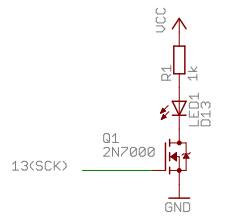
ATmega324/644/1284



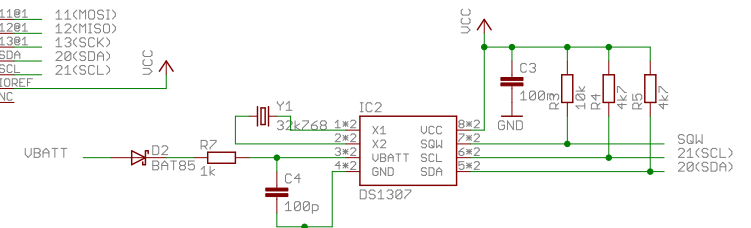
Onboard peripherals



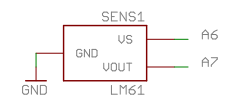
Power LED



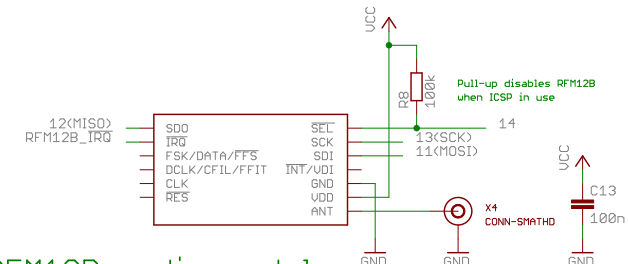
D13 LED



Real time clock



Temperature sensor



RFM12B radio module

Title: Calunium_v2	
Version: 2.0	
2012-08-28 12:48:29	
Drawn By: Steve Marple	1/1