



Data

Analytics

Orders (Sample - Superst...

Search

Tables

- City
- Country
- Customer ID
- Customer Name
- Order Date
- Order ID
- Postal Code
- Product ID
- Product Name
- Region
- Row ID
- Segment
- Ship Date
- Ship Mode
- State
- Sub-Category
- Measure Names
- Discount
- Exclude lod
- Fixed lod
- Profit
- Quantity
- Sales
- Latitude (generated)
- Longitude (generated)
- Orders (Count)
- Measure Values

Parameters

- Parameter Top n Parameter

Pages

Filters

Marks

Map

Color Size Label

Detail Tooltip

State

SUM(Sales)

SUM(Sales)

Country

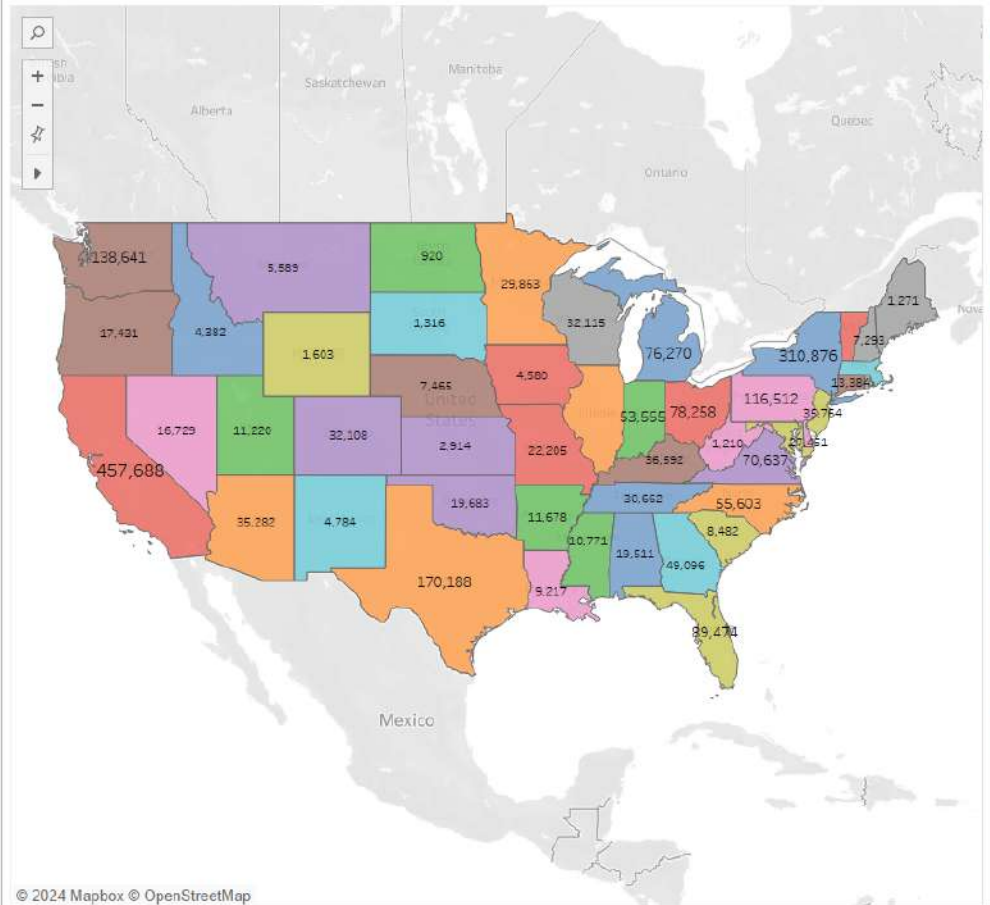
Columns

Longitude (generate..

Rows

Latitude (generated)

Filled Map



State

- Alabama
- Arizona
- Arkansas
- California
- Colorado
- Connecticut
- Delaware
- District of Columbia
- Florida
- Georgia
- Idaho
- Illinois
- Indiana
- Iowa
- Kansas
- Kentucky
- Louisiana
- Maine
- Maryland
- Massachusetts
- Michigan
- Minnesota
- Mississippi
- Missouri
- Montana
- Nebraska
- Nevada
- New Hampshire
- New Jersey
- New Mexico

SUM(Sales)

- Abc 920
- Abc 100,000
- Abc 200,000
- Abc 300,000
- Abc 400,000
- Abc 457,688

Data Guide

Filled Map

Viz Details

Viz description

Enter a description that helps users understand this viz

Additional resources

+ Add link

Accessibility

Edit alt text

Applied Filters

Data in This Viz

Orders (Sample - Superstore (1))

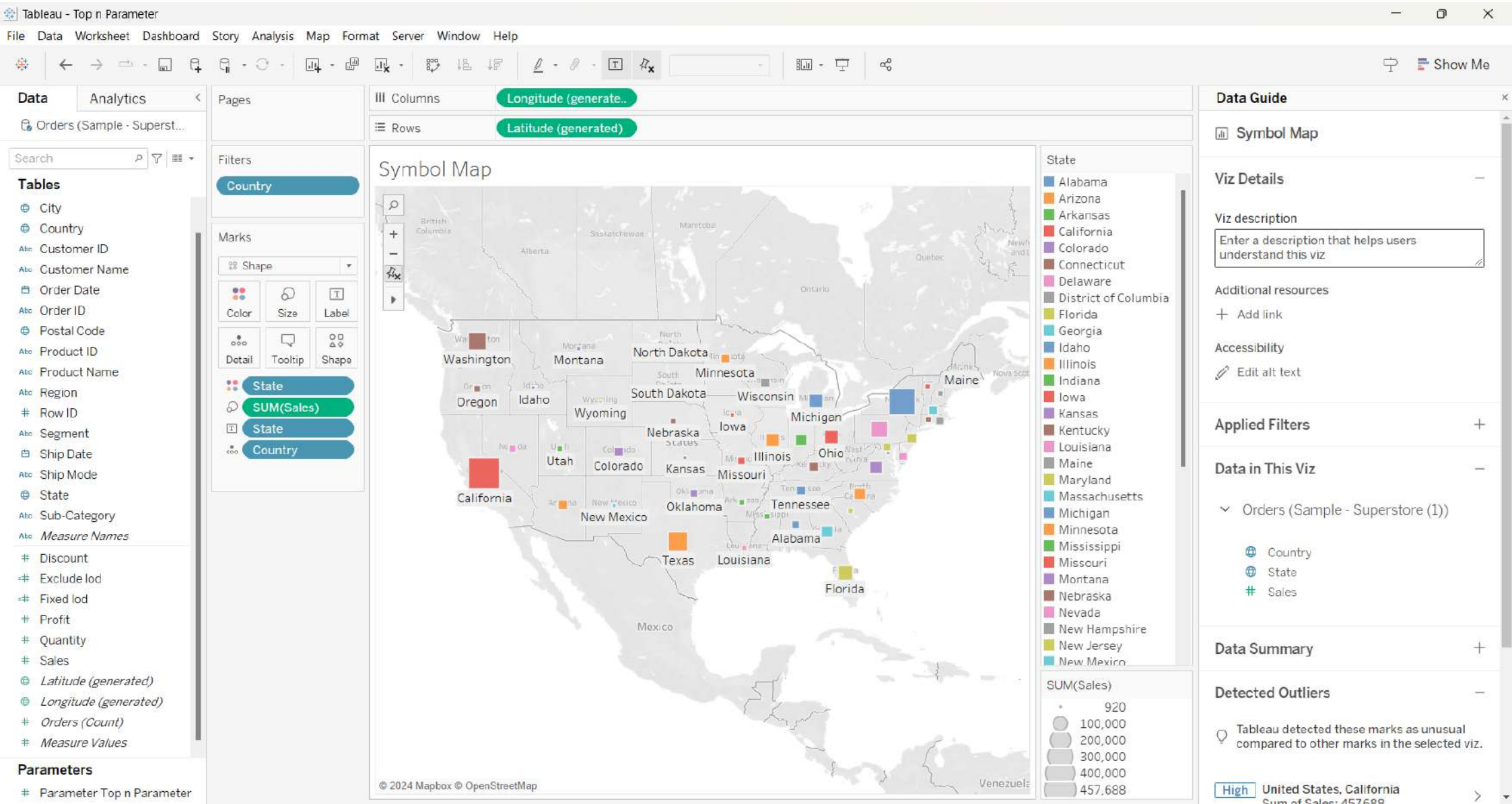
- Country
- State
- Sales

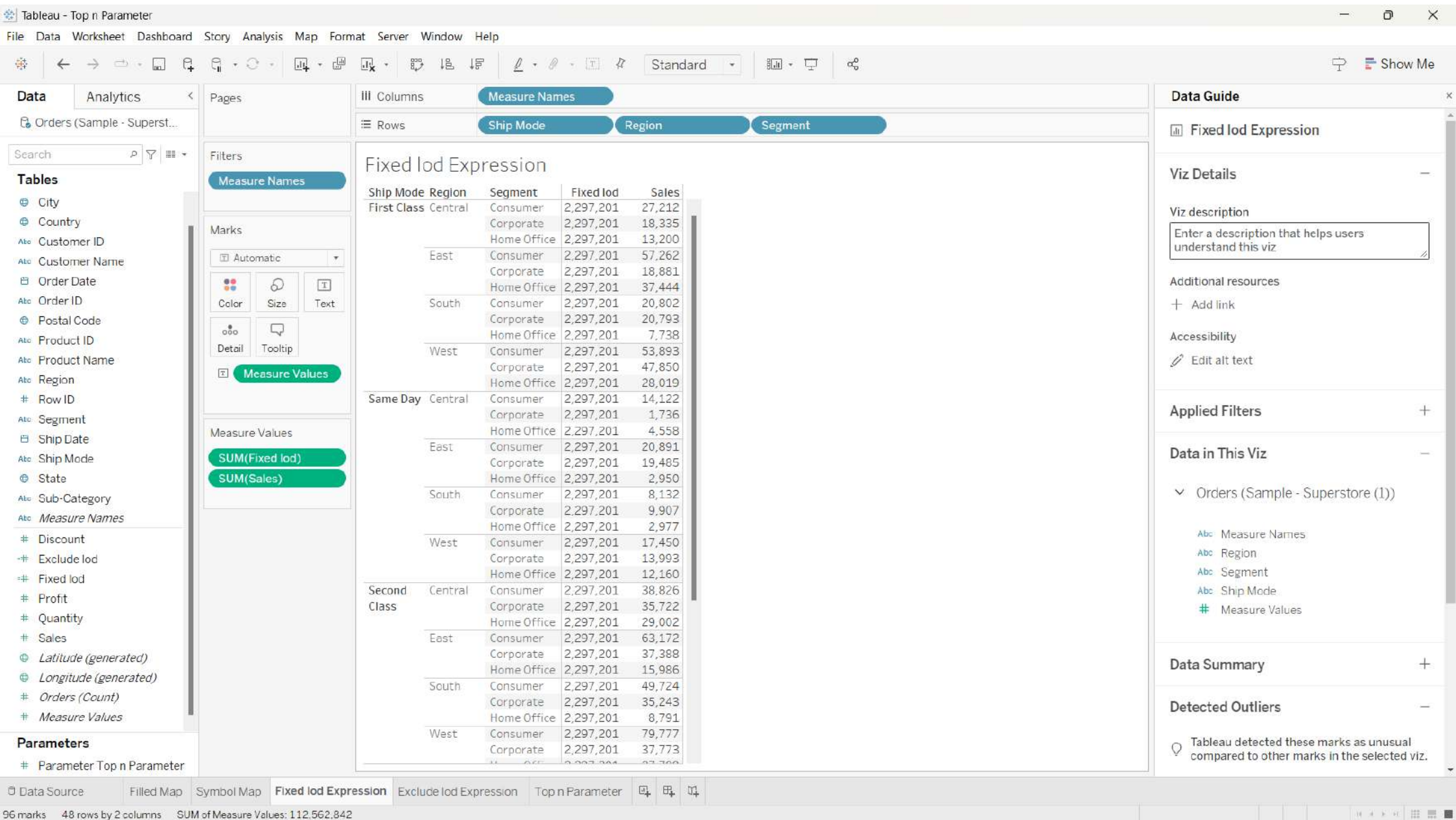
Data Summary

Detected Outliers

Tableau detected these marks as unusual compared to other marks in the selected viz.

High United States, California Sum of Sales: 457688





24 marks 12 rows by 2 columns SUM of Measure Values: 286,733

Data

Analytics

Pages

Columns

SUM(Quantity)

Rows

Sub-Category

Search

Tables

- City
- Country
- Customer ID
- Customer Name
- Order Date
- Order ID
- Postal Code
- Product ID
- Product Name
- Region
- Row ID
- Segment
- Ship Date
- Ship Mode
- State
- Sub-Category
- Measure Names
- Discount
- Exclude lod
- Fixed lod
- Profit
- Quantity
- Sales
- Latitude (generated)
- Longitude (generated)
- Orders (Count)
- Measure Values

Parameters

- Parameter Top n Parameter

Filters

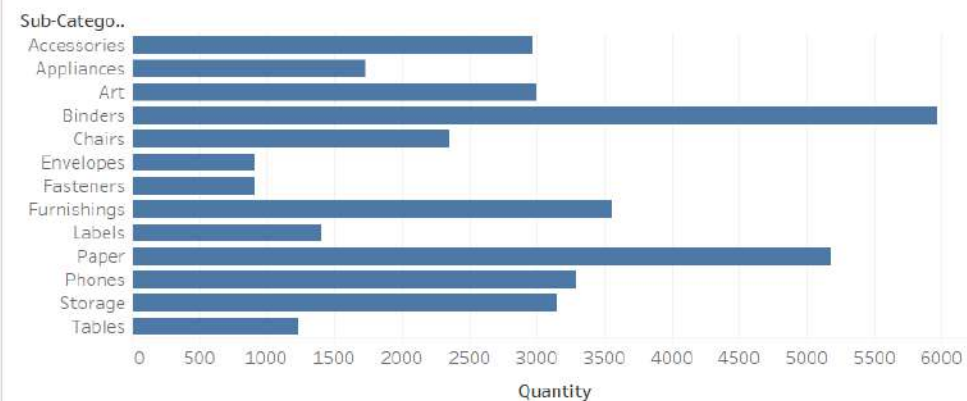
Sub-Category

Marks

Automatic

- Color
- Size
- Label
- Detail
- Tooltip

Top n Parameter



Parameter Top n Par...

- 13
- 5
- 8
- 13

Data Guide

Top n Parameter

Viz Details

Viz description

Enter a description that helps users understand this viz

Additional resources

+ Add link

Accessibility

Edit alt text

Applied Filters

Data in This Viz

Orders (Sample - Superstore (1))

Sub-Category

Quantity

Data Summary

Detected Outliers

Tableau detected these marks as unusual compared to other marks in the selected viz.

High

Binders
Sum of Quantity: 5,974