



## Formação Power Bi Analyst

Desafio de Projeto da DIO

# Sales Report

Selecione a data

01/09/2013

01/12/2014



118,73 Mi

Total de Vendas

1,13 Mi

Unidades Vendidas

9,21 Mi

Total de Descontos

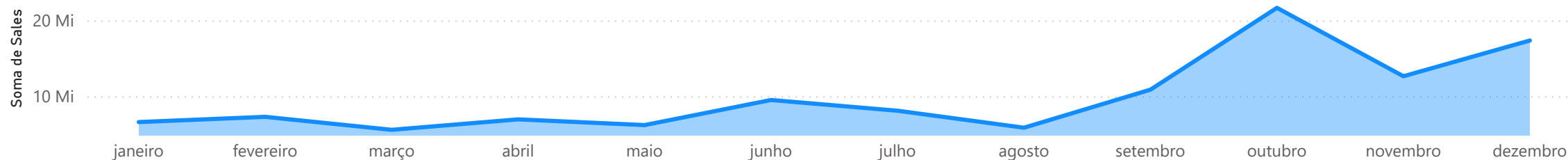
1,13 Mi

Soma de Units Sold

101,83 Mi

Soma de COGS

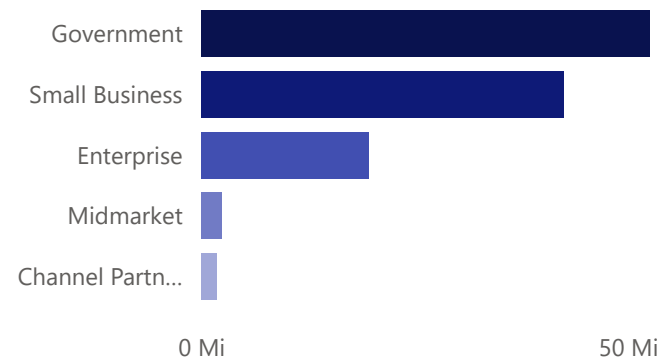
### Soma de Sales por Mês



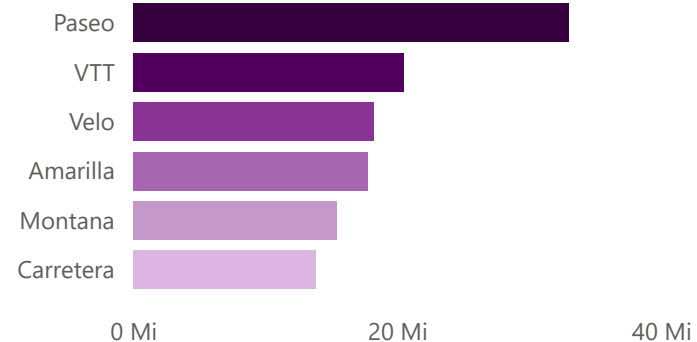
### Vendas por Segmento

Pie Chart

Bar Chart




### Vendas por Produto



### Vendas por País

Treemap Chart

Map Chart






## Formação Power Bi Analyst

Desafio de Projeto da DIO

# Relatório de Lucro Detalhado

Ano



Ano

2013

Country

**Soma de Profit**  
16.893.702,26

**2013**

3.878.464,51

**2014**

13.015.237,75

Canada  
803.671,78

France  
811.332,17

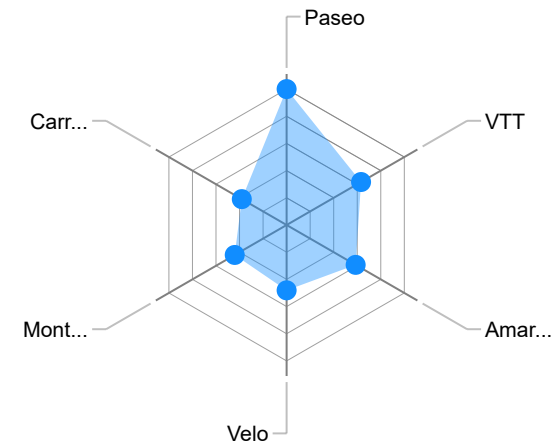
Germany  
1.118.219,47

Mexico  
592.670,26

United States of Ameri...  
552.570,83

## Lucro por Produto

Axis ● Soma de Profit



## Lucro por Segmento



## Soma de Profit por Trimestre

● Aumentar ● Diminuir ● Total

