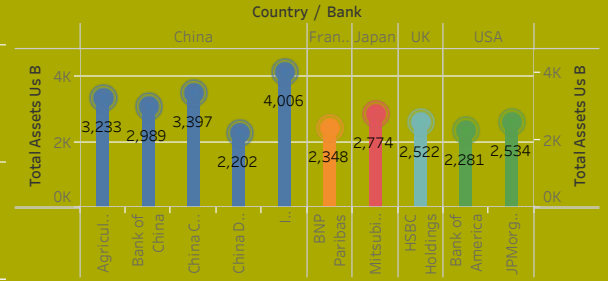
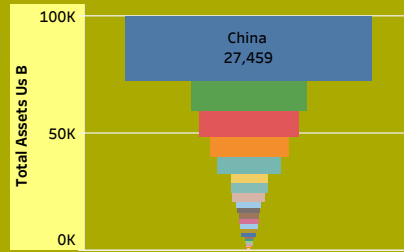


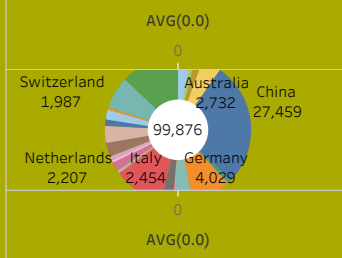
# Financial analysis of banks

Balance Sheet									
Country	2016						2017		
	Q4			Q2			Q3		
	December			June			Sept		
Australia									
Austria									
Belgium									
Brazil									
Canada									
	0K	10K	20K	0K	10K	20K	5		
Total Assets Us B			Total Assets Us B			Total Assets Us B			

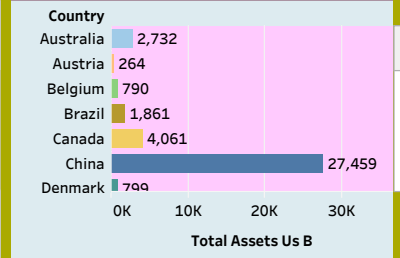
Funnel chart to display the total assets of banks in a country Sheet 3



Sheet 4



bar chart



Sheet 2

