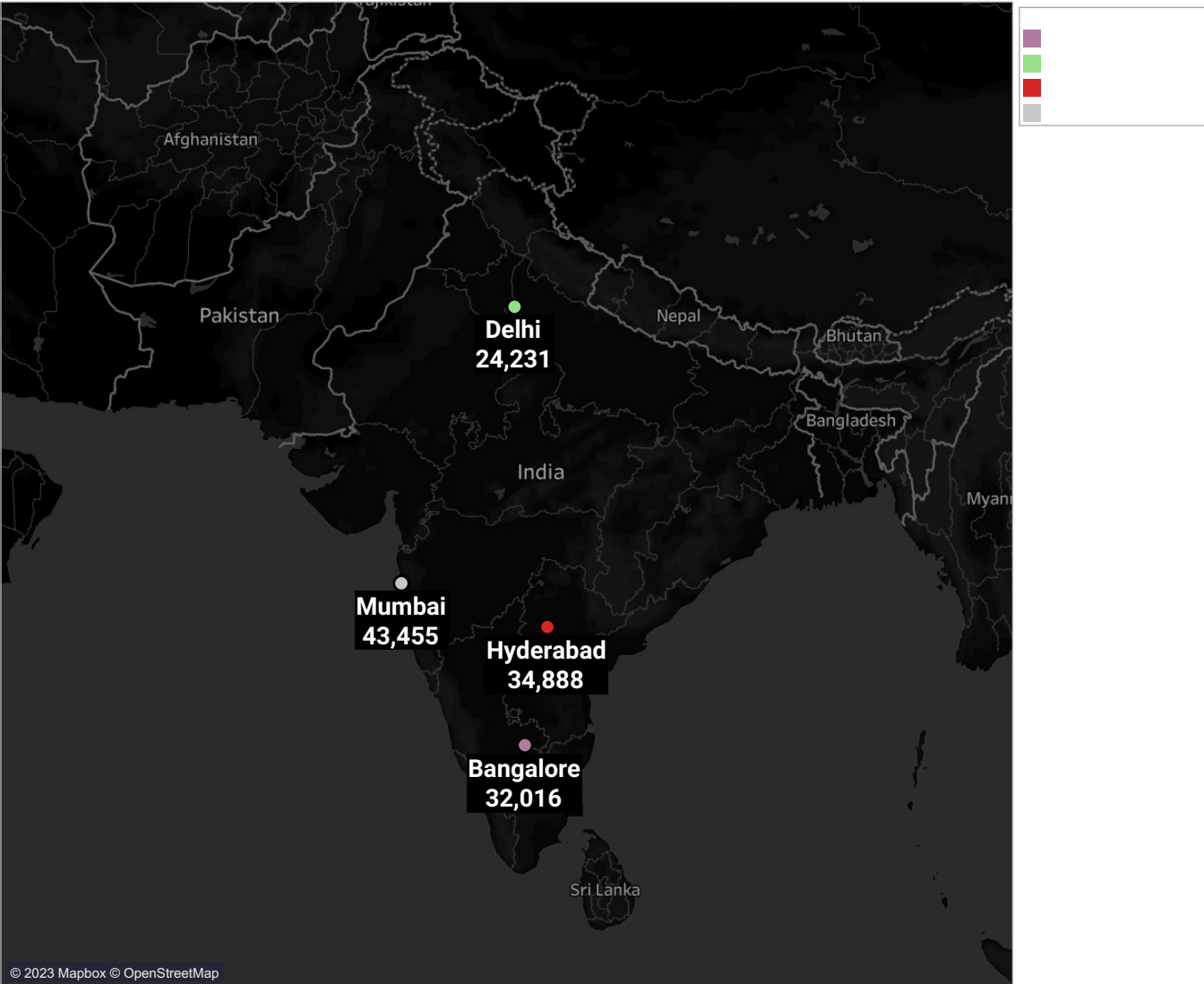



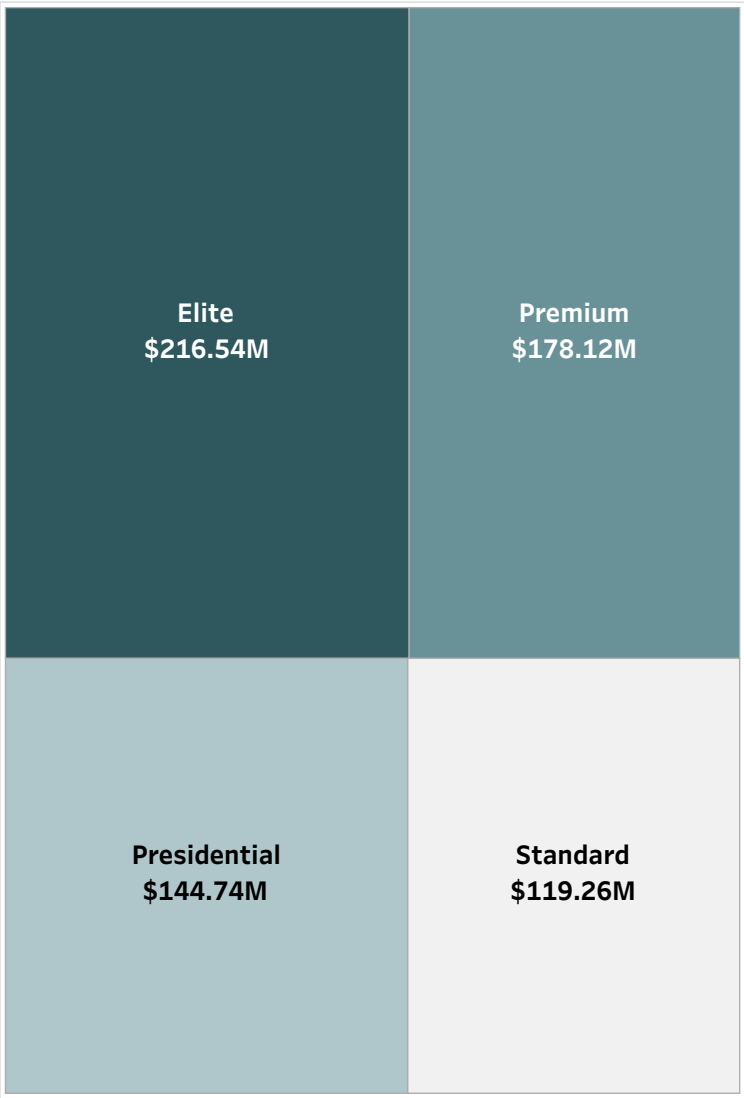
Radisson Analysis Story

Mumbai has made highest No. of Successful Booking - 43,455	Elite and Premium room classes are the top 2 highest revenue contributors	Other Platforms and Make your trip contributrd 42% of the total checked out bookings	All properties have average 25% cancellation rate and 50% Occupancy rate
--	---	--	--



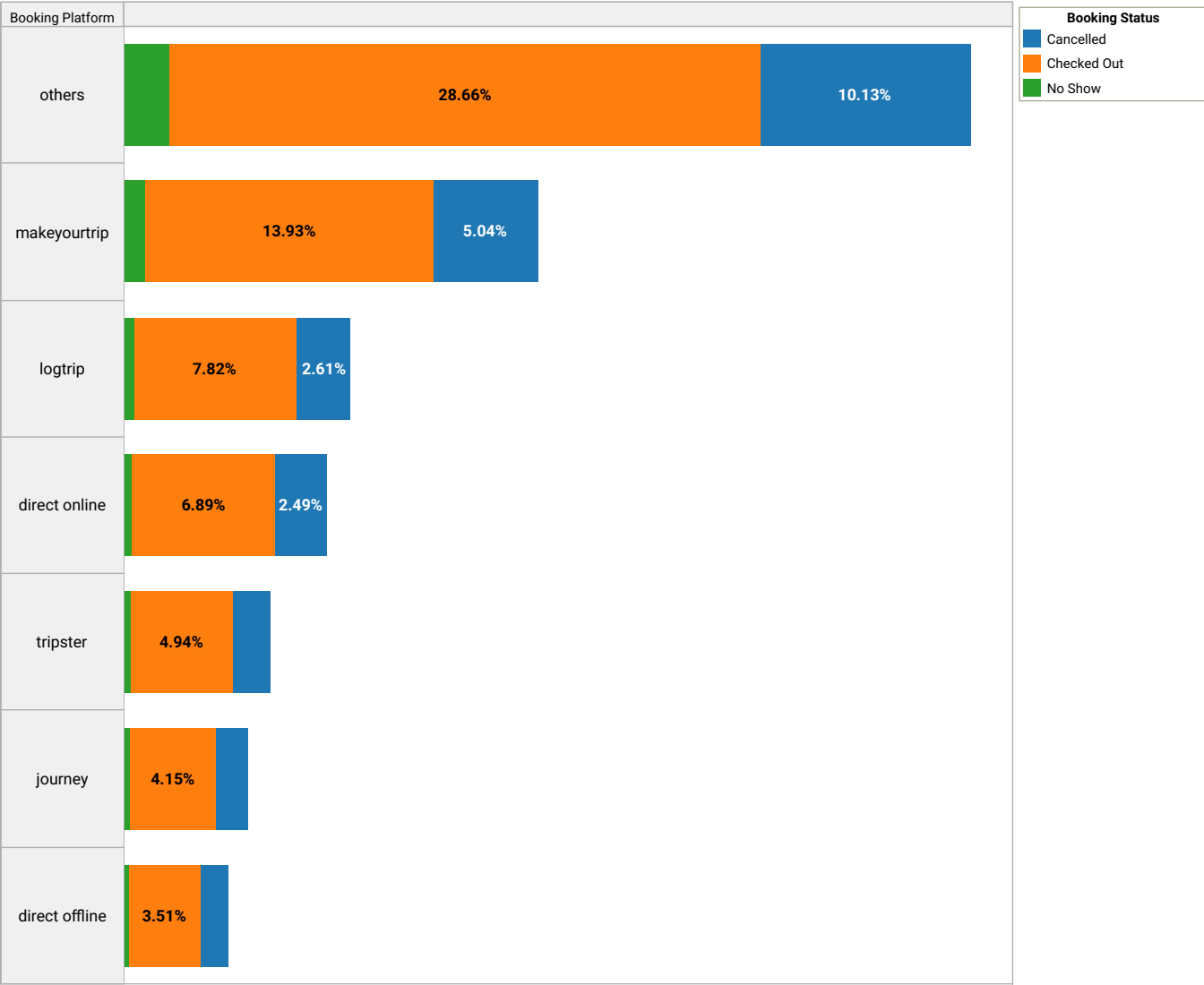
Radisson Analysis Story

Mumbai has made highest No. of Successful Booking - 43,455	Elite and Premium room classes are the top 2 highest revenue contributors	Other Platforms and Make your trip contributrd 42% of the total checked out bookings	All properties have average 25% cancellation rate and 50% Occupancy rate
--	---	--	--



Radisson Analysis Story

Mumbai has made highest No. of Successful Booking - 43,455	Elite and Premium room classes are the top 2 highest revenue contributors	Other Platforms and Make your trip contributrd 42% of the total checked out bookings	All properties have average 25% cancellation rate and 50% Occupancy rate
--	---	--	--



Radisson Analysis Story

Mumbai has made highest No. of Successful Booking - 43,455	Elite and Premium room classes are the top 2 highest revenue contributors	Other Platforms and Make your trip contributrd 42% of the total checked out bookings	All properties have average 25% cancellation rate and 50% Occupancy rate
--	---	--	--

Property Name	Property Id (Hote..	Revenue	Capacity	Successful Bookings	Occupancy %	Cancelled Bookings %	
Radisson Bay	16562	\$21.96M	9,016	4,820	53.46%	25.74%	
	17562	\$19.90M	7,636	3,424	44.84%	26.99%	
	18562	\$26.14M	11,132	7,333	65.87%	25.55%	
	19562	\$31.24M	8,832	5,812	65.81%	24.38%	
Radisson Blu	16561	\$22.70M	6,716	4,418	65.78%	26.80%	
	17561	\$29.08M	7,820	5,183	66.28%	23.90%	
	18561	\$21.24M	9,844	6,458	65.60%	23.85%	
	19561	\$27.74M	10,764	5,736	53.29%	24.98%	
Radisson City	16560	\$21.51M	8,740	4,693	53.70%	23.77%	
	17560	\$34.60M	11,316	6,013	53.14%	25.13%	
	18560	\$23.03M	10,028	6,638	66.19%	24.77%	
	19560	\$31.32M	9,108	5,979	65.65%	25.12%	
Radisson Exotica	16559	\$46.53M	11,132	7,338	65.92%	24.25%	
	17559	\$37.24M	9,292	6,142	66.10%	24.29%	
	18559	\$18.27M	11,776	5,256	44.63%	24.49%	
	19559	\$22.58M	8,740	4,705	53.83%	25.21%	
Radisson Grands	16558	\$14.08M	4,784	3,153	65.91%	25.06%	
	17558	\$29.72M	9,384	5,036	53.67%	24.33%	
	18558	\$17.59M	8,372	4,475	53.45%	26.03%	
	19558	\$20.81M	9,844	4,371	44.40%	23.89%	
Radisson Palace	16563	\$35.06M	10,764	7,147	66.40%	25.14%	
	17563	\$38.22M	9,568	6,337	66.23%	25.23%	
	18563	\$17.13M	8,924	4,728	52.98%	25.43%	
	19563	\$26.01M	10,120	5,413	53.49%	25.64%	
Radisson Seasons	17564	\$24.97M	8,924	3,982	44.62%	23.89%	