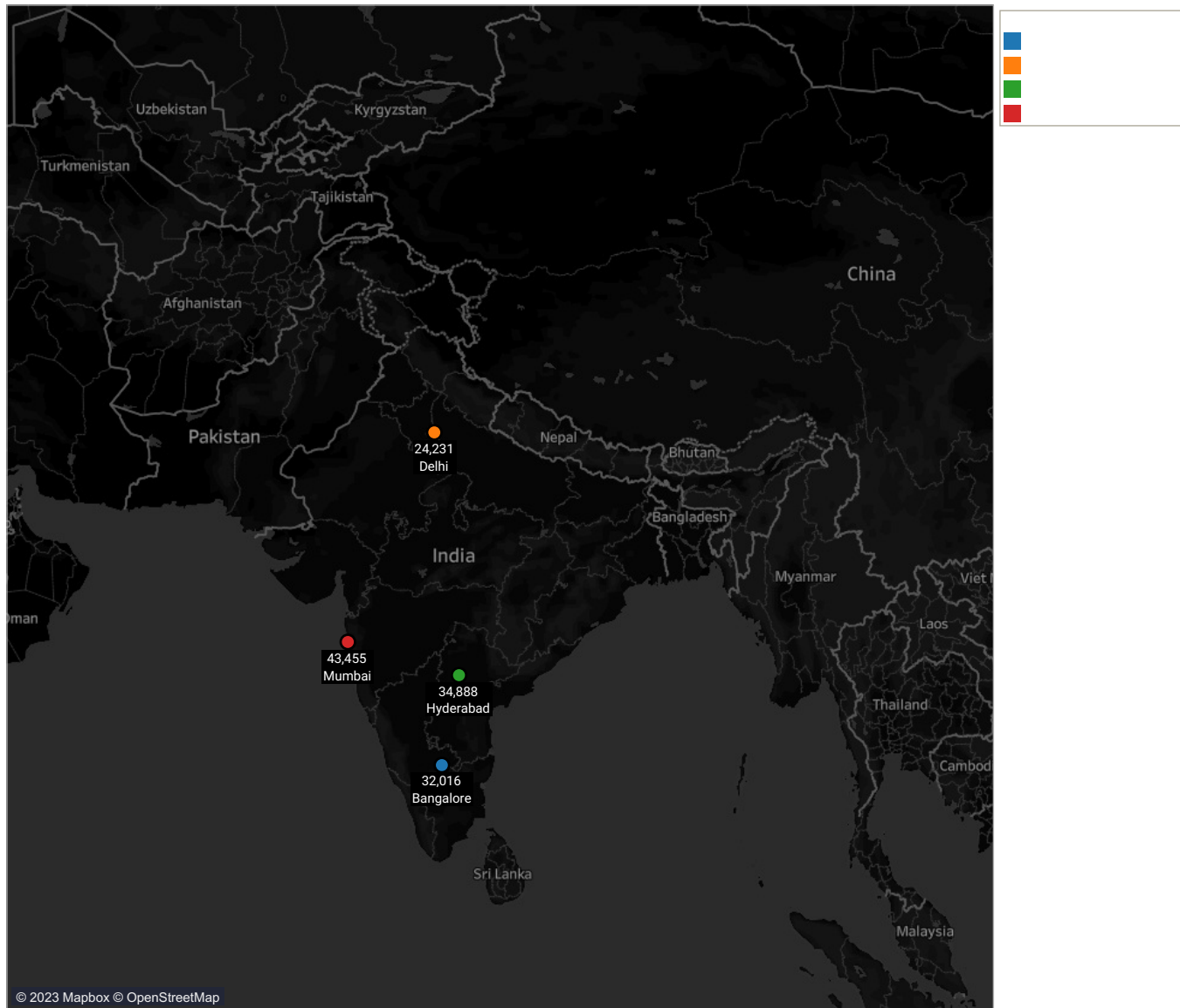



RADISSON HOSPITALITY ANALYSIS

● ● ● ● ●



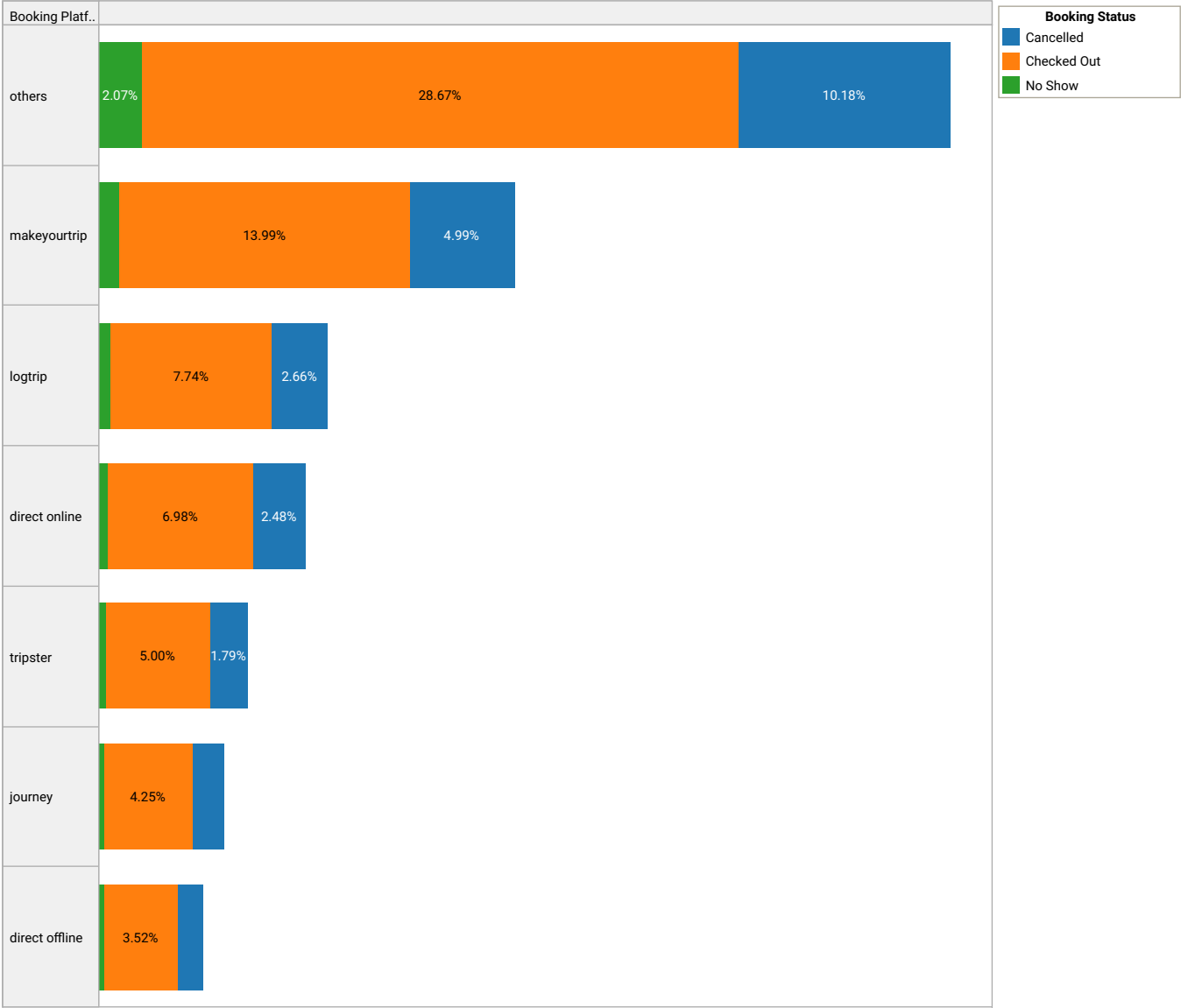
RADISSON HOSPITALITY ANALYSIS

• • • •



RADISSON HOSPITALITY ANALYSIS

• • • •



RADISSON HOSPITALITY ANALYSIS



Property Name	Property Id (D..	Revenue	Capacity	Successful B..	Occupancy %	Cancelled Bo..
Radisson Bay	16562	\$56.44M	9,016	\$4,820.00	53.46%	0.00%
	17562	\$51.91M	7,636	\$3,424.00	44.84%	0.00%
	18562	\$69.26M	11,132	\$7,333.00	65.87%	0.00%
	19562	\$82.44M	8,832	\$5,812.00	65.81%	0.00%
Radisson Blu	16561	\$57.93M	6,716	\$4,418.00	65.78%	0.00%
	17561	\$73.92M	7,820	\$5,183.00	66.28%	0.00%
	18561	\$56.04M	9,844	\$6,458.00	65.60%	0.00%
	19561	\$72.96M	10,764	\$5,736.00	53.29%	0.00%
Radisson City	16560	\$54.93M	8,740	\$4,693.00	53.70%	0.00%
	17560	\$88.00M	11,316	\$6,013.00	53.14%	0.00%
	18560	\$61.01M	10,028	\$6,638.00	66.19%	0.00%
	19560	\$81.88M	9,108	\$5,979.00	65.65%	0.00%
Radisson Exotica	16559	\$118.45M	11,132	\$7,338.00	65.92%	0.00%
	17559	\$94.00M	9,292	\$6,142.00	66.10%	0.00%
	18559	\$47.84M	11,776	\$5,256.00	44.63%	0.00%
	19559	\$60.02M	8,740	\$4,705.00	53.83%	0.00%
Radisson Grands	16558	\$36.06M	4,784	\$3,153.00	65.91%	0.00%
	17558	\$74.73M	9,384	\$5,036.00	53.67%	0.00%
	18558	\$46.25M	8,372	\$4,475.00	53.45%	0.00%
	19558	\$54.49M	9,844	\$4,371.00	44.40%	0.00%
Radisson Palace	16563	\$89.14M	10,764	\$7,147.00	66.40%	0.00%
	17563	\$101.51M	9,568	\$6,337.00	66.23%	0.00%
	18563	\$44.84M	8,924	\$4,728.00	52.98%	0.00%
	19563	\$68.60M	10,120	\$5,413.00	53.49%	0.00%
Radisson Seasons	17564	\$66.13M	8,924	\$3,982.00	44.62%	0.00%