

Project Documentation and Report

SHORT- TERM INTERNSHIP ON DATA ANALYTICS

Project Title – Global Wealth Divide-A comprehensive study of income  
Inequality across the world

Faculty Mentor -

Team ID – LTVIP2023TMID10634

Team size- 5

Team leader – DURGAM LOHITH

Team Members –1. Chakali Surya Kiran

2.Koneti Durga Murali

3.Peta Chaitra Vardhan Reddy

4.Gaddam Siva Charan

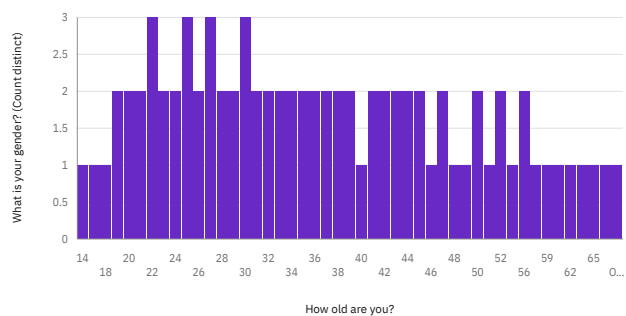


# A STORY

## FINANCIAL INDEPENDENCE BY AVERAGE AGE AND GENDER

This column demonstrates about financial independent of a person by his /her age

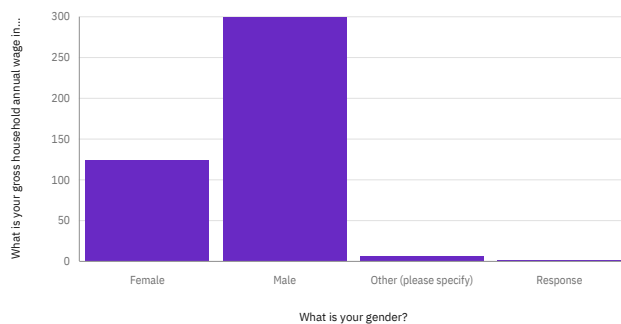
What is your gender? by How old are you?



# AVERAGE WAGE BY GENDER

This slide tells About a p average  
by gender

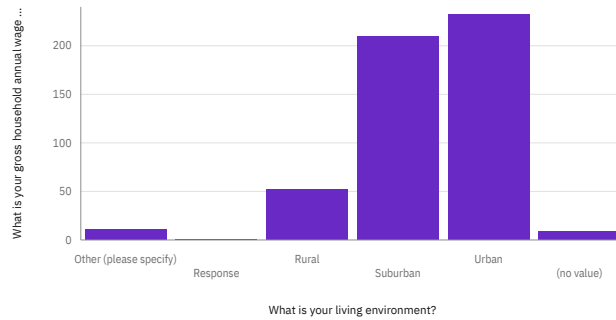
What is your gross household annual wage income (including bonuses and commissions)? by What is your gender?



# WAGE BY LIVING ENVIRONMENT

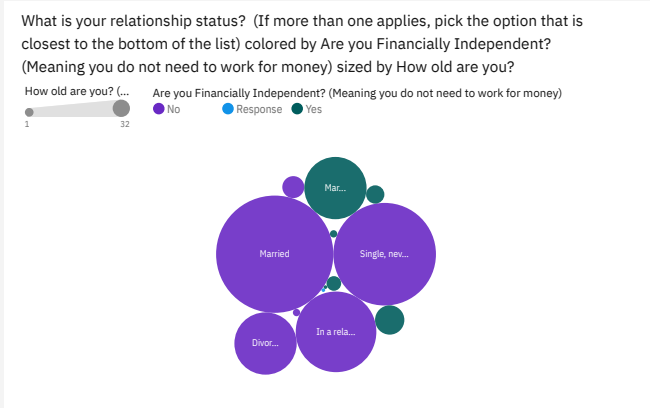
This column chart explains about wage by living environment

What is your gross household annual wage income (including bonuses and commissions)? by What is your living environment?



# FINANCIAL INDEPENDENCE BY RELATIONSHIP STATUS

This bubble chart demonstrates about financial Independence by relationship status



## TOP 10 COUNTRIES BY ANNUAL SIDE GIG INCOME

This word cloud deals with top 10 countries by annual side gig income

In what country do you live? sized by What is your gross household annual rental property / real estate income?

What is your gross...  
0 0.7


United States of America

Canada  
United Kingdom of Great Britain and Northern Ireland  
Australia  
Germany  
France  
Netherlands  
Sweden  
Switzerland  
Belgium  
Austria  
Italy  
Spain  
Poland  
Czech Republic  
Slovak Republic  
Slovenia  
Croatia  
Hungary  
Bulgaria  
Romania  
Greece  
Cyprus  
Malta  
Luxembourg  
Ireland  
Portugal  
Greece  
Cyprus  
Malta  
Luxembourg  
Ireland  
Portugal




This word could tell about top 10 countries by annual investment income

What is your gross...

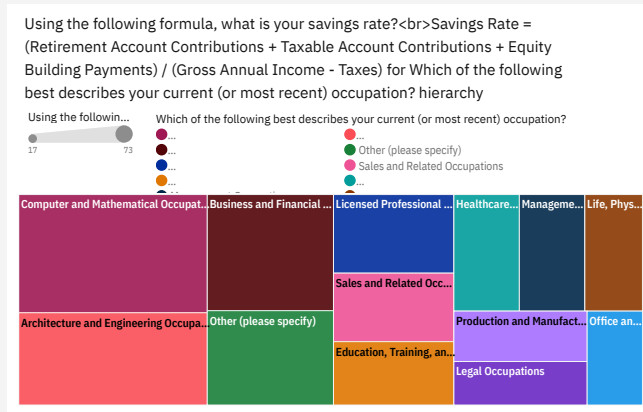


0 126



# TOP PAYING OCCUPATIONS

This slide tells about top paying occupations



# TOP 10 COUNTRIES BY ANNUAL WAGES

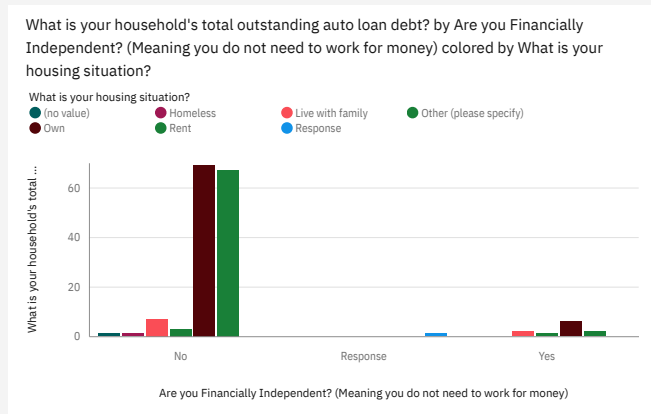
This slide deals about top 10 countries by annual wages

In what country do you live? and Using the following formula, what is your savings rate?  
Savings Rate = (Retirement Account Contributions + Taxable Account Contributions + Equity Building Payments) / (Gross Annual Income - Taxes)

In what country do you live?	Using the following formula, what is your savings rate...
Australia	30
	33
	35
	40
	45
	50
	54
	55
	56
	60

## FINANCIAL INDEPENDENCE BY LOAN DEBT& HOUSING SITUATION

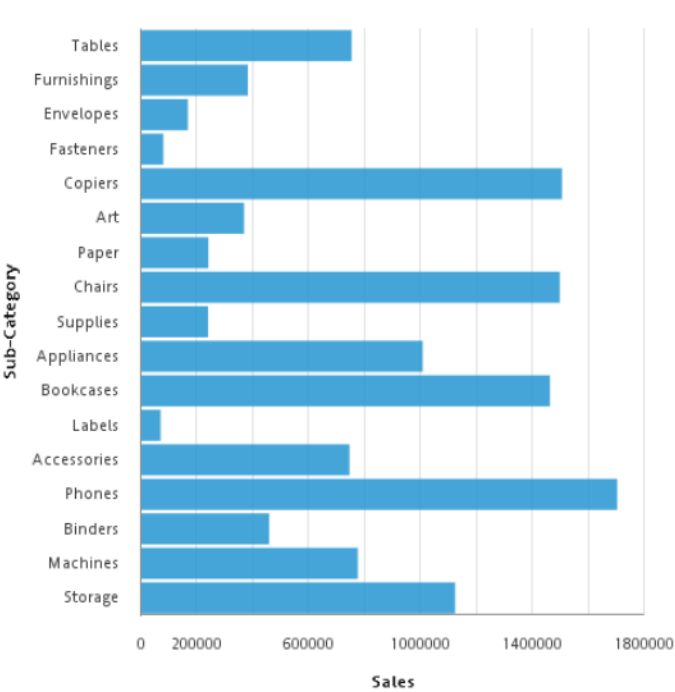
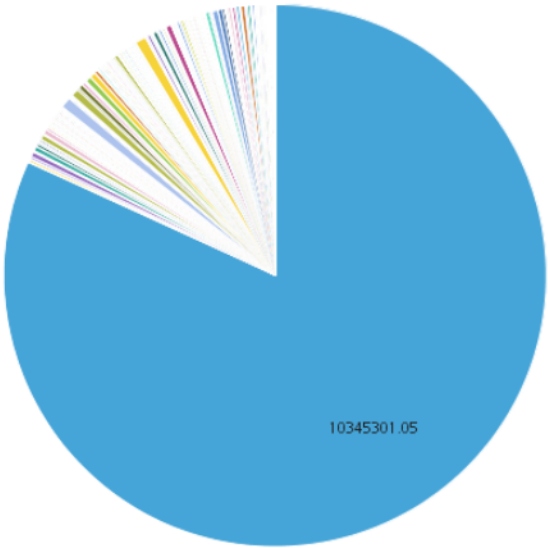
This slide tells about financial independence by loan debt & housing situation



# THE END

THANK YOU

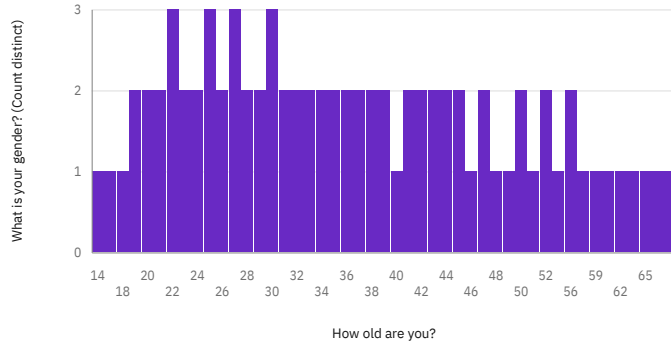
This visualization output type requires that the image service be configured and running.



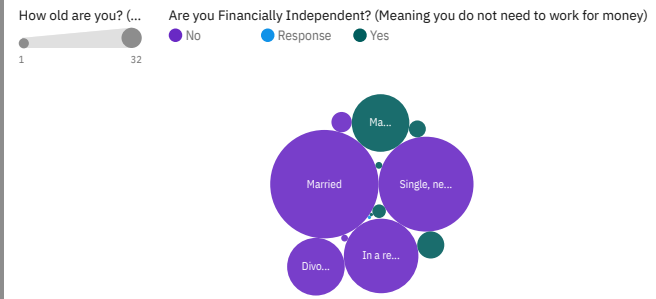


## Tab 1

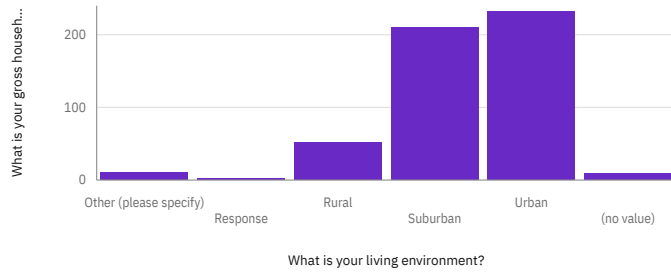
What is your gender? by How old are you?



What is your relationship status? (If more than one applies, pick the option that is closest to the bottom of the list) colored by Are you Financially Independent? (Meaning you do not need to work for money) sized by How old are you?



What is your gross household annual wage income (including bonuses and commissions)? by What is your living environment?



In what country do you live? sized by What is your gross household annual rental property / real estate income?



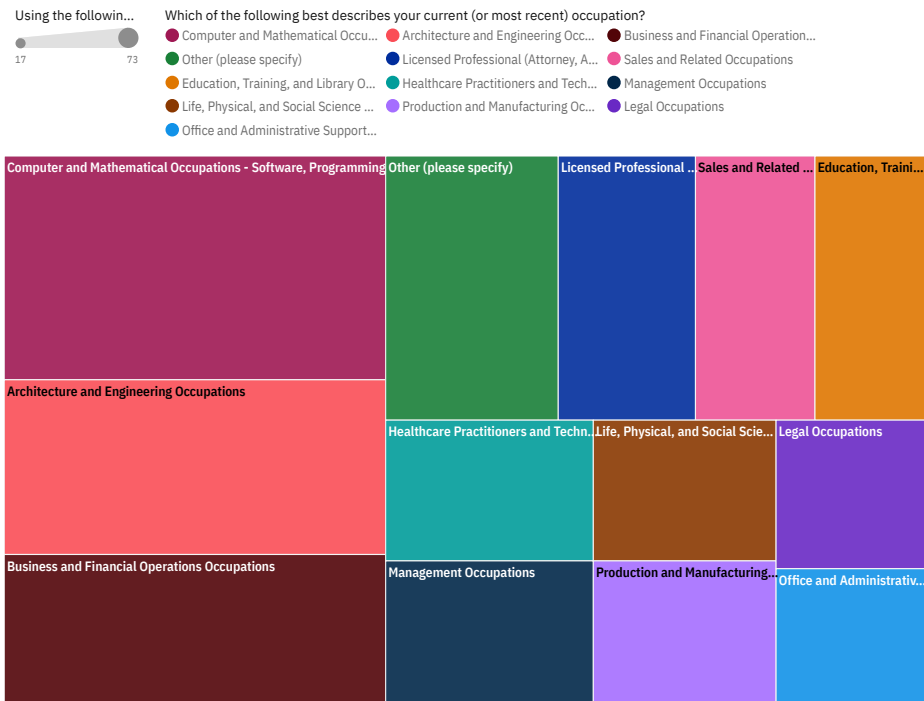


Tab 2

In what country do you live? and Using the following formula, what is your savings rate?  
Savings Rate = (Retirement Account Contributions + Taxable Account Contributions + Equity Building Payments) / (Gross Annual Income - Taxes)

In what country do you live?	Using the following formula, what ...
Australia	30
	33
	35
	40
	45
	50
	54
	55
	56
	60
	70
	75
	87
	95
	(no value)
Austria	55
	60

Using the following formula, what is your savings rate?  
Savings Rate = (Retirement Account Contributions + Taxable Account Contributions + Equity Building Payments) / (Gross Annual Income - Taxes) for Which of the following best describes your current (or most recent) occupation? hierarchy



What is your gross household annual wage income (including bonuses and commissions)? by What is your gender?

