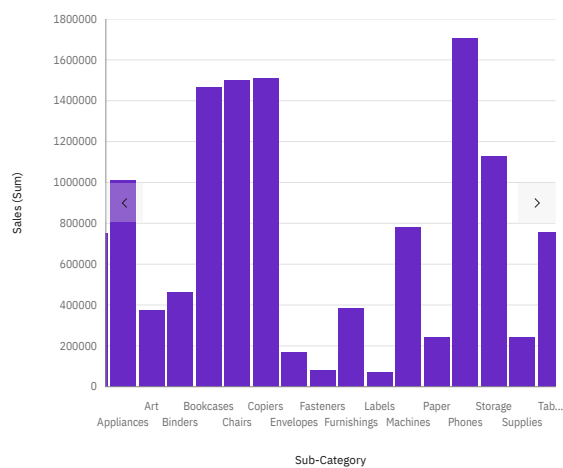


A STORY ON COMPANIES OPERATIONS

ON SALES

THIS COLUMN TELLS ABOUT  
SALES BY SUB-CATEGORY

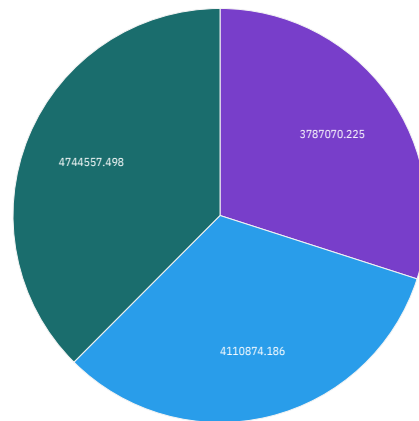
Sales by Sub-Category



\*THIS PIE CHART TELLS  
ABOUT SALES BY CATEGORY.  
\*THERE ARE MAINLY THREE  
CATEGORIES ARE THERE  
1.OFFICE SUPPLIES  
2.FURNITUE  
3.TECHNOLOGY

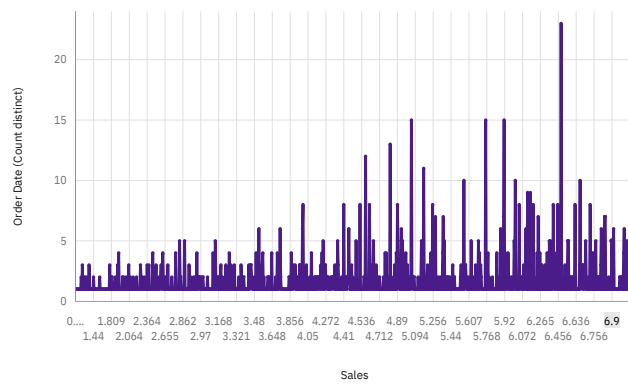
Sales by Category

Category  
● Office Supplies ● Furniture ● Technology



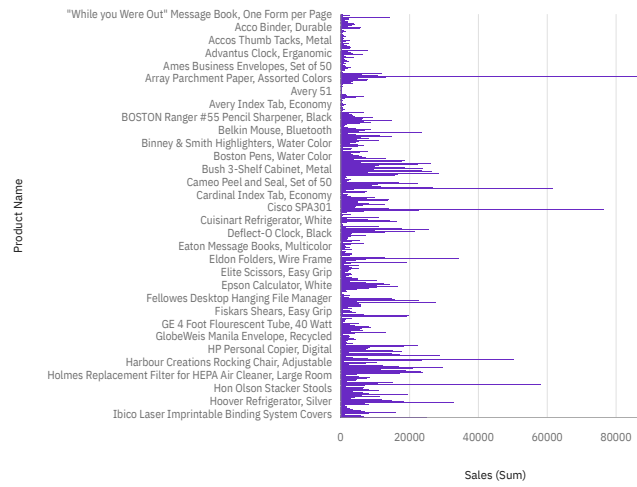
\* THIS LINE DIAGRAM  
EXPLAINS ABOUT ORDER  
DATE BY SALES

Order Date by Sales



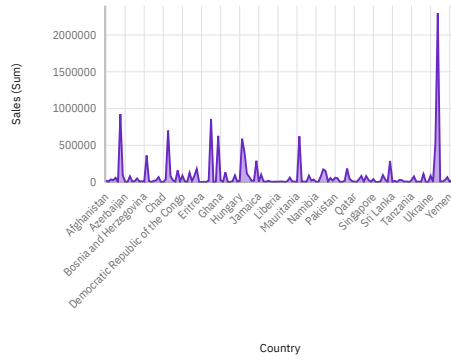
\*THIS BAR EXPLAINS ABOUT  
SALES BY PRODUCT NAME

Sales by Product Name

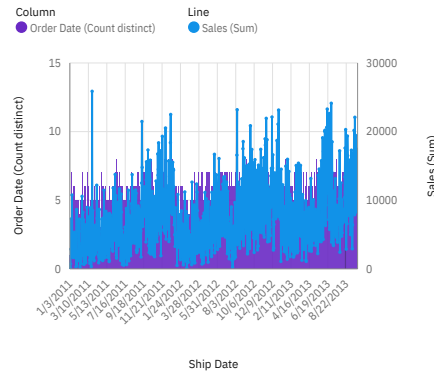


## THIS SLIDE REPRESENTS ABOUT SALES BY COUNTRY AND SALES BY ORDER DATE AND SHIP DATE

Sales by Country



Sales and Order Date by Ship Date



**THE END**

**THANK YOU**