

Manual Testing actiTIME

Project Based Experience Learning Program



PROJECT SUBMITTED:

Team leader :Yediri Tulasi
Team member: Ankamreddi Rajkumar
Team member: Gorli Hyma
Team member: Duri Durgaprasad

DECLARATION

I **Mr.DURI DURGAPRASAD** a student of A.M.A.L College Anakapalle Reg. No:- **720120105147** of the Department of B.sc(C.B.Z) here by declare that I have completed the Manadatory internship project on **MANUAL TESTING ACTITIME** in “**SOFTWARE TESTING AUTOMATION**” under the guidance of Dr.P.Sowjanya Department of ZOOLOGY in A.M.A.L. college anakapalle.

D. Durgaprasad
Signature

CERTIFICATE

This is to certify that Mr.DURI DURGAPRASAD
Reg. No:-720120105147 has completed his
internship project (6th semester) in APSCHE
(SmartBridge Long-Term Virtual internship program)
on MANUAL TESTING ACTITIME in **"SOFTWARE
TESTING AUTOMATION"** under my supervision as a
part partial fulfillment of the requirement for the
Degree in the stream of B.Sc. (C.B.Z),A.M.A.L.
College, Anakapalle.

This is accepted for evaluate

ENDORSEMENTS.

seal



[Signature]
PRINCIPAL
A.M.A.L. COLLEGE
ANAKAPALLE

P. Sowjanya
Faculty Guide

[Signature] 26/8/23
Head of the department

[Signature]
Principal
A.M.A.L. COLLEGE
ANAKAPALLE

ACKNOWLEDGEMENT

I would like to express my sincere thanks to Mrs. Dr.P.Sowjanya for her valuable guidance and support in completing my project.

I wish to express my gratitude to Smartbridge organization for giving me such a good idea by granting permission to do a project.

I wish my sincere thankfulness to my best biology H.O.D. professor Dr.M.Haribabu for giving best suggestion and support and giving ideas to do this internship project.

I would also express my gratitude towards our principal Dr.G.Jayababu for giving me this great opportunity to do a project on Smartbridge without his support and suggestion, this project would not have been completed.

I would like to express my gratitude towards our long term internship coordinator T.Niranjun Kumar for this encouragement and problem solving during the project.

I would like to express my thanks to my team members K.Jagadeesh Kumar, CH.Varaprasad, S.Durgaprasad help me in while doing project.

I extend my greatfull to our correspondent Mr.Dadi. Srinuvasrao and president K.S.N.Mangaraju for their support and heartfull completing the project.

D. Durgaprasad

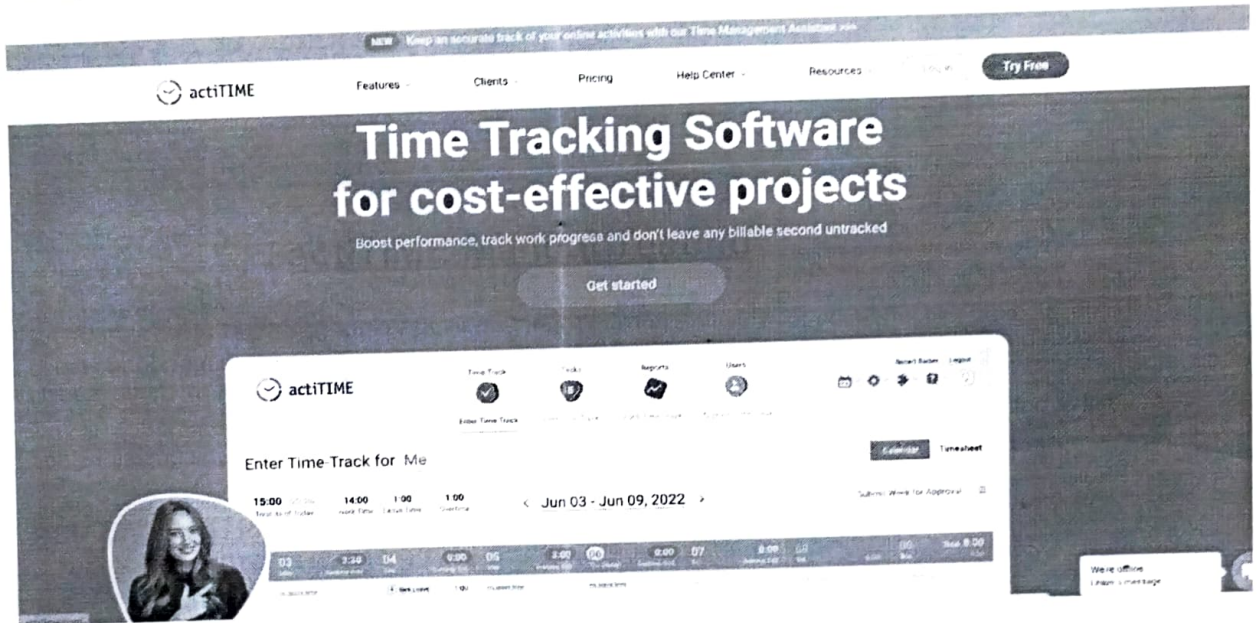
signature of student

actiTIME Manual Testing

actiTIME is a website deals with product for Time Tracking Software for cost-effective projects. actiTIME boosts performance, track work progress and don't leave any billable second untracked and records billable hours for a project resource for easy monitoring the work hours.

we can generate reports based on hours logged and also, we can integrate with other platforms like google calendar ,Zapier etc.

actiTIME HOME PAGE:



Link: <https://www.actitime.com>

Project Flow:

- User can register and use the actiTIME application for free for 30days
- User can register once and login using credentials and security code received to email provide at the time of registration
- User can chat with customer representative for any queries
- User can also generate reports from actiTIME application about logging hours

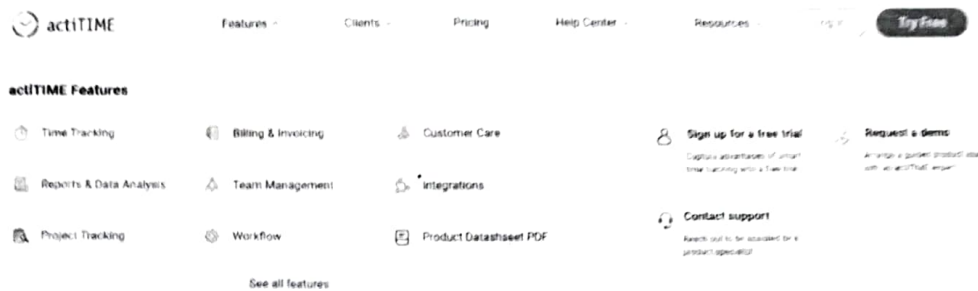
Modules Structure:

We have different modules in this all the modules are listed below,

- Features
 - Time Tracking
 - Billing & Invoicing
 - Customer Care
 - Reports & Data Analysis
 - Team Management
 - Integrations
 - Project Tracking
 - Workflow
 - Product Datasheet PDF
 - See all features link
- Clients
 - Architecture
 - Education
 - IT
 - Consulting
 - Engineering
 - Small Business
 - Design
 - Healthcare
 - Case studies
 - See all industries link
- Pricing
- Help Center
 - User Guide
 - FAQ
 - Admin Guide
 - How-to-Videos
 - API Guide
 - actiTIME Tips
- Resources
 - Guides by topic
 - Time Tracking
 - Project Costs
 - Guides by Industries
 - For Developers
 - For Architects
- Login
- Try for free

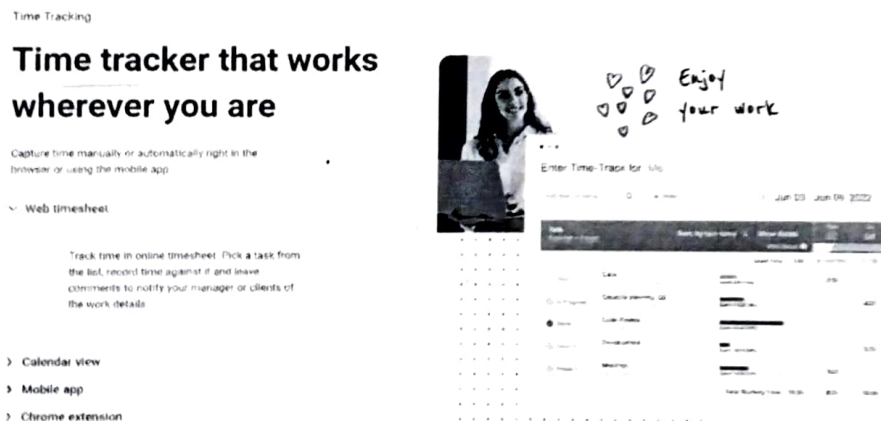
Milestone 1: Features Module

Activity 1: Features module is having some sub modules and it's a first module Gold Mine text verification in terms of color ,font ,spacing between words, design



Link: <https://www.actitime.com>

Activity 2: Time Tracking page text elements verification in terms of color ,font ,spacing between words, design, alignment



Activity 3: Verifying Start Using actiTIME button functionality and other text of page in terms of color ,font ,spacing between words, design and alignment

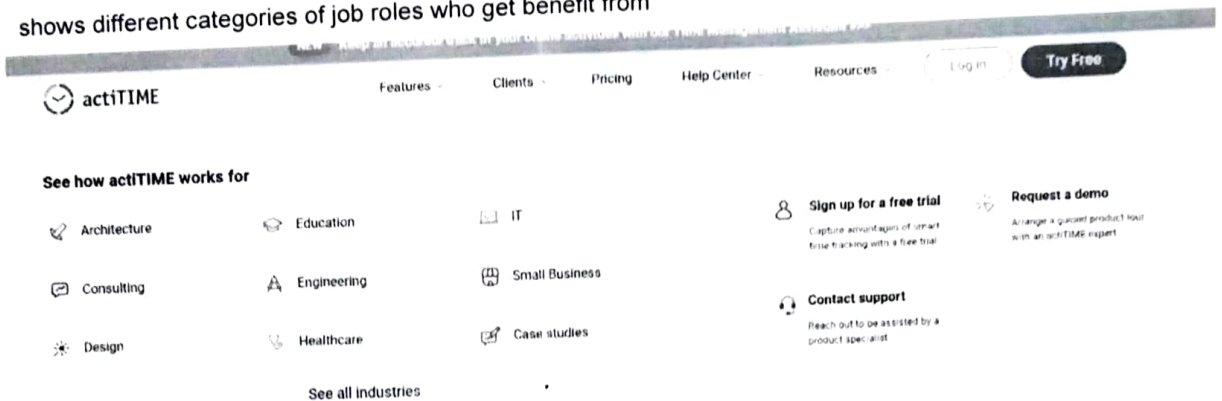
Ready to bring your business
to the next level?

Start Using actiTIME

Still not sure if actiTIME will make a good fit for your business?
Let us save your time with a 15 minute product tour

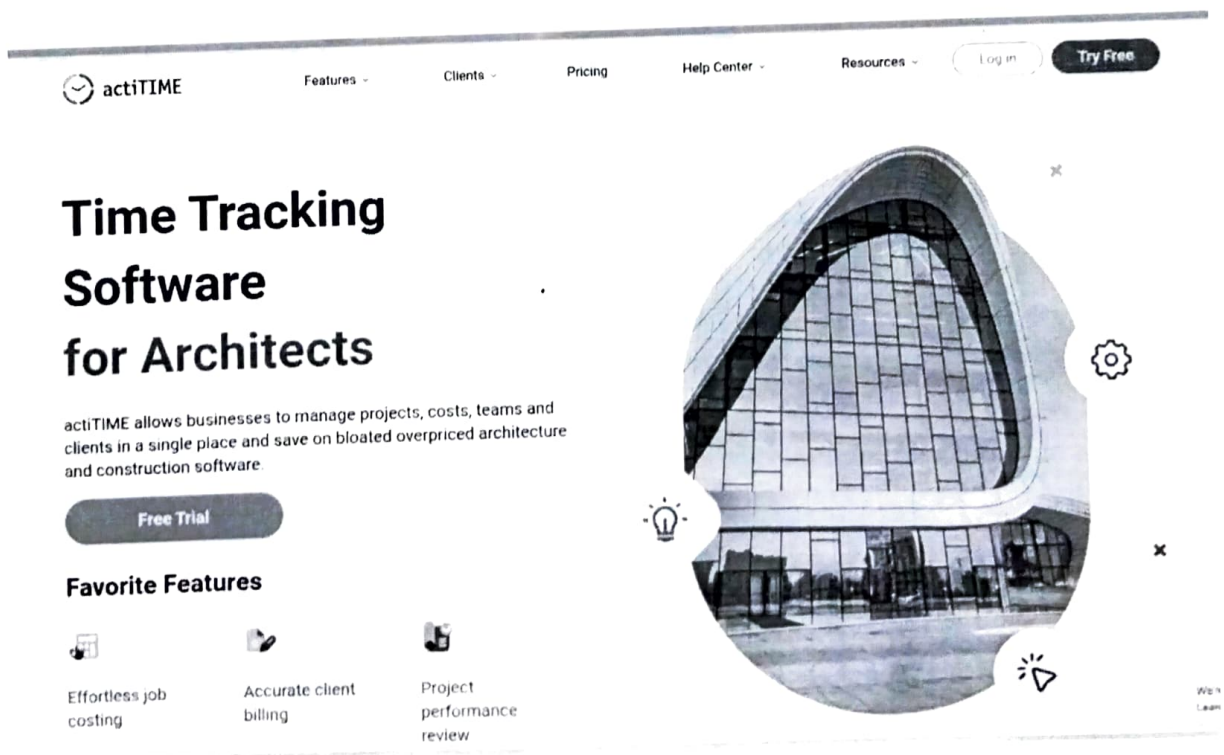
Milestone 2: Clients Module

Under Clients Module we have different clients for whom actiTIME application is suitable for and it also shows different categories of job roles who get benefit from



Link: <https://www.actitime.com/>

Activity 1: Verifying architects page functionality and text in terms of color ,font ,spacing between words, design and whole representation



Link: <https://www.actitime.com/testimonials/timesheet-for-architects>

Activity 1.1: Verifying Free trial button functionality and button in terms of color ,font ,spacing between words, design and alignment

Time Tracking for Developers



Tech companies value actiTIME for hands-off approach to time tracking and accurate data-based insights packed in a simple and clean interface.

Free Trial

Favorite Features



Milestone 3: Verifying Login page functionality

Activity 1: Verifying login page functionality and UI elements on the page




Link: <https://www.actitime.com/login-to-product>

Activity 1.1: Verifying user is able to enter email id and Rings sub modules like Popular Ring Types and all links are redirecting to pages or not and all links are clickable and having any tags beside to existing types



Link: <https://www.actitime.com/login-to-product>

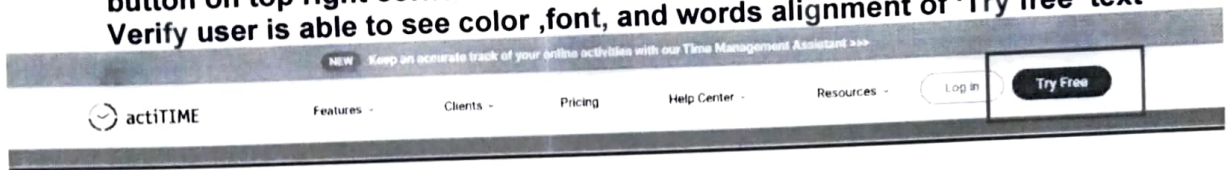
Activity 2: Verifying Send a code button functionality and behaviour of functionality when user entered email id and without entering email id



Link: <https://www.actitime.com/login-to-product>

Milestone 4: Verifying Try free button functionality

Activity 1: Verifying user is able to click on Try free button and able to see button on top right corner
Verify user is able to see color ,font, and words alignment of 'Try free' text



Link: <https://www.actitime.com/>

Activity 2: Verifying user is able to enter code received for registered email id and enter and continue functionality



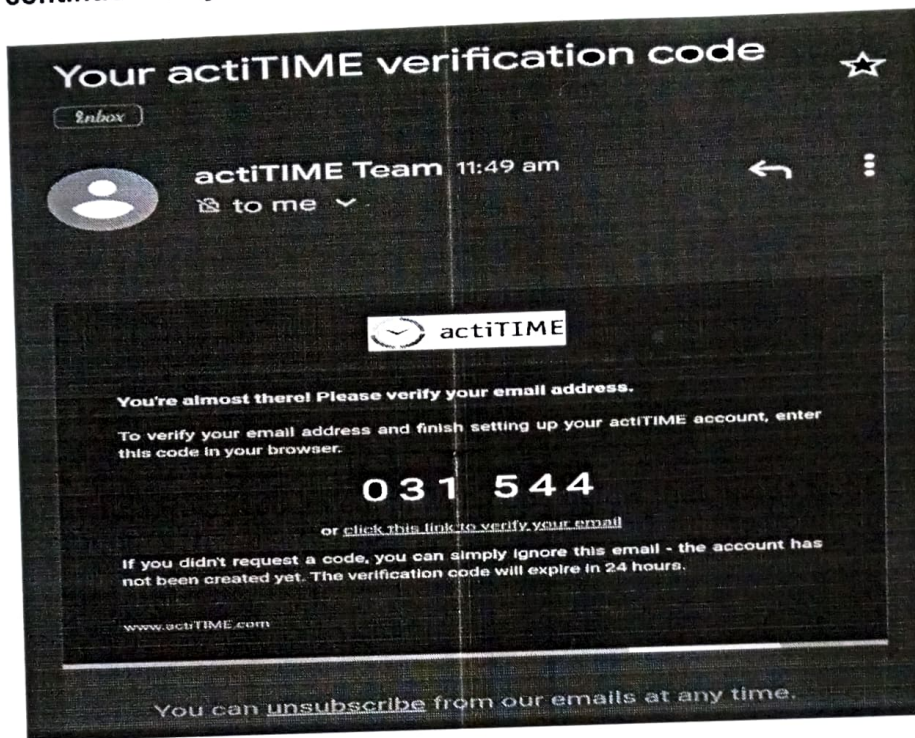
Please verify your email

A six-digit code has been sent to **raj कुमारankamreddi@gmail.com**
Keep this window open while you check your inbox, then enter the provided code below:

If you don't see the email, please check your spam folder. You can try again in 55s...

Link: <https://www.actitime.com/login-to-product/check-email>

Activity 3: Received an email with code below that needs to be entered and continue verify user is able to enter code and able to continue



Milestone 5: Verifying Time tracker page functionality

Activity 1: Verifying user is able to enter time for a selected week and verify text color, font, and words alignment


The screenshot shows the actiTIME web application. The top navigation bar includes the actiTIME logo, a search bar, and several icons for Time-Track, Tasks, Reports, and Users. Below the navigation bar, there's a section titled "Enter Time-Track for Me" with a date range selector set to "Jul 03 - Jul 09, 2023". The main content area displays a table with columns for tasks and dates. The tasks listed are "Calls" and "Team meetings". The table shows time tracking data for each day, including "Total Leave Time", "Total Working Time", and "Total as of Today".

Task	Mon	Tue	Wed (Today)	Thu	Fri	Sat	Sun	Weekend
Calls	0.00	0.00	9.00	0.00	0.00	0.00	0.00	0.00
Team meetings	0.00	0.00	0.00	0.00	0.00	0.00	0.00	0.00
Total Working Time	0.00	0.00	9.00	0.00	0.00	0.00	0.00	0.00
Total as of Today	9.00	9.00	0.00	0.00	0.00	0.00	0.00	0.00
Overtime	1.00	1.00	0.00	0.00	0.00	0.00	0.00	0.00

Link: <https://online.actitime.com/simha/timetrack/enter.do>

Activity 2: Verifying user able to enter any activity name and able to select suggested list and click on "+" symbol to add to time tracker for that week

Enter Time-Track for Me

call × 

Calls (already added)
Our company / Accounting

Calls
Our company / Sales

Calls with Team and Manager
Our company / Management

Team meetings
Big Bang Compa... / Flight operations

In Progress - No estimate

 In Progress -





Link: <https://online.actitime.com/simha/timetrack/enter.do>


Activity 3: Verifying user able to change status of the tasks like New, Planning, In Progress, Review etc..


Change status

OPEN TASKS


✓  New


 Planning


 In Progress


 Review

COMPLETED TASKS


 Done

 Won't do

 New -

 In Progress -

Me



Calls
Our company / Accounting

Team meetings
Big Bang Compa... / Flight operation

Link: <https://online.actitime.com/simha/timetrack/enter.do>

Final Testing Areas:

1. Test the Home page elements color, font, alignment, design
2. Test the Login, Try Free button functionalities
3. Test the login functionality with valid& invalid code
4. Test user is able to search activity with global search and add
5. Test user is able to enter time in hours in week/day wise
6. Test user is able to switch between calendar & Timesheet
7. Test user can change weeks
8. Test user can track time&Tasks
9. Test user can change status of any existing task
10. Test user can change settings any point of time