

FILTER PANEL

Outlet Location Type
All

Outlet Size
All

Item Type
All

\$1.20M
TOTAL SALES



\$141

AVG SALES



8523

NO OF ITEMS

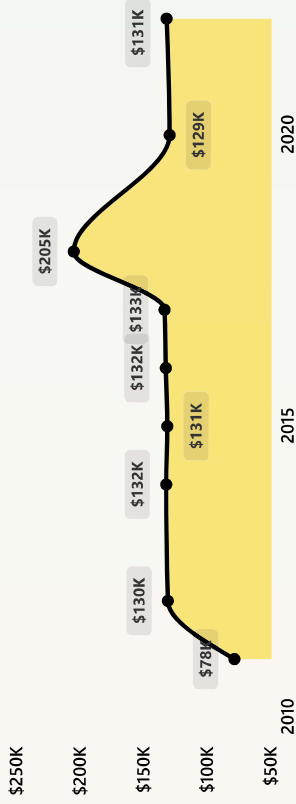


3.9

AVG RATING

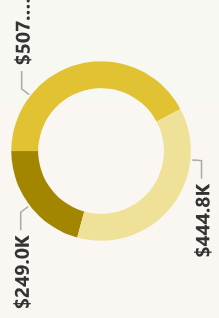


OUTLET ESTABLISHMENT



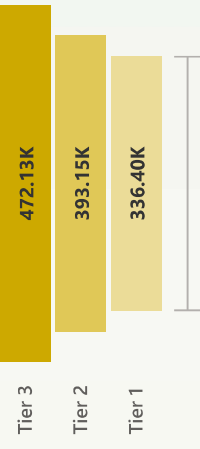
OUTLET SIZE

Medium Small High



OUTLET LOCATION

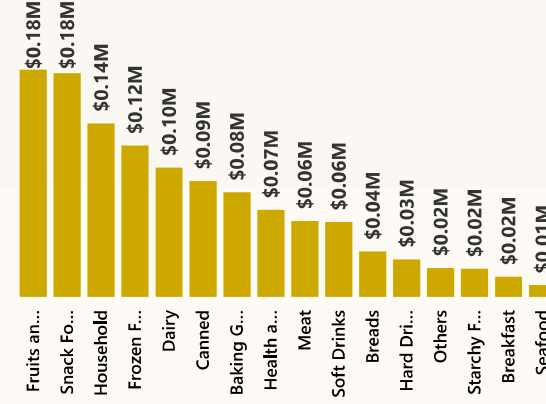
100%



OUTLET TYPE

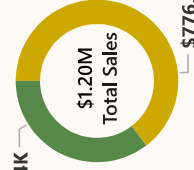
Outlet Type	Total Sales	No of Items	Avg Sales	Avg Rating	Item Visibility
Grocery Store	\$151.94K	1083	\$140	3.93	113.57
Supermarket Type1	\$787.55K	5577	\$141	3.92	338.65
Supermarket Type2	\$131.48K	928	\$142	3.93	56.62
Supermarket Type3	\$130.71K	935	\$140	3.91	54.80

ITEM TYPE



FAT CONTENT

Low Fat Regular



FAT BY OUTLET

Low Fat Regular

