

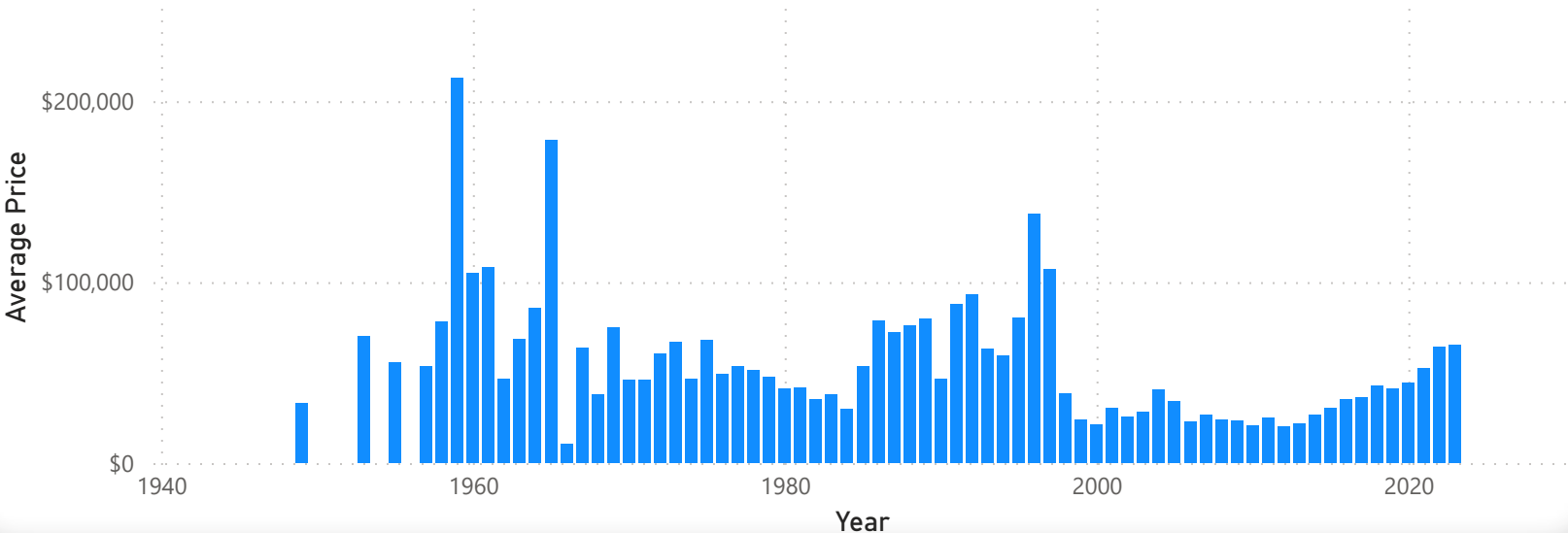
Feb. 2023 Market Analysis from Cars.com

Car Make Year

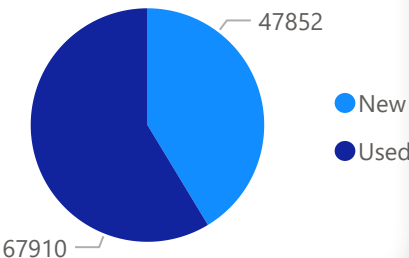
1949

2023

Average Price by Car Make Year



New Versus Used Cars



115,762

Cars Analyzed

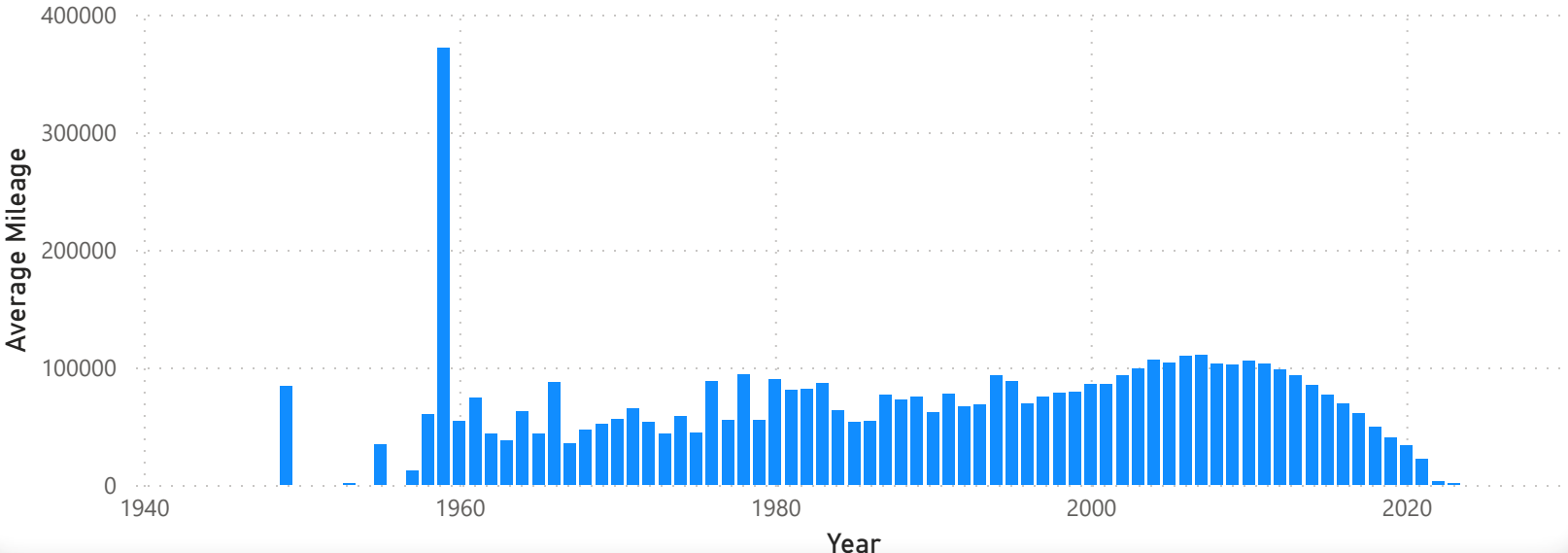
Make

- ☐ Select all
- ☐ Acura
- ☐ BMW
- ☐ Chevrolet
- ☐ Dodge
- ☐ Ford
- ☐ Hyundai
- ☐ INFINITI
- ☐ Lexus
- ☐ Mercedes-Benz
- ☐ Porsche
- ☐ Tesla
- ☐ Toyota
- ☐ Volkswagen

2023 New Average Car Price

Make	Average Price
Mercedes-Benz	\$104,448.70
Porsche	\$87,548.25
BMW	\$84,864.02
INFINITI	\$63,926.16
Ford	\$61,314.82
Lexus	\$59,351.77
Chevrolet	\$57,029.41
Dodge	\$52,693.11
Acura	\$51,843.88
Toyota	\$46,679.29
Volkswagen	\$41,845.79
Hyundai	\$38,834.04
Total	\$64,995.41

Average Mileage by Car Make Year

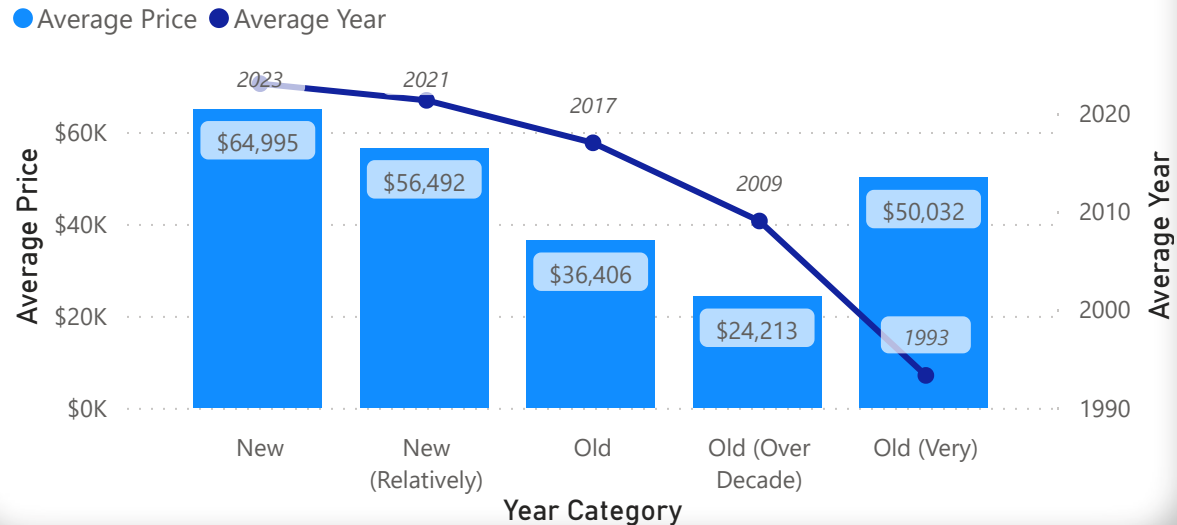


Feb. 2023 Market Analysis from Cars.com: Category View

Make

- ☐ Select all
- ☐ Acura
- ☐ BMW
- ☐ Chevrolet
- ☐ Dodge
- ☐ Ford
- ☐ Hyundai
- ☐ INFINITI
- ☐ Lexus
- ☐ Mercedes-Benz
- ☐ Porsche
- ☐ Tesla
- ☐ Toyota
- ☐ Volkswagen

Average Price and Mileage by Year Category



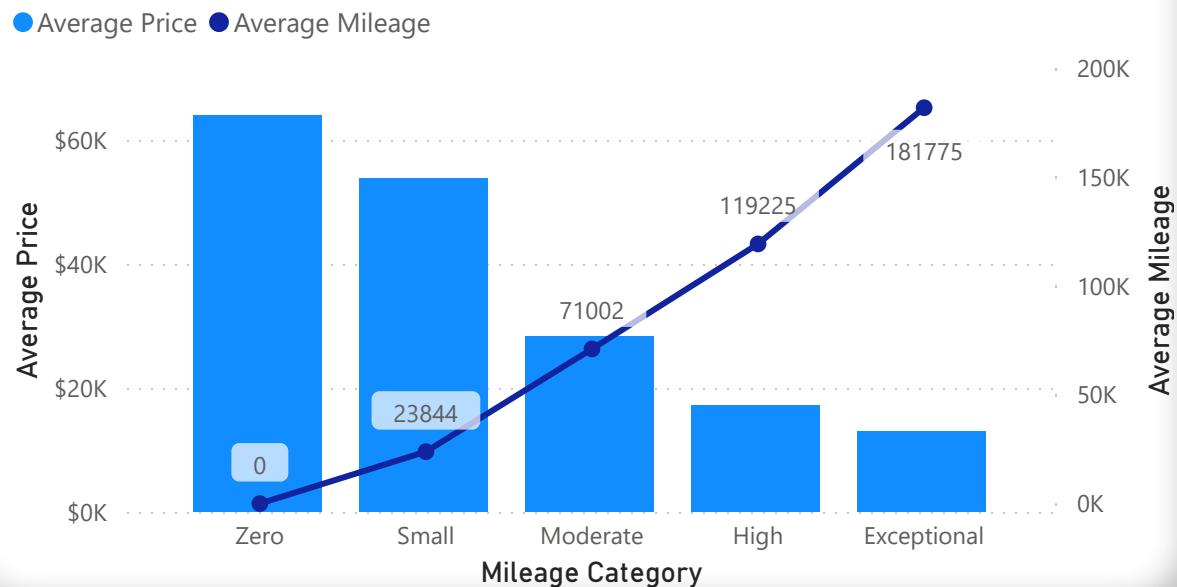
Year Category Notes

- New: Made 2023, status is new, mileage is 0
- New (Relatively): Made 2020 or after, mileage > 0
- Old: Made 2013 or after
- Old (Over Decade): Made 2003 or after
- Old (Very): Made older than 2003

Year Category

New	New (Relatively)	Old	Old (Over Decade)	Old (Very)
-----	------------------	-----	-------------------	------------

Average Price and Year by Mileage Category



Mileage Category Notes

- Zero: Mileage is 0
- Small: Mileage is 50000 or less
- Moderate: Mileage is 100,000 or less
- High: Mileage is 150,000 or less
- Exceptional: Mileage is greater than 150,000

Mileage Category

Zero	Small	Moderate	High	Exceptional
------	-------	----------	------	-------------