



LOW FIDELITY MOCK UP

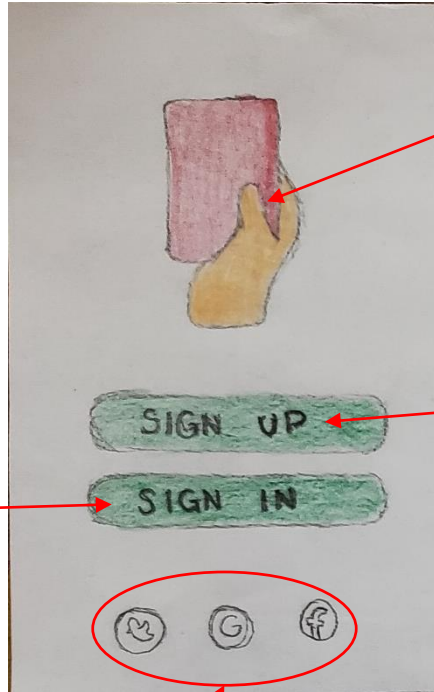
UNIT 1

PROFESSOR:

Roberto Aguirre Rodríguez

STUDENT:

Francisco Alonso Corona Villalba



Hit the 'SIGN IN' button and get back into the action. Effortless access for our returning players, ensuring you never miss a moment on the field.

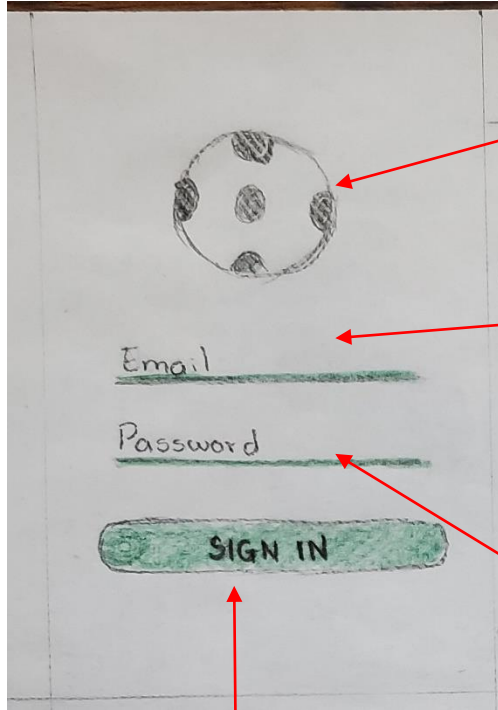
Incorporating connectivity with popular social media platforms, the application features recognizable icons representing Twitter, Google, and Facebook. This functionality enables users to effortlessly log in using their preferred social media accounts, fostering a convenient and versatile login experience.

The bold hand holding a red card symbolizes the authority and excitement of football refereeing, setting the tone for your football-centric experience.

The prominent 'SIGN UP' button, spanning 80-85% of the screen width, invites you to join our community with a single tap. Easy, quick, and hassle-free.

1st screen

The initial interface upon launching the application presents a visually striking composition centered around the emblematic logo, portraying a hand holding a red card. This carefully crafted visual serves as a powerful introduction, embodying the authority and excitement synonymous with football refereeing. Positioned beneath this emblem is a prominently displayed 'SIGN UP' button, spanning 80-85% of the screen width, inviting prospective users to seamlessly embark on their journey within the application. Adjacent to it, the 'SIGN IN' button caters to returning users, offering swift access to familiar features. Further enhancing the user experience, three circular icons representing Twitter, Google, and Facebook are strategically placed, providing convenient social media login options. This cohesive design ensures that users are greeted with a clear and intuitive entry point, setting the stage for a streamlined and engaging interaction with the application.



This visual element not only adds a thematic touch but also reinforces the app's dedication to the world of football.

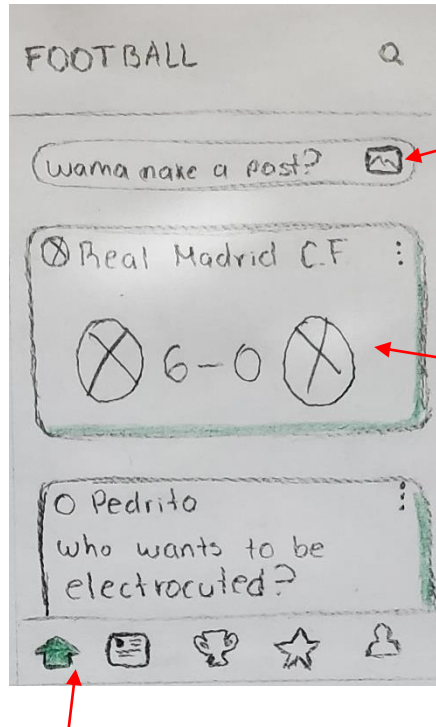
The interface features a well-defined input field dedicated to capturing user email information. This component serves as a user-friendly portal, facilitating the entry of essential login credentials.

Positioned identically below the email input, the second input field is dedicated to password entry. This symmetrical design ensures a consistent and intuitive layout, allowing users to securely input their login credentials.

Aligning with the overarching design language, a sleek 'SIGN IN' button is strategically placed below the input fields. This button, marked with clarity and simplicity, serves as the gateway for users to initiate the login process.

2nd Screen

The login screen of the application seamlessly combines aesthetic appeal with functionality. Centered around a striking football image, the interface exudes a thematic connection to the sport. Beneath this visual centerpiece, meticulously arranged input fields for email and password provide a straightforward means for users to input their login information. The uniformity in design extends to the 'SIGN IN' button, positioned below the input fields, offering a cohesive and intuitive login experience. Collectively, the elements on this screen harmonize to create a visually engaging and user-friendly gateway, ensuring a smooth entry into the application.



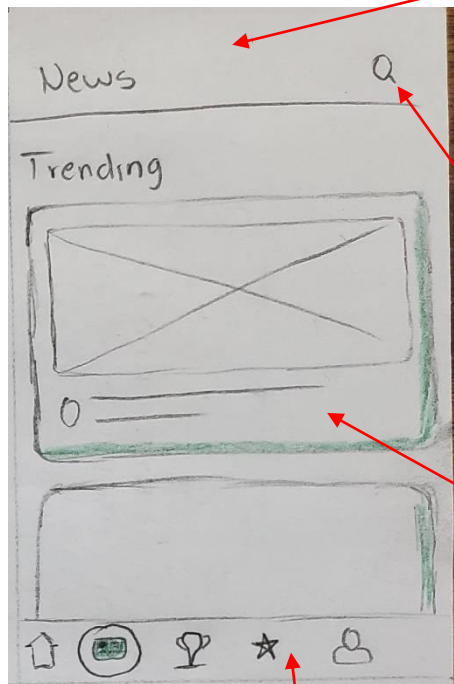
Directly below the application name bar, an input field presents the engaging query 'WANNA MAKE A POST?,' accompanied by a gallery icon. This interactive feature prompts users to share their thoughts, images, and videos, fostering a dynamic forum environment where individuals and teams can interact within the football community.

At the center of the screen, a visually appealing card encapsulates a team's post. This card format efficiently organizes and presents team-related content, such as match results, videos, and images. Users can easily scroll through posts to stay updated on their followed teams' activities within the football community.

Positioned at the bottom of the interface, a navigation bar hosts five distinct icons, with the selected icon denoted by a house symbol. This indicates the user's current location within the application, emphasizing the home screen as the starting point for navigation.

3rd Screen

The forum interface encapsulates the essence of community interaction within the 'FOOTBALL' application. A dedicated name bar prominently displays the app's identity, flanked by essential search and posting features. The dynamic input field invites users to contribute to the forum, while the navbar at the bottom ensures effortless navigation. The central card format elegantly showcases a team's post, offering users a visually engaging and intuitive platform to connect, share, and stay informed about their favorite teams within the football community.



Dominating the top of the interface, the name bar undergoes a transformation, now prominently displaying 'NEWS' to signify the section's focus. This design alteration serves as a clear indicator that users have entered the dedicated news segment of the application.


Continuing the user-friendly design, the top bar retains the familiar search icon, complemented by an input field. This allows users to efficiently explore news topics within the application, ensuring a seamless and intuitive search experience.

Occupying the central space of the screen, visually captivating cards showcase trending news articles. Each card features a prominent image, capturing attention and providing a snapshot of the news. Below the image, a concise title teases the content, enticing users to explore further. To delve into the full article, users simply need to tap on the respective news card.

Situated at the bottom, the navbar retains its position, with the newspaper icon selected this time. This emphasizes the user's current location within the application—specifically, the news section. The navbar continues to facilitate easy navigation within the app.

4th Screen

The news section of the application transforms the interface to emphasize current and trending topics. The top bar boldly declares 'NEWS,' setting the stage for a curated news experience. Beneath it, the familiar search icon and input field ensure accessibility. The navbar at the bottom now spotlights the newspaper icon, denoting the current news section. Centered on the screen, visually striking cards present users with captivating images and succinct titles, inviting them to explore and engage with the latest developments in the football world. The design seamlessly integrates functionality with aesthetic appeal, creating an immersive news-reading experience.




Persisting at the top of the interface, the name bar proudly displays 'FOOTBALL,' maintaining consistency across sections. Adjacent to it, the search icon serves as a navigational tool, enabling users to explore and search for specific competitions within the application.

Arranged neatly on the screen, each competition is elegantly presented in its own card format. The card prominently features the name of the competition, providing users with a quick overview. This organized layout allows users to easily explore and select competitions of interest.

Highlighted by the selected trophy icon in the navbar, this screen unfolds the diverse world of football competitions. Positioned at the bottom, the navbar now signifies the user's entry into the competitions section, making it easy to navigate and explore various tournaments.

5th Screen

Dedicated to the exploration of football competitions, this screen maintains the 'FOOTBALL' identity at the top, accompanied by the familiar search icon for effortless navigation. The selected trophy icon in the navbar signifies the user's focus on exploring tournaments. Below, a series of elegantly designed cards present various competitions, each card bearing the name of its respective tournament. This well-structured layout ensures a user-friendly experience, allowing enthusiasts to seamlessly navigate and discover the diverse world of football competitions within the application.



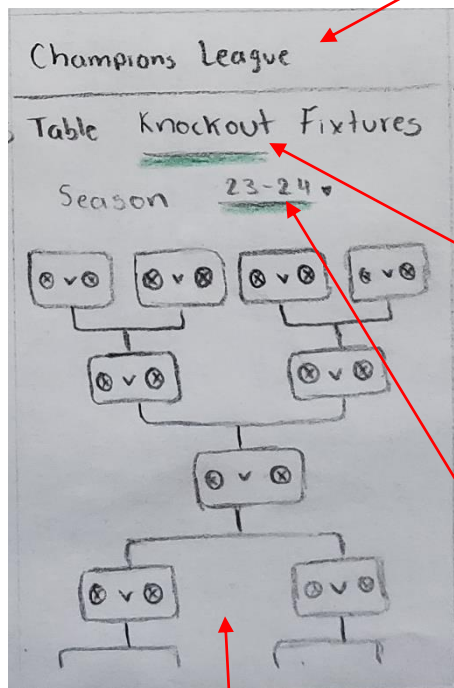
Occupying the topmost section of the interface, the name bar undergoes a dynamic shift, replacing 'FOOTBALL' with the specific competition's name—in this case, 'CHAMPIONS LEAGUE.' This alteration provides users with a clear indication of their current focus on a particular football competition.

Directly beneath the competition name, three horizontal options—'TABLE,' 'KNOCKOUT,' and 'FIXTURES'—are presented. To emphasize the current focus, the term 'TABLE' is underlined, indicating that users are currently exploring the competition's group stage results.

Positioned below the options, a series of cards display detailed information for each group in the Champions League. Each card encapsulates the four teams within a group, providing a comprehensive view of their standings and performance in the tournament. This layout ensures users can easily access and navigate through group stage results.

6th Screen

Tailored to the specific competition, the screen showcases a dynamic name bar, replacing 'FOOTBALL' with the selected competition—'CHAMPIONS LEAGUE.' Directly below, a set of horizontal options—'TABLE,' 'KNOCKOUT,' and 'FIXTURES'—offer users versatile access to different aspects of the competition. The underlined term 'TABLE' indicates the current focus on group stage results. Beneath these options, visually appealing cards present detailed information about each group, allowing users to explore and stay informed about the performance of teams in the Champions League. The intentional omission of the lower navbar maximizes screen real estate, ensuring an immersive and content-rich viewing experience.



Dominating the top of the interface, the name bar steadfastly maintains the identity of the selected competition—'CHAMPIONS LEAGUE.' This ensures users remain oriented within the context of the tournament.

Beneath the competition name, a series of horizontal options—'TABLE,' 'KNOCKOUT,' and 'FIXTURES'—are displayed. The term 'KNOCKOUT' is underscored, signifying the current focus on the knockout stage of the competition.

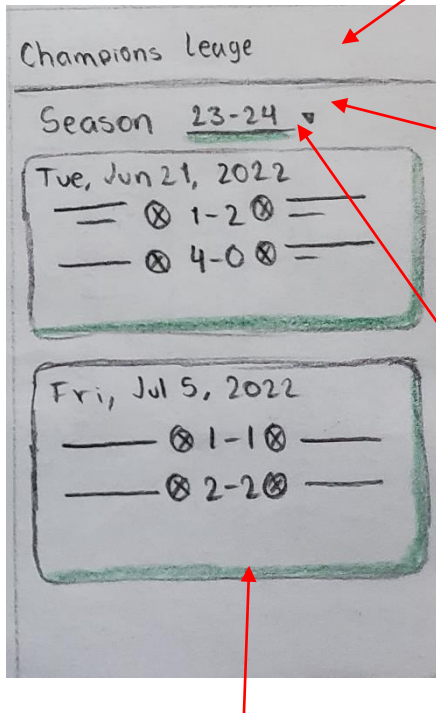
Below the options, a dedicated section labeled 'SEASON' features a toggle list. This intuitive interface allows users to effortlessly navigate between different competition seasons. In this example, the toggle is set to the '23-24' season, enabling users to view the knockout stage results for that specific period.

Further down the screen, a visually organized display showcases the knockout stage brackets. Starting from the round of 16 and progressing to the final, each bracket outlines the direct matchups between teams. The shields of the participating teams, along with the overall results, provide users with a comprehensive view of the competition's knockout stage.

7th Screen

Designed for enthusiasts following the knockout stage of the Champions League, this screen maintains the 'CHAMPIONS LEAGUE' identity in the top bar. Below, the horizontal options—'TABLE,' 'KNOCKOUT,' and 'FIXTURES'—highlight 'KNOCKOUT,' signaling the current viewing focus. The 'SEASON' section, accompanied by a toggle list, enables users to explore different competition seasons. In this instance, the '23-24' season is selected. The subsequent display presents the knockout stage brackets, featuring team shields and overall results for each matchup, providing users with a detailed and engaging view of the competition's decisive phase.

Elevating the competition's identity, the top bar continues to showcase the competition name—'CHAMPIONS LEAGUE.' This ensures users maintain context while navigating the fixtures section.



Beneath the competition name, the horizontal options—'TABLE,' 'KNOCKOUT,' and 'FIXTURES'—are presented. The 'FIXTURES' option is highlighted, indicating the current focus on upcoming and past matches within the competition.

Directly below the options, the 'SEASON' selection persists, accompanied by a toggle list. This feature allows users to seamlessly switch between different competition seasons, ensuring flexibility in exploring past and future fixtures. Users can choose their preferred season to view the respective matchups

Further down the screen, a series of visually organized cards display fixture details. Each card features the date at the top, for example, 'Tue, Jun 21, 2022.' Below this, the card outlines the matchups with team names, shields, and result information. In cases where the match is yet to be played, the card provides the scheduled time instead of result details. This format ensures a clear presentation of past and upcoming fixtures.

8th Screen

Dedicated to exploring fixtures within the Champions League, this screen maintains a clean and focused interface. The 'CHAMPIONS LEAGUE' name remains prominent in the top bar, providing users with constant orientation. Below, the 'FIXTURES' option is selected, emphasizing the current focus on match details. The 'SEASON' selection, supported by a toggle list, enables users to navigate between different competition seasons. The subsequent display showcases fixture cards, each highlighting a specific date and detailing past or upcoming matches with team names, shields, and result information. This structured presentation ensures users can easily access and stay informed about the fixture schedule for their chosen season.