

Navigation


● Home


● Action

● Detail


HR Dashboard
Full Insight

Total Employees
1,470

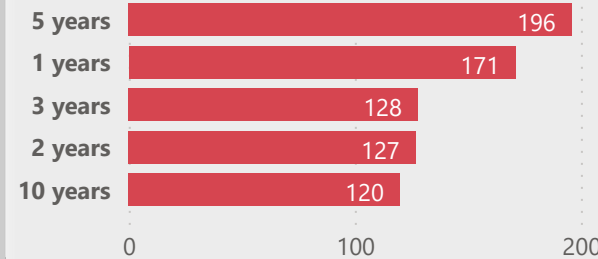
Male

882
60%

Male

588
40%

Due for promotion
72
4.9%

Not due
1398
95.1%

Service Year



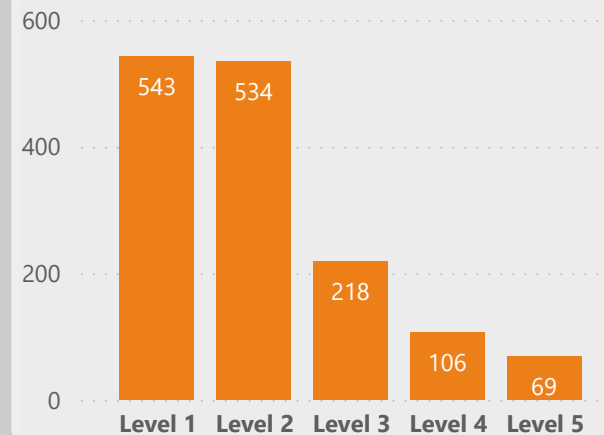
On service

1,353
92.0%

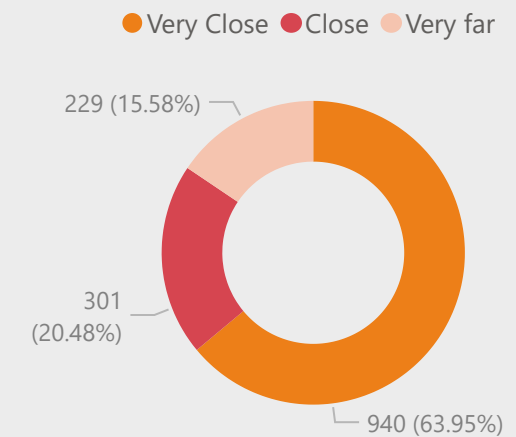
Retrench

117
8.0%

Total Emp by Job Levels



Total Emp by Distance Status





Navigation

Home

Action

Detail

HR Dashboard

Full Insight

Total Employees

1,470



Male

882
60%



Male

588
40%

Employee name Due for promotion

Adelaide L Harrop	1
Aiko Blossom	1
Alexis Q Grose	1
Aliza X Sammons	1
America V Lobel	1
Amiee Z Chaffins	1
Andrew Detweiler	1
Brendon E Mone	1
Buck H Rancourt	1
Candelaria Zajicek	1
Carlotta T Ryles	1
Carmelia E Bergeron	1
Carolyn T Loya	1
Carolynn V Moynihan	1
Cecily D Houser	1
Celine Baskin	1
Christie Rodger	1
Clemente S Wiechmann	1

Total 72

Employee name Will be retrenched

Adalberto W Creek	1
Adelaide L Harrop	1
Alexis Q Grose	1
Allyn O Farrior	1
America V Lobel	1
Amiee Z Chaffins	1
Andrew Detweiler	1
Asa E Kunze	1
August C Navarette	1
Bell N Molinaro	1
Bennie E Manfredi	1
Benny S Brinker	1
Bernie M Kish	1
Brendon E Mone	1
Bridget D Spadaro	1
Buck H Rancourt	1
Cameron A Chamberland	1
Candelaria Q Zajicek	1

Total 117

Those are the set
of employees that
would either need
to be promoted
or retired



Navigation

- Home
- Action
- Detail

HR Dashboard

Full Insight

Total Employees

1,470

Male

882

60%

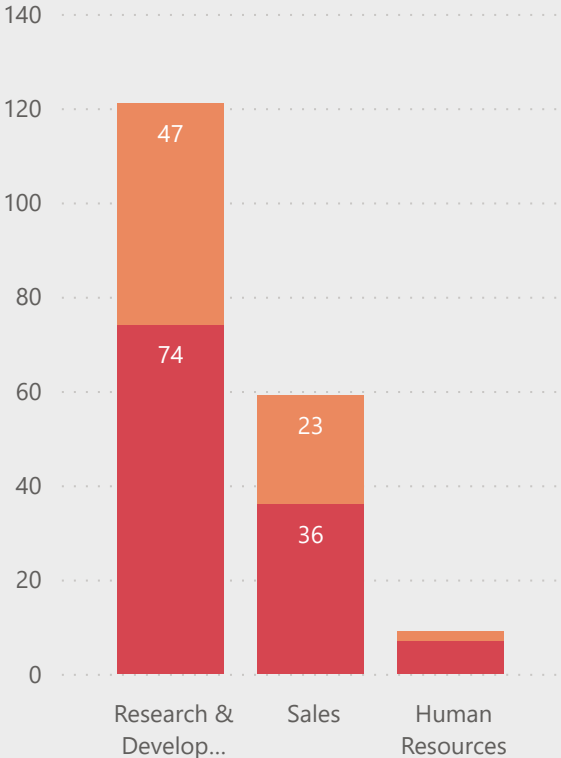
Male

588

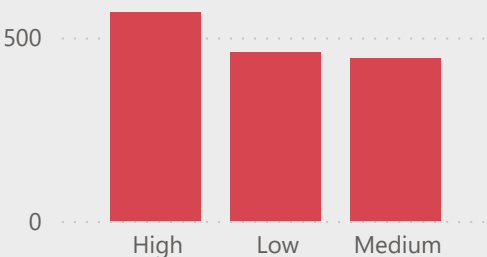
40%

Will be retrenched and Due for promotion by Department

Will be retrenched Due for promotion

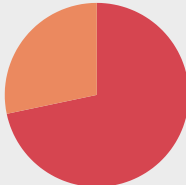


Total Emp by Job Satisfaction



Total Emp by OverTime

No Yes



High Rated

84.63%

Low Rated

15.37%

JobRole	Total Emp	Will be retrenched	Due for promotion
Healthcare Representative	131	13	16
Human Resources	52	1	
Laboratory Technician	259	5	3
Manager	102	44	22
Manufacturing Director	145	9	4
Research Director	80	20	8
Research Scientist	292	5	3
Sales Executive	326	20	16
Total	1,470	117	72