

Credit Card Transaction Report

Week_Start_Date

All

High

30M

Mid

16M

Low

11M

Revenue

56.52M

Transaction
Amount

45.53M

Transaction
Count

667.23K

Intrest

7.98M

Q4

Q1

Q2

Q3

M

31M

F

26M

Card_Category	Sum of Revenue	Sum of Total_Trans_Amt	Sum of Interest_Earned
Blue	47188612	37840749	6614173
Gold	2533682	2091362	384755
Platinum	1135608	953314	161629
Silver	5659109	4647596	821923
Total	56517011	45533021	7982480

Sum of Revenue by Use Chip

Swipe

36M

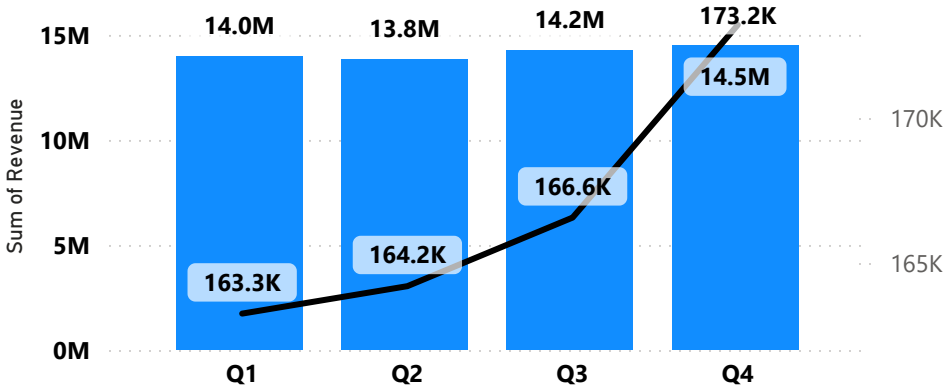
Chip

17M

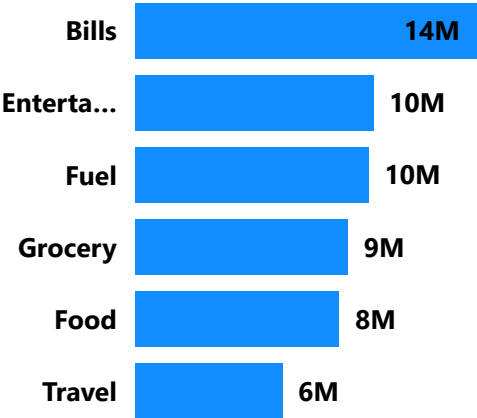
Online

4M

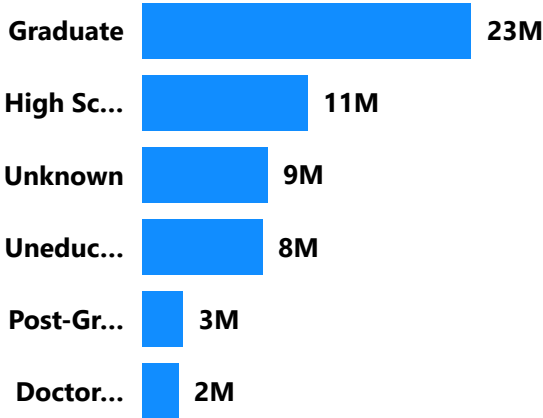
QTR Revenue and Total Trans count



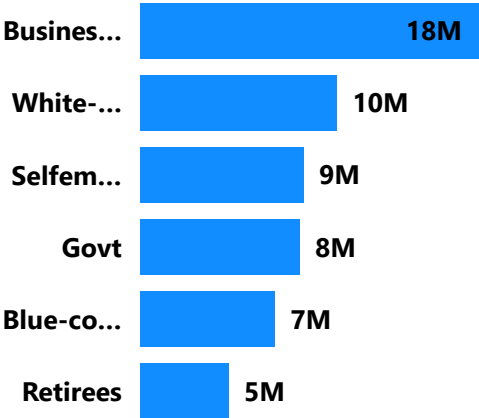
Sum of Revenue by Exp Type



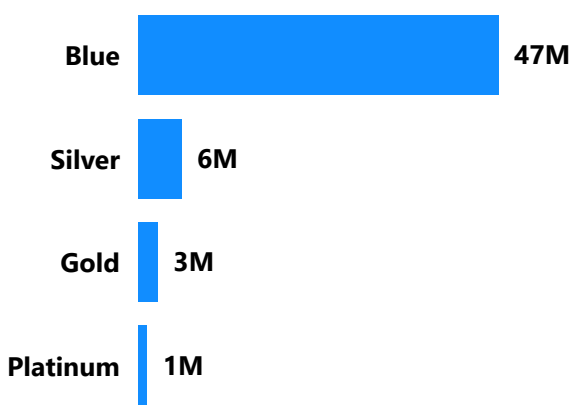
Sum of Revenue by Education_Level



Sum of Revenue by Customer_Job



Sum of Revenue by Card_Category



Credit Card Customer Report

Week_Start_Date

All

High

30M

Mid

16M

Low

11M

Revenue

56.52M

Income

587.60M

Transaction
Count

667.23K

Customer
Satisfaction

3.19

Q4

Q1

Q2

Q3

M

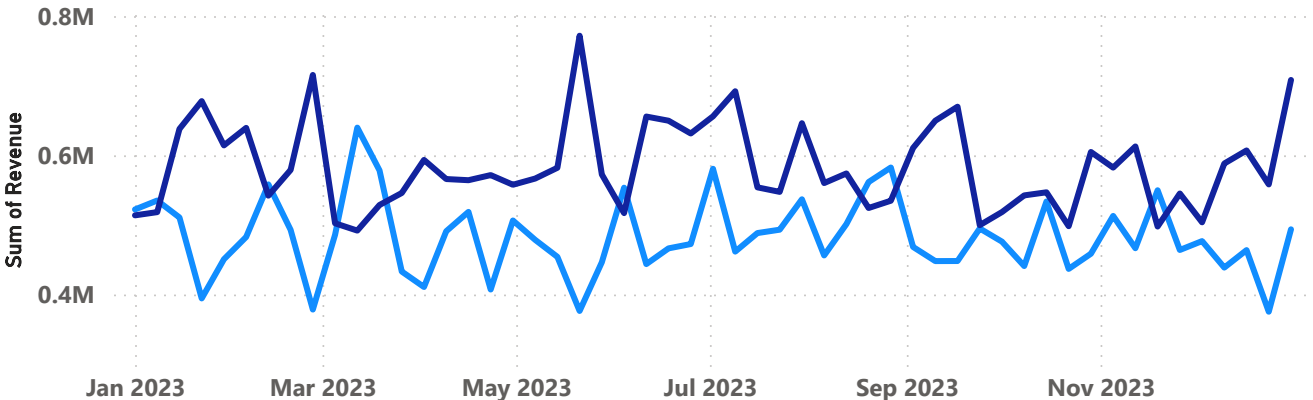
31M

F

26M

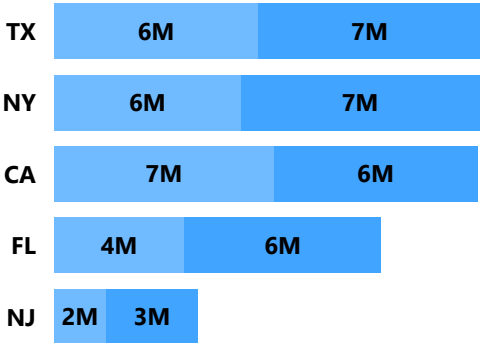
Revenue By Months

Gender ● F ● M



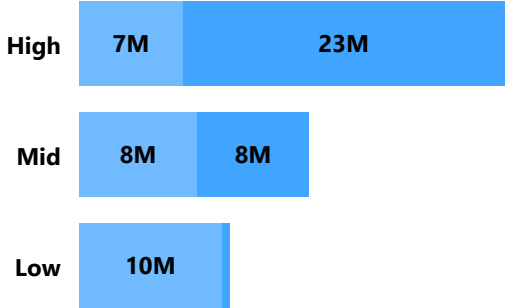
Top 5 States

Gender ● F ● M



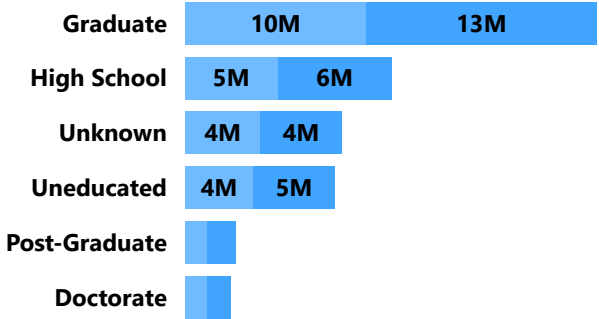
Revenue by Income

Gender ● F ● M



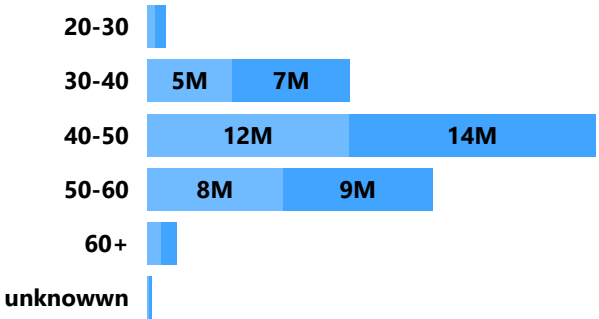
Revenue by Education

Gender ● F ● M



Revenue by AgeGroup and Gender

Gender ● F ● M



Customer_Job Sum of Income Sum of Revenue Sum of Interest_Earned

Blue-collar	73516911	7040606	967751
Businessman	190350431	17697472	2584604
Govt	90834727	8335534	1182231
Retirees	49619308	4617448	641692
Selfemployed	77659931	8542826	1141510
White-collar	105618475	10283124	1464691
Total	587599783	56517011	7982480