

# HR ATTRITION DASHBOARD

Page 1

Page 2

Page 3

Page 4

Page 5

The demographic report on **Page 2** provides a summary of employee statistics, encompassing age groups, gender, distance from home, and marital status. This analysis offers valuable insights into workforce diversity and community patterns, empowering informed decision-making processes.

## DEMOGRAPHICS

The Turnover Analysis II report on **Page 4** consolidates employee data, highlighting attrition rates across job levels, overtime performance ratings, monthly income statistics, and attrition income levels. This comprehensive data provides valuable insights for crafting effective HR strategies and making informed decisions.

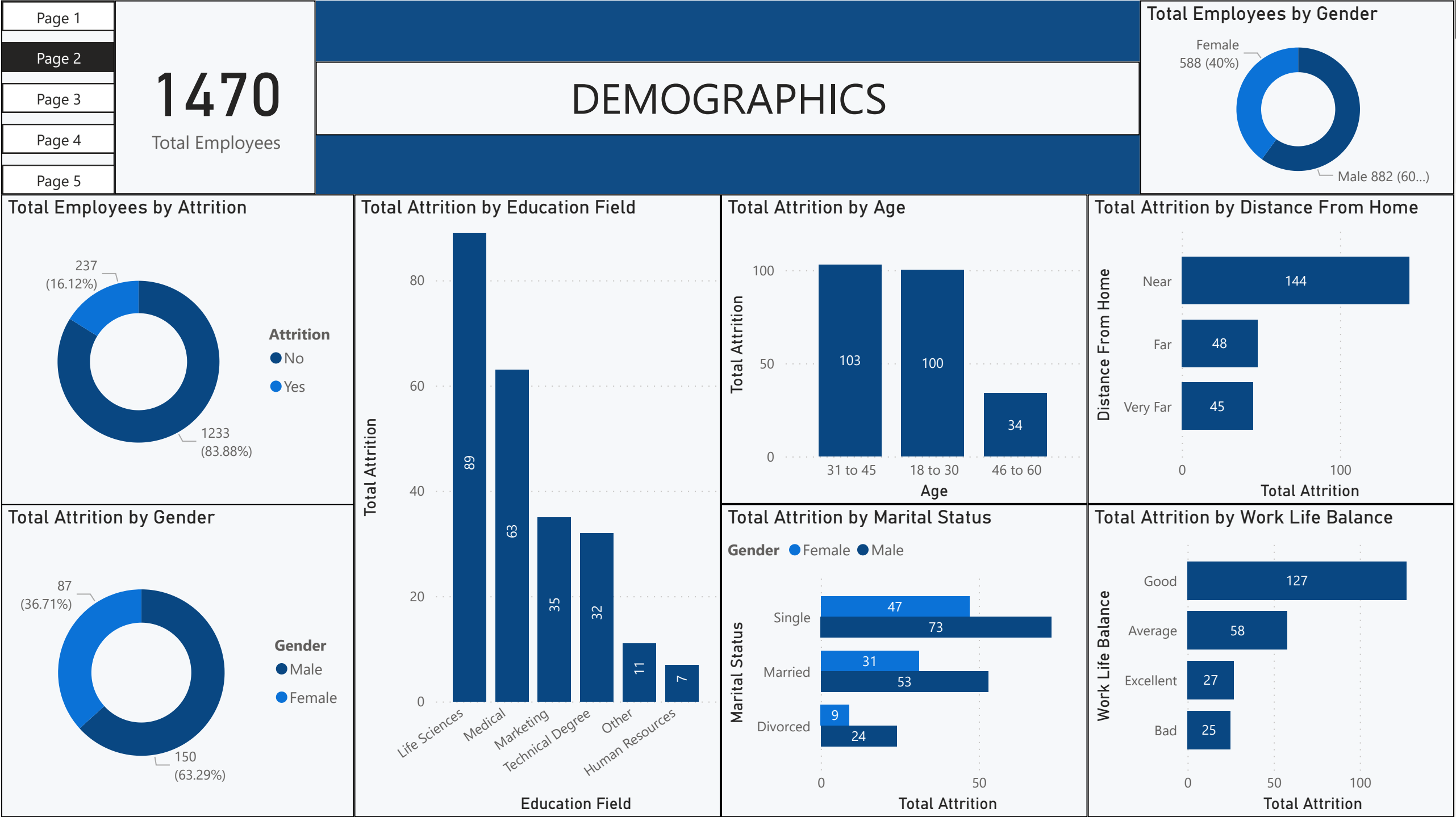
## TURNOVER ANALYSIS II

The Turnover Analysis I report on **Page 3** offers detailed insights into employee attrition. It includes data on departures by department, job roles affected, the impact of business travel, and the total years employees have spent in their current roles. This information is valuable for enhancing workforce management and designing effective retention strategies.

## TURNOVER ANALYSIS I

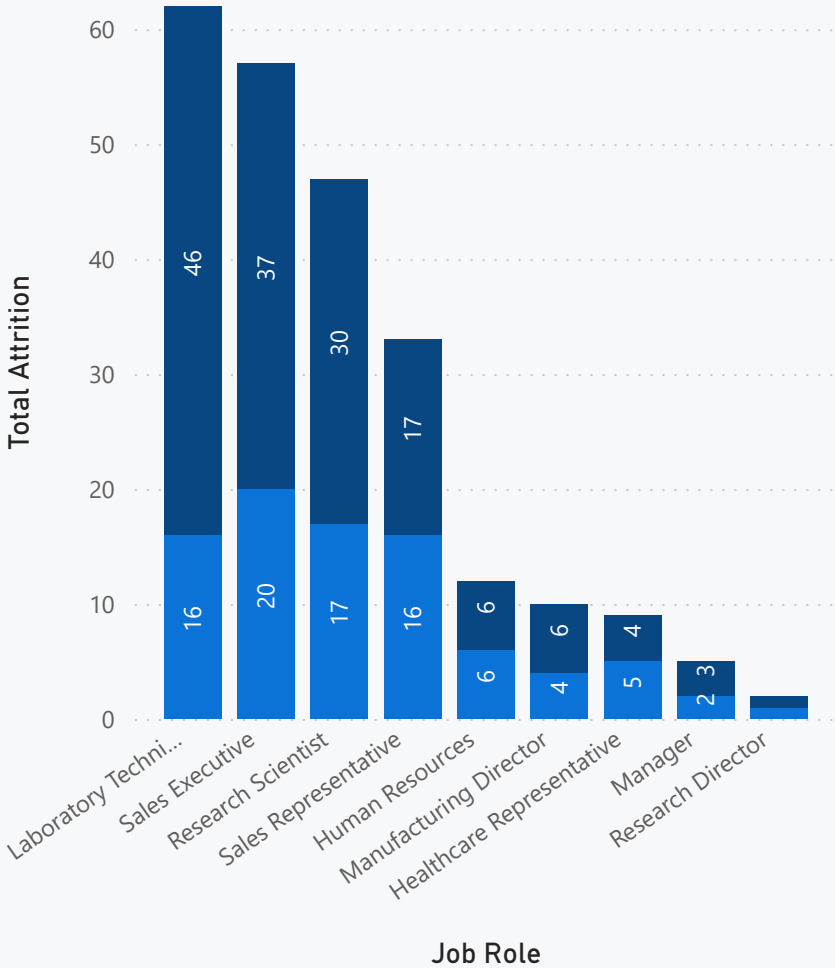
The concluding page, namely **Page 5**, delves into employee wellness by providing valuable insights into the various factors that influence both employee satisfaction and overall well-being.

## EMPLOYEE WELLNESS

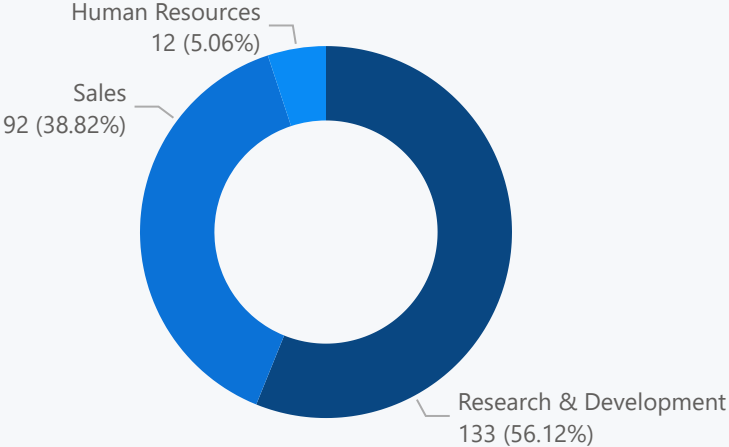


Total Attrition by JobRole

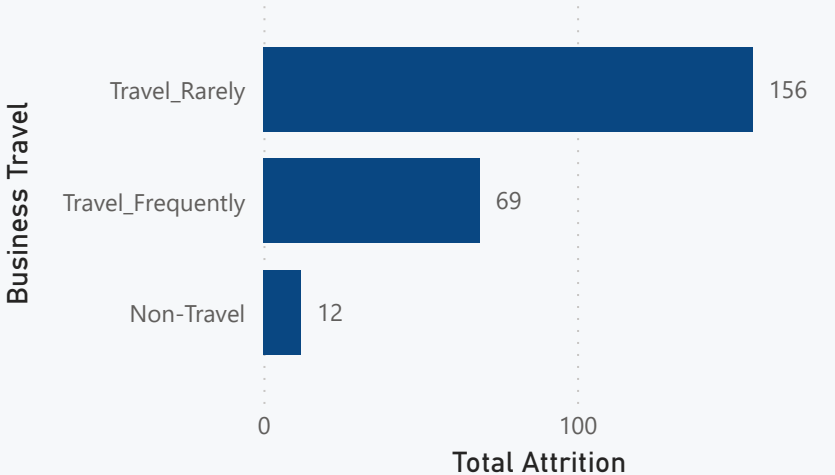
Gender Female Male



Total Attrition by Department



Total Attrition by Business Travel



JobRole

Total Attrition

Laboratory Technician	62
Sales Executive	57
Research Scientist	47
Sales Representative	33
Human Resources	12
Manufacturing Director	10
Healthcare Representative	9
Manager	5
Research Director	2

Total Attrition by Years In Current Role

Department Human Resources Research & Development Sales

