

FESTMAN ONLINE HOTEL BOOKING DASHBOARD

Booking Year

All

Country of Ori...

All

Destination Country

All

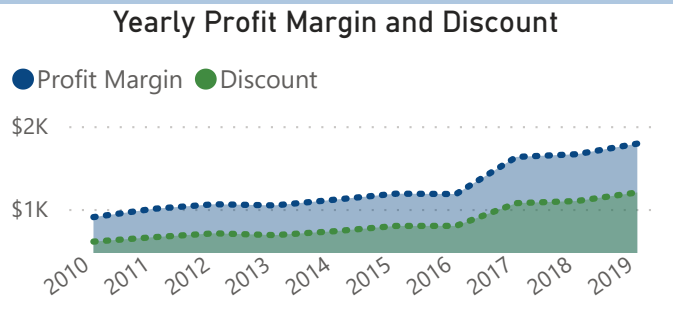
Day of the We...

All

Clear Filters

\$13K

Total Profit Margin



67K

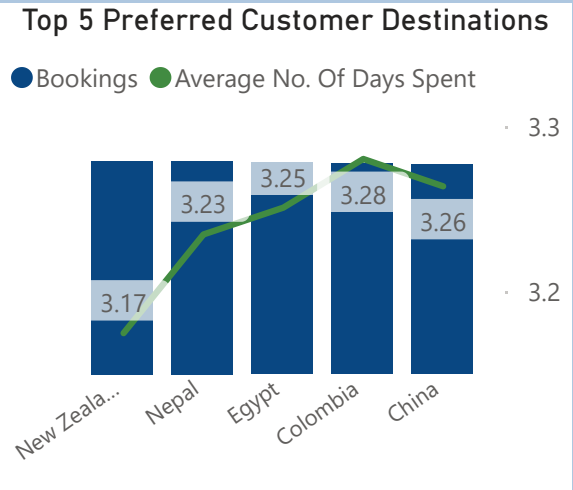
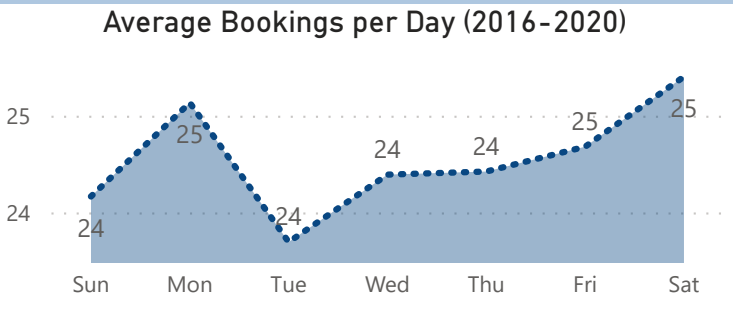
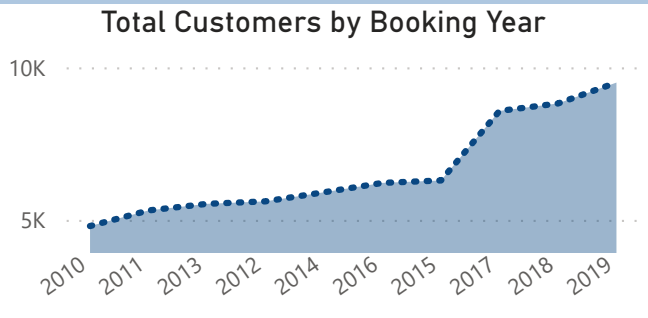
Total No. of Customers

25

Average bookings per day

4

No. of People per booking/day



Destination	Bookings	Average Price	Profit Margin
New Zealand	3,447	\$214	\$652
Nepal	3,446	\$211	\$656
Mexico	3,257	\$214	\$616
Maldives	3,265	\$216	\$618
Kenya	3,233	\$215	\$614
Japan	3,255	\$211	\$610
Italy	3,340	\$214	\$629
Israel	3,356	\$217	\$629
Ireland	3,316	\$214	\$622
Iran	3,172	\$215	\$592
India	3,290	\$213	\$622
Iceland	3,344	\$217	\$630
Germany	3,300	\$218	\$621
Total	66,535	\$214	\$12,563

