

blinkit

India's Last Minute App

FILTER PANEL

Outlet Location Ty...

All

Outlet Size

All

Item Type

All



\$1.20M

TOTAL SALES



\$141

AVERAGE SALES



8523

NO OF ITEMS



3.92

AVERAGE RATING



Total Sales

Average Sales

No of Items

Average Rating

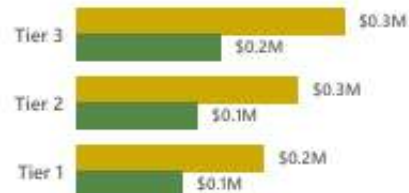
FAT CONTENT

Low Fat Regular

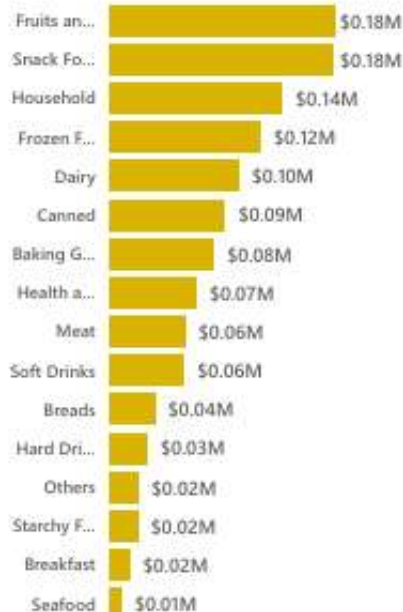


FAT BY OUTLETS

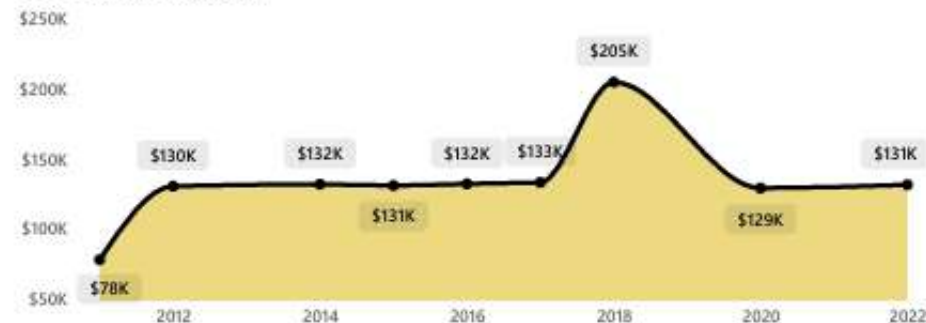
Low Fat Regular



ITEM TYPE



OUTLET ESTABLISHMENT

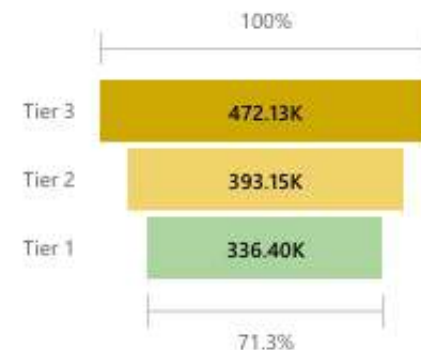


OUTLET SIZE

Medium Small High



OUTLET LOCATION



OUTLET TYPE

| Outlet Type | Total Sales | No of Items | Avg Sales | Avg Rating | Item Visibility |
|-------------------|-------------|-------------|-----------|------------|-----------------|
| Grocery Store | \$151.94K | 1083 | \$140 | 3.93 | 0.10 |
| Supermarket Type2 | \$131.48K | 928 | \$142 | 3.93 | 0.06 |
| Supermarket Type1 | \$787.55K | 5577 | \$141 | 3.92 | 0.06 |
| Supermarket Type3 | \$130.71K | 935 | \$140 | 3.91 | 0.06 |

blinkit

India's Last Minute App

FILTER PANEL

Outlet Location Ty...

All

Outlet Size

All

Item Type

All



\$1.20M

TOTAL SALES



\$141

AVERAGE SALES



8523

NO OF ITEMS



3.92

AVERAGE RATING



FAT CONTENT

Regular Low Fat

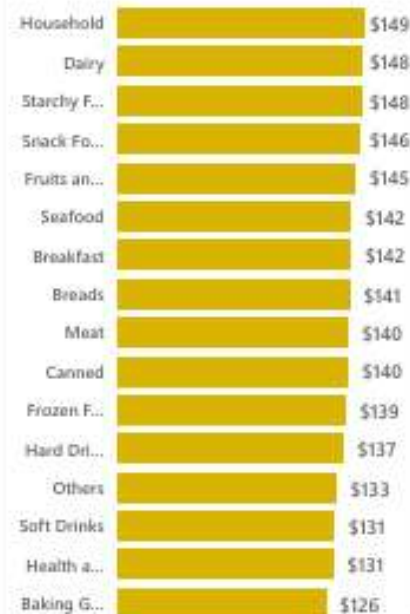


FAT BY OUTLETS

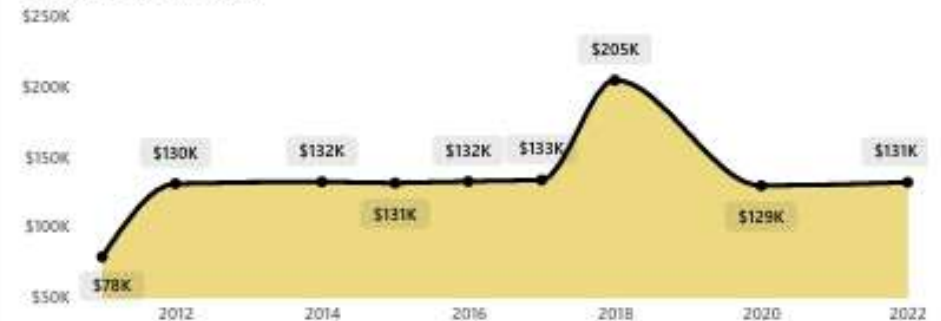
Low Fat Regular



ITEM TYPE



OUTLET ESTABLISHMENT

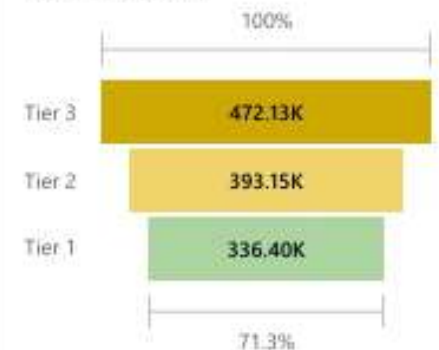


OUTLET SIZE

Medium Small High



OUTLET LOCATION



OUTLET TYPE

| Outlet Type | Total Sales | No of Items | Avg Sales | Avg Rating | Item Visibility |
|-------------------|-------------|-------------|-----------|------------|-----------------|
| Grocery Store | \$151.94K | 1083 | \$140 | 3.93 | 0.10 |
| Supermarket Type2 | \$131.48K | 928 | \$142 | 3.93 | 0.06 |
| Supermarket Type1 | \$787.55K | 5577 | \$141 | 3.92 | 0.06 |
| Supermarket Type3 | \$130.71K | 935 | \$140 | 3.91 | 0.06 |

blinkit

India's Last Minute App

FILTER PANEL

Outlet Location Ty...

All

Outlet Size

All

Item Type

All



\$1.20M

TOTAL SALES



\$141

AVERAGE SALES



8523

NO OF ITEMS



3.92

AVERAGE RATING



Total Sales

Average Sales

No of Items

Average Rating

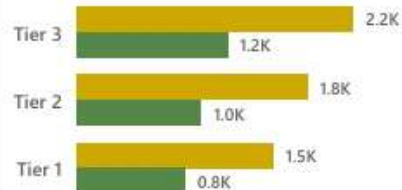
FAT CONTENT

Low Fat Regular

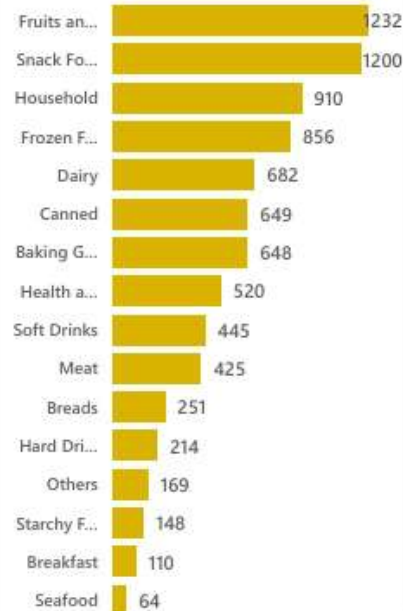


FAT BY OUTLETS

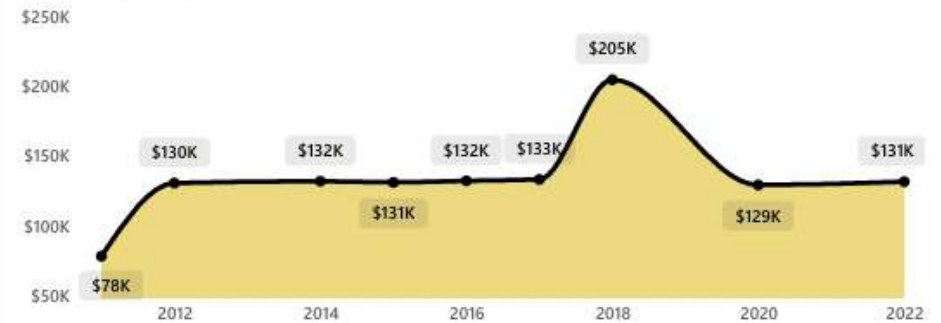
Low Fat Regular



ITEM TYPE



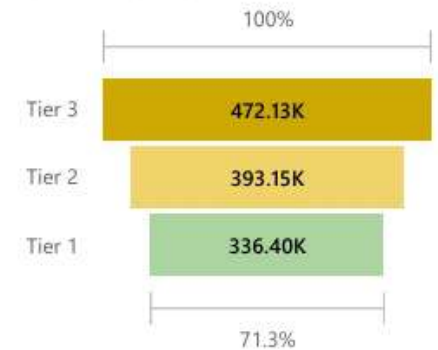
OUTLET ESTABLISHMENT



OUTLET SIZE



OUTLET LOCATION



OUTLET TYPE

| Outlet Type | Total Sales | No of Items | Avg Sales | Avg Rating | Item Visibility |
|-------------------|-------------|-------------|-----------|------------|-----------------|
| Grocery Store | \$151.94K | 1083 | \$140 | 3.93 | 0.10 |
| Supermarket Type2 | \$131.48K | 928 | \$142 | 3.93 | 0.06 |
| Supermarket Type1 | \$787.55K | 5577 | \$141 | 3.92 | 0.06 |
| Supermarket Type3 | \$130.71K | 935 | \$140 | 3.91 | 0.06 |

FILTER PANEL

Outlet Location Type

All

Outlet Size

All

Item Type

All



\$1.20M

TOTAL SALES



\$141

AVERAGE SALES



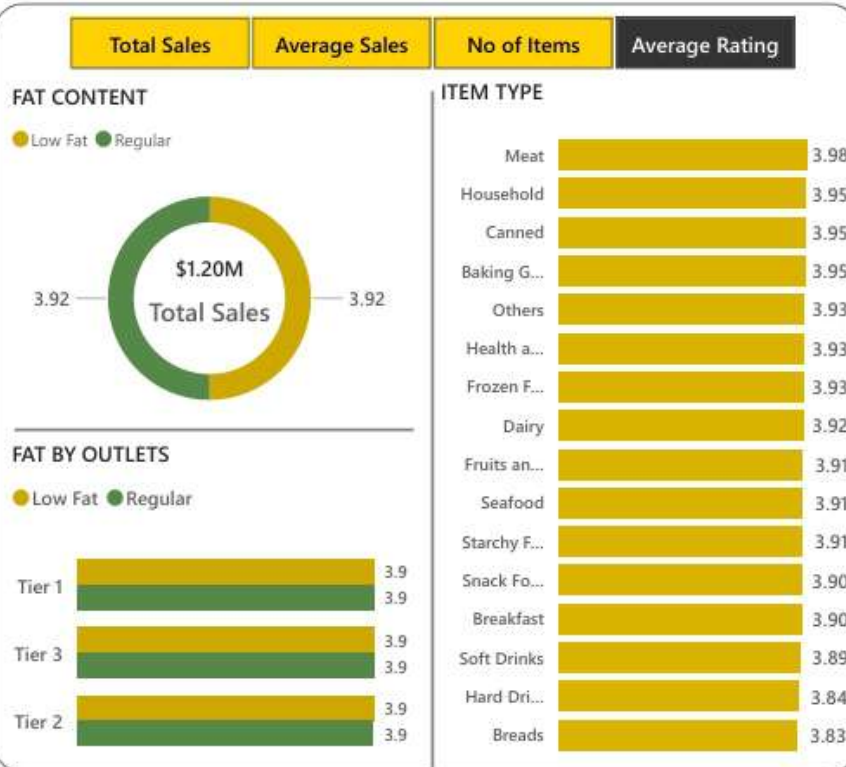
8523

NO OF ITEMS

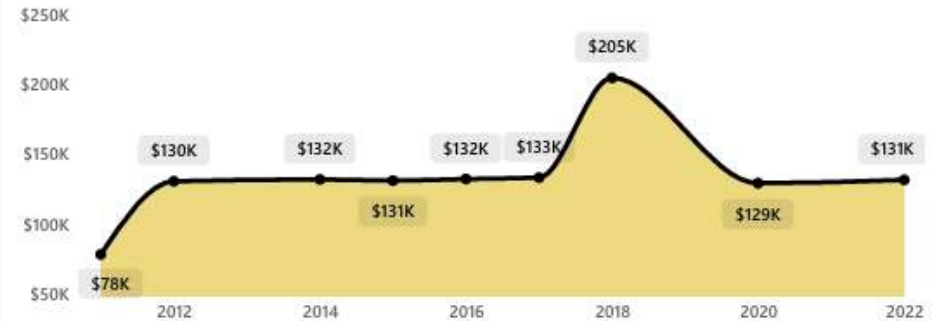


3.92

AVERAGE RATING



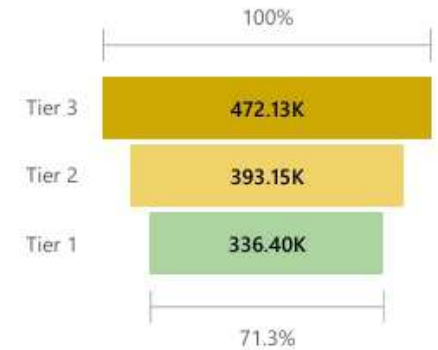
OUTLET ESTABLISHMENT



OUTLET SIZE



OUTLET LOCATION



OUTLET TYPE

| Outlet Type | Total Sales | No of Items | Avg Sales | Avg Rating | Item Visibility |
|-------------------|-------------|-------------|-----------|------------|-----------------|
| Grocery Store | \$151.94K | 1083 | \$140 | 3.93 | 0.10 |
| Supermarket Type2 | \$131.48K | 928 | \$142 | 3.93 | 0.06 |
| Supermarket Type1 | \$787.55K | 5577 | \$141 | 3.92 | 0.06 |
| Supermarket Type3 | \$130.71K | 935 | \$140 | 3.91 | 0.06 |