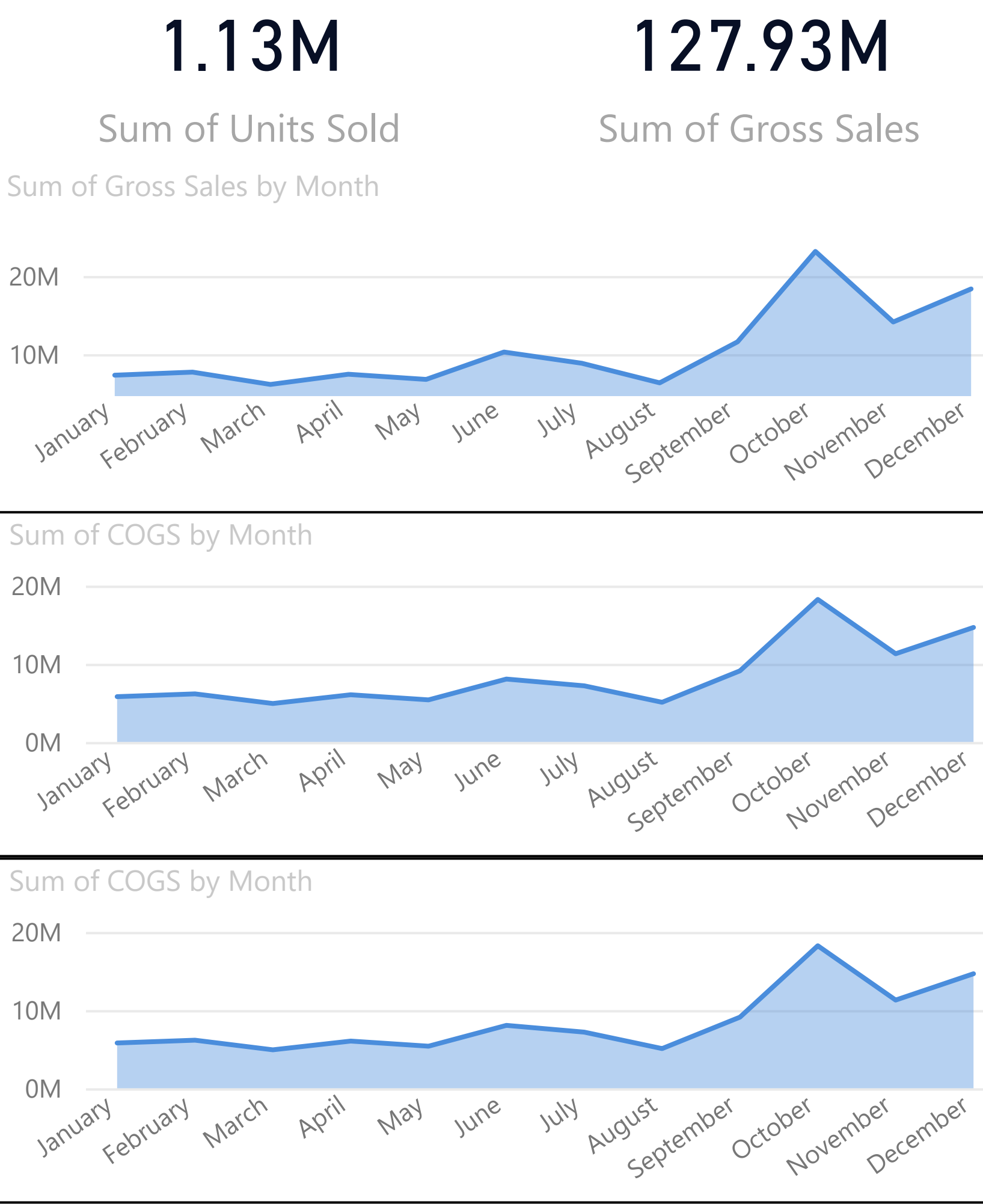
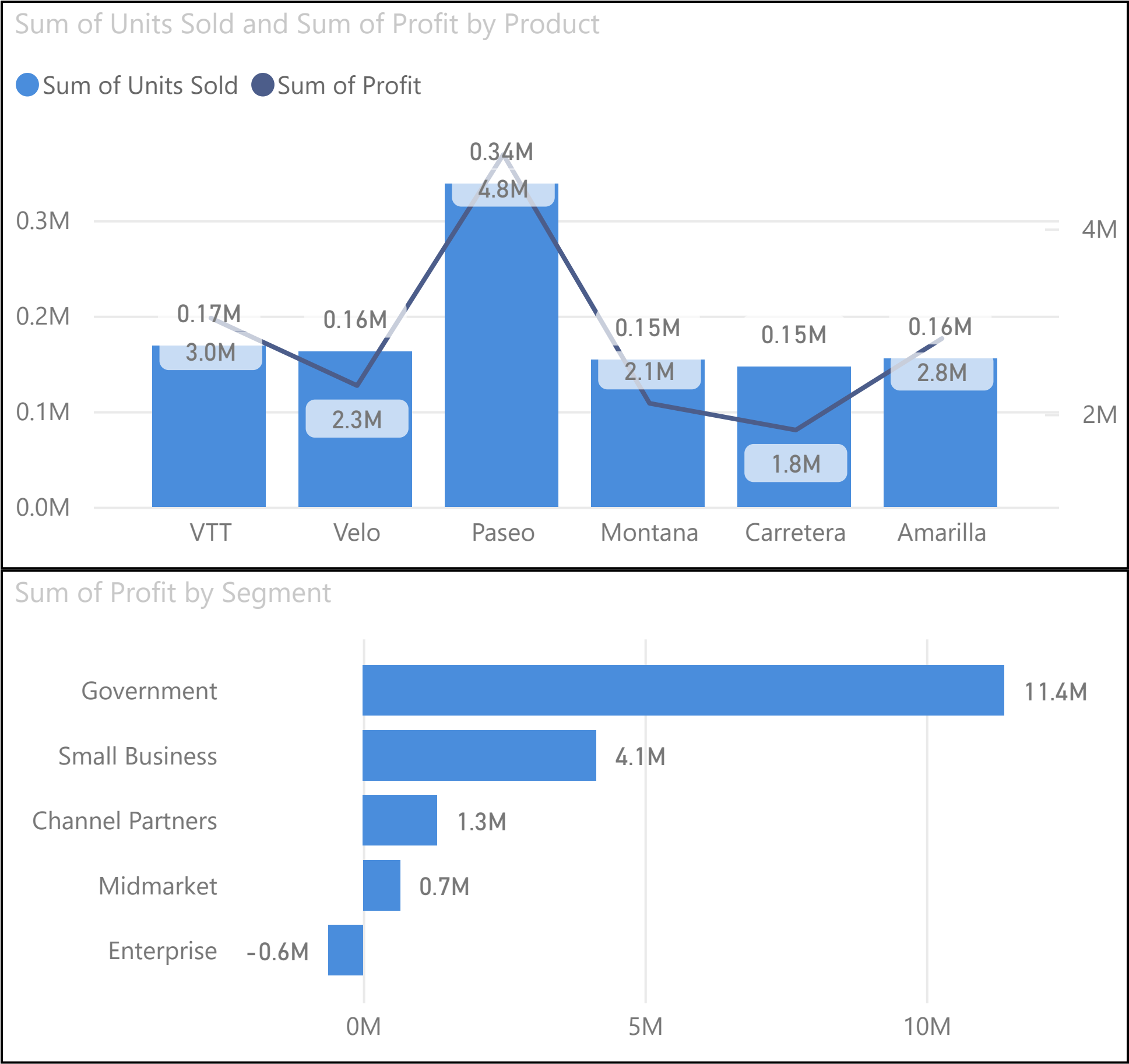
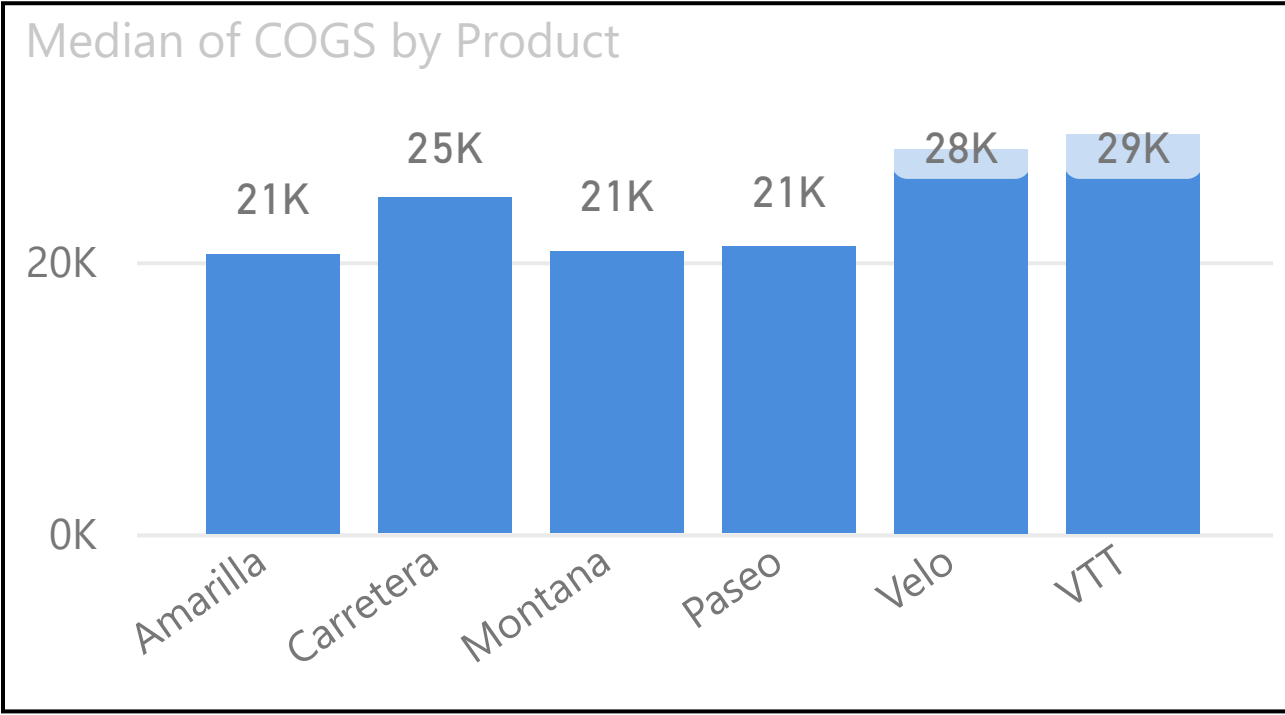
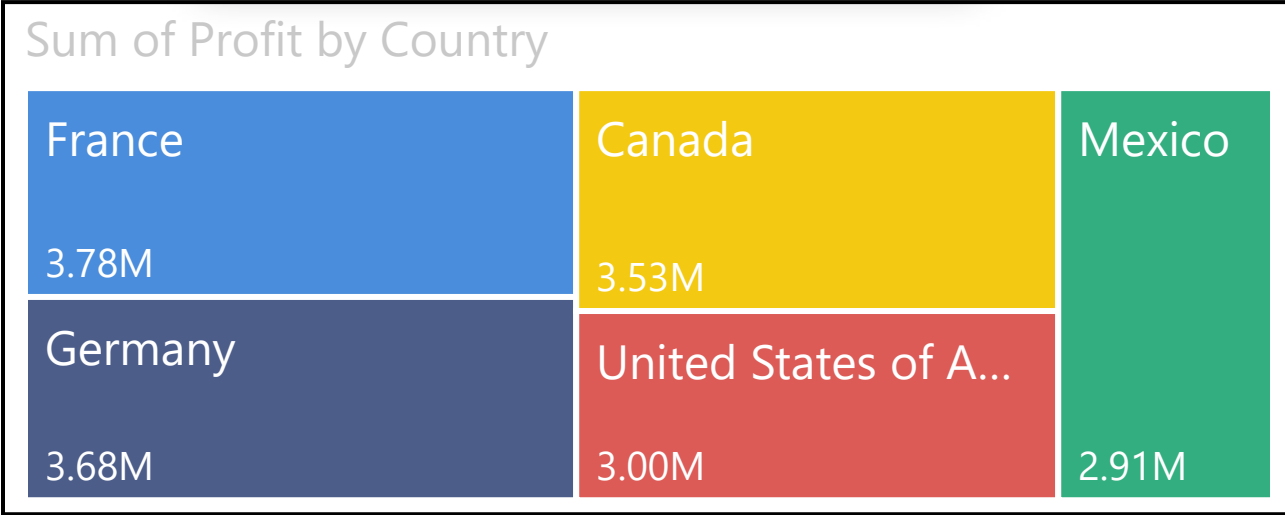



Power Bi for Financial Data Analysis



Product	January	February	March	April	May	June	July	August	September	October	November	December	Total
Paseo	391,609.34	91,362.40	47,876.05	160,125.30	403,172.83	622,671.81	433,175.49	64,795.98	222,557.12	323,605.99	1,106,605.22	929,880.43	4,797,437.95
VTT	71,854.82	385,285.00	9,699.56	252,576.90	40,737.66	32,039.56	25,720.00	431,872.00	498,301.08	771,803.75	-3,160.45	517,878.14	3,034,608.02
Amarilla	-35,162.55	623,275.00	139,179.00	66,134.40	-32,255.50	126,849.03	26,787.54	106,916.40	635,721.23	682,620.89	75,846.75	398,191.87	2,814,104.06
Velo	33,366.28	-20,943.75	55,917.36	89,802.30	23,387.31	385,862.35	333,606.00	71,311.45	11,556.90	1,079,709.31	85,740.28	156,676.68	2,305,992.47
Montana	293,968.40	7,220.82	35,667.90	337,205.50	353,733.16	115,545.32	44,378.65	162,685.90	364,726.62	266,049.36	55,395.43	78,177.82	2,114,754.88
Carretera	58,392.40	62,347.92	381,527.00	24,140.18	39,864.60	190,785.75	60,198.00	-46,515.31	53,872.32	315,991.72	49,675.27	636,525.04	1,826,804.89
Total	814,028.68	1,148,547.39	669,866.87	929,984.57	828,640.06	1,473,753.82	923,865.68	791,066.42	1,786,735.27	3,439,781.02	1,370,102.50	2,717,329.98	16,893,702.26