



# PIZZA SALES REPORT

## Home Key KPIs

  
**21K**  
Total orders

  
**\$818K**  
Total Revenue

  
**\$38**  
AVG Order Value

### BUSIEST MONTHS, DAYS & HOURS

#### MONTH

July is the busiest

#### HOURS

Peak order times are from  
**12:00 PM to 1:00 PM**, and  
again from **6:00 PM to 7:00 PM**.

#### DAYS

the **first day** of the month has  
the highest order.

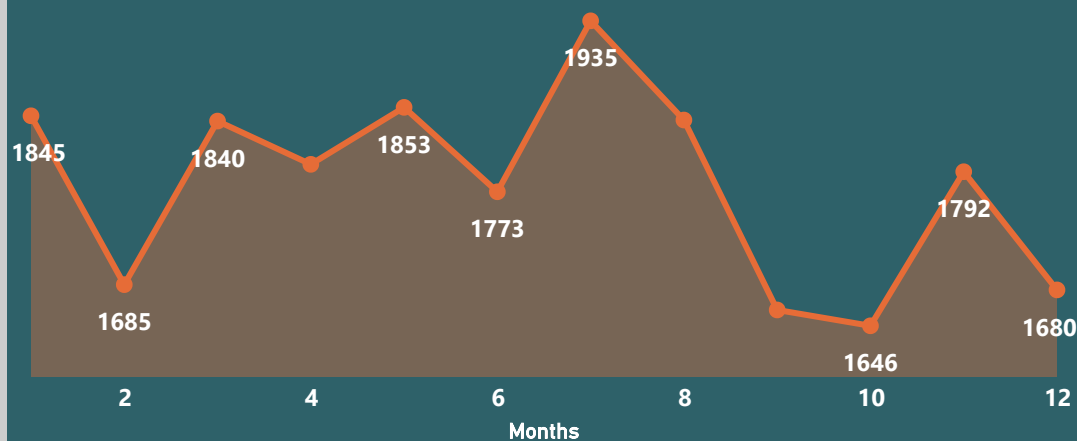
### SALES PERFORMANCE CATEGORY

The classic Deluxe Pizza  
generates the greatest  
revenue

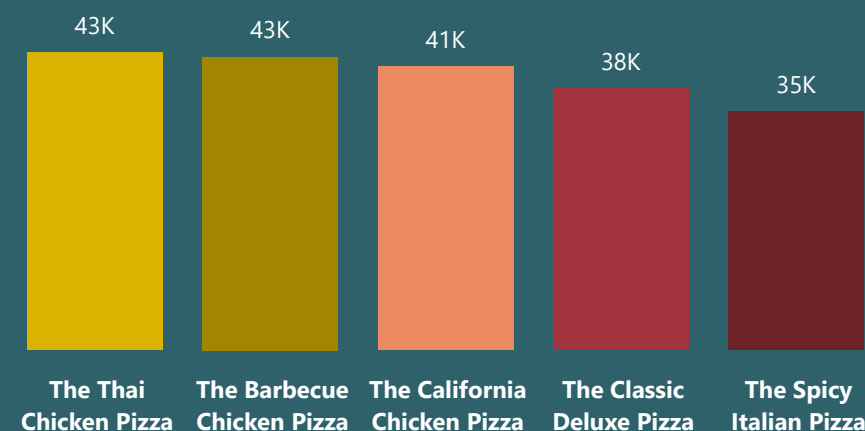
### BEST SELLER

The **Thai Chicken pizza** is the  
most popular choice.

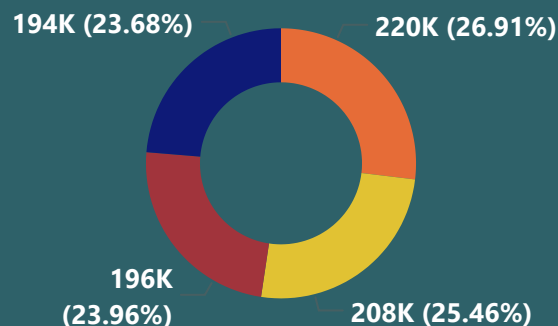
### Monthly orders



### Top Selling Pizza

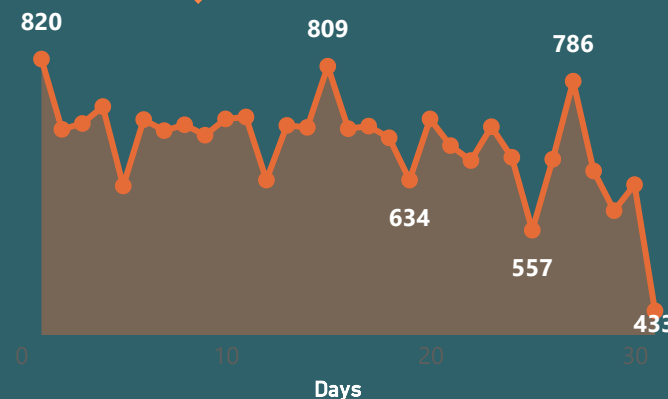


### Revenue by Pizza Category



Category ● Classic ● Supreme ● Chicken ● Veggie

### Daily Order



### Hourly Order

