

Bootstrap 5 Text/Typography

< Previous

Next >

Bootstrap 5 Default Settings

Bootstrap 5 uses a default **font-size** of 1rem (16px by default), and its **line-height** is 1.5.

In addition, all **<p>** elements have **margin-top: 0** and **margin-bottom: 1rem** (16px by default).

<h1> - <h6>

Bootstrap 5 styles HTML headings (**<h1>** to **<h6>**) with a bolder font-weight and a responsive font-size.

Example

28/01/2022 15:57

Bootstrap 5 Text/Typography

≡

🏠

HTML

CSS

🔔

🌐

🔍

Example

For 50 years, WWF has been protecting the future of nature. The world's leading conservation organization, WWF works in 100 countries and is supported by 1.2 million members in the United States and close to 5 million globally.

From WWF's website

Try it Yourself »

<dl>

Bootstrap 5 will style the HTML **<dl>** element in the following way:

Example

Coffee
- black hot drink

Milk
- white cold drink

Try it Yourself »

<code>

Bootstrap 5 will style the HTML **<code>** element in the following way:

Example

https://www.w3schools.com/bootstrap5/bootstrap_typography.php

5/11

28/01/2022 15:57

Bootstrap 5 Text/Typography

≡

🏠

HTML

CSS

🔔

🌐

🔍

Display 1

Display 2

Display 3

Display 4

Display 5

Display 6

Try it Yourself »

<small>

In Bootstrap 5 the HTML **<small>** element (and the **.small** class) is used to create a smaller, secondary text in any heading:

Example

h1 heading secondary text

h2 heading secondary text

h3 heading secondary text

h4 heading secondary text

h5 heading secondary text

h6 heading secondary text

The Bootstrap 5 classes below can be added to style HTML elements further:

Class	Description	Example
.lead	Makes a paragraph stand out	Try it
.text-left	Indicates left-aligned text	Try it
.text-break	Prevents long text from breaking layout	Try it
.text-center	Indicates center-aligned text	Try it
.text-decoration-none	Removes the underline from a link	Try it
.text-end	Indicates right-aligned text	Try it
.text-nowrap	Indicates no wrap text	Try it
.text-lowercase	Indicates lowercased text	Try it
.text-uppercase	Indicates uppercased text	Try it
.text-capitalize	Indicates capitalized text	Try it
.initialism	Displays the text inside an <abbr> element in a slightly smaller font size	Try it
.list-unstyled	Removes the default list-style and left margin on list items (works on both and). This class only applies to immediate children list items (to remove the default list-style from any nested lists, apply this class to any nested lists as well)	Try it
.list-inline	Places all list items on a single line (used together with .list-inline-item on each elements)	Try it

45< Previous


Next >45

https://www.w3schools.com/bootstrap5/bootstrap_typography.php

7/11

HTML


CSS



LIKE US


f

Get certified
by completing
a course today!



Get started

CODE GAME



Play Game

HTML

CSS

Web Courses

HTML Course

CSS Course

JavaScript Course

Front End Course

SQL Course

Python Course

PHP Course

jQuery Course

Java Course

C++ Course

C# Course

XML Course

Get Certified »

W3Schools is optimized for learning and training. Examples might be simplified to improve reading and learning. Tutorials, references, and examples are constantly reviewed to avoid errors, but we cannot warrant full correctness of all content. While using W3Schools, you agree to have read and accepted our terms of use, cookie and privacy policy.

Copyright 1999-2022 by Refsnes Data. All Rights Reserved.
W3Schools is Powered by W3.CSS.

