

HR Analytics Dashboard

Education

Employee Count

1,443

Attrition Count

230

Attrition Rate

15.94%

Active Employees

1,213

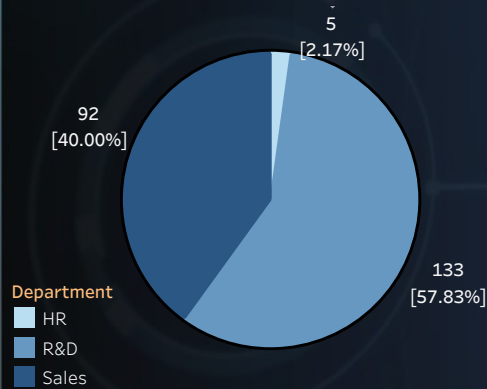
Avg. Age

37

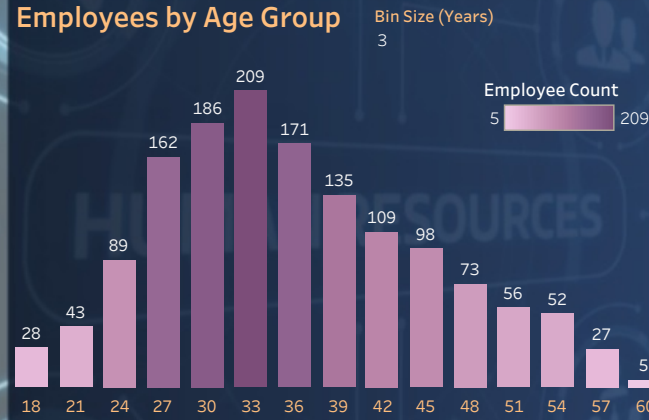
Attrition By Gender



Department-wise Attrition



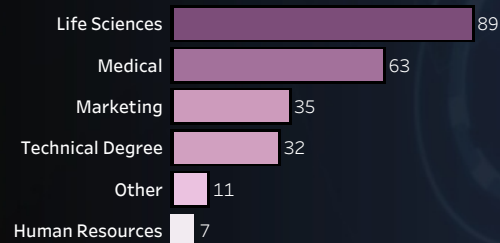
Employees by Age Group



Job Satisfaction Rating

Job Role	Job Satisfaction				Grand Total
	1	2	3	4	
Healthcare Repre..	26	19	43	43	131
Human Resources	5	9	9	8	31
Laboratory Techni..	56	48	75	80	259
Manager	20	20	26	30	96
Manufacturing Di..	26	32	49	38	145
Research Director	15	16	27	22	80
Research Scientist	54	53	90	95	292
Sales Executive	69	54	91	112	326
Sales Representa..	12	21	27	23	83
Grand Total	283	272	437	451	1,443

Attrition By Education Field



Attrition Rate By Gender And Age Group

