

Prince of Peace EMoHC Guidelines

Introduction

The Prince of Peace Community welcomes and thanks you for answering the call to serve as Extraordinary Ministers of Holy Communion (EMoHC).

As Catholics, we truly believe in the Real Presence of Jesus Christ in the consecrated Host and Wine.

Our body language, prayerful attitude and reverent treatment of the Sacred Vessels, the Body of Christ, and His Precious Blood helps to support the overall sense of reverence at Holy Communion.

When people see us genuflect before the Tabernacle and bow before we receive Holy Communion, they are reminded of the correct behaviors and proper reverence.

Yes, Jesus is truly present in the Tabernacle. Yes, we will be holding and giving the Body, Soul and Divinity of Jesus and yes, we will be serving the real Precious Blood of our Lord Jesus Christ.

As EMoHC we must be ever mindful of who we are about to receive and who we are about to touch. We pray that God will fill us with a devout and reverent spirit as we offer The Body and Blood of Jesus Christ to others.

Our leadership in prayer, reverence, adoration and service in the parish reminds people of the Real Presence of Jesus.



“Then I heard the voice of the Lord, saying, “Whom shall I send, and who will go for Us?” Then I said, “Here am I. Send me!”

Isaiah 6:8

General Information

1. Ordinary Ministers of Holy Communion are those who have received the sacrament of Holy Orders (bishops, priests, and deacons).
2. An Extraordinary Minister of Holy Communion (EMoHC) is a non-ordained person who is commissioned to assist priests and deacons in administering Holy Communion.
3. EMoHC help with the distribution of Holy Communion within Mass when there are a large number of communicants.
4. EMoHC may also administer Holy Communion outside of Mass to those impeded from or unable to attend Mass due to sickness or physical weakness.
5. EMoHC are not to serve at mass more than twice in one day, and are not permitted to receive Holy Communion more than twice in one day.
6. EMoHC are designated for service in their own parish or specified institution and therefore are not authorized to exercise this ministry in other parishes or institutions.

The boundaries of the Prince of Peace service area are determined by the Archdiocese of San Antonio.

7. When serving, EMoHC should always be dressed in a manner consistent with the dignity of their role. A neat and modest appearance and reverential deportment are always essential.

For your safety we suggest footwear that will accommodate the usage of steps.

Procedures for Mass

1. **Prayer:** When serving, we suggest that you arrive 30 minutes before Mass to allow for personal prayer time and to prepare yourself to serve.
2. **Sign in:** EMoHC should sign in before serving. The sign in sheet is located in the Altar Servers Room on a clipboard. Please clearly print your initials next to your name.
3. **EMoHC Lanyards:** On the wall next to the clipboard, you will find lanyards. EMoHC Lanyards have a red and blue Cross with a red Chalice and a white Host. EMoHC distributing the Body of Christ should wear lanyards with a black rope. EMoHC distributing the Precious Blood of Christ should wear lanyards with a red rope. **Please remember to return your Lanyard before leaving the Church.**

4. Familiarize yourself with your serving position.
5. At the time of your mass, your position assignment may need to be changed. The Mass Coordinator will inform you if there are any changes to your assignment.

Seating In Mass

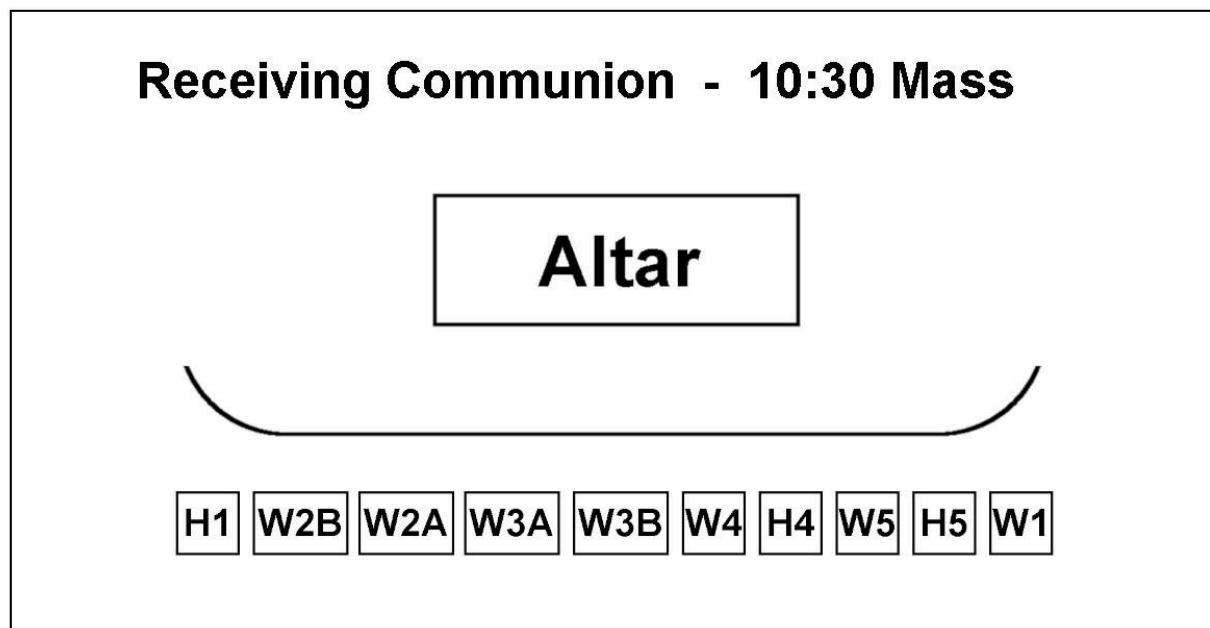
EMoHC are seated in the assembly until the time they approach the Altar to assist in the distribution of Holy Communion. EMoHC should sit in a pew with access to the middle aisle so they may easily approach the Altar without drawing attention.

Approaching the Altar

During the Communion Rite, the Priest holds up the consecrated Host and says "Behold the Lamb of God, behold him who takes away the sins of the world. Blessed are those called to the supper of the Lamb."

The congregation responds with the prayer "Lord, I am not worthy that you should enter under my roof, but only say the word and my soul shall be healed."

As soon as that prayer is completed, Eucharistic Ministers should walk to the front, bow before the Altar, and proceed to stand in a line along the front of the Altar to receive communion. It is important that you line up according to your Mass and the position you are serving as shown in the diagrams below. Approach the Altar silently and reverently.



Receiving Communion - All Other Masses

Altar

H1 W2 W3 W4 H4 W5 H5 W1

H = Host, W = Wine, H5 = Traveling Host, W5 = Traveling Wine

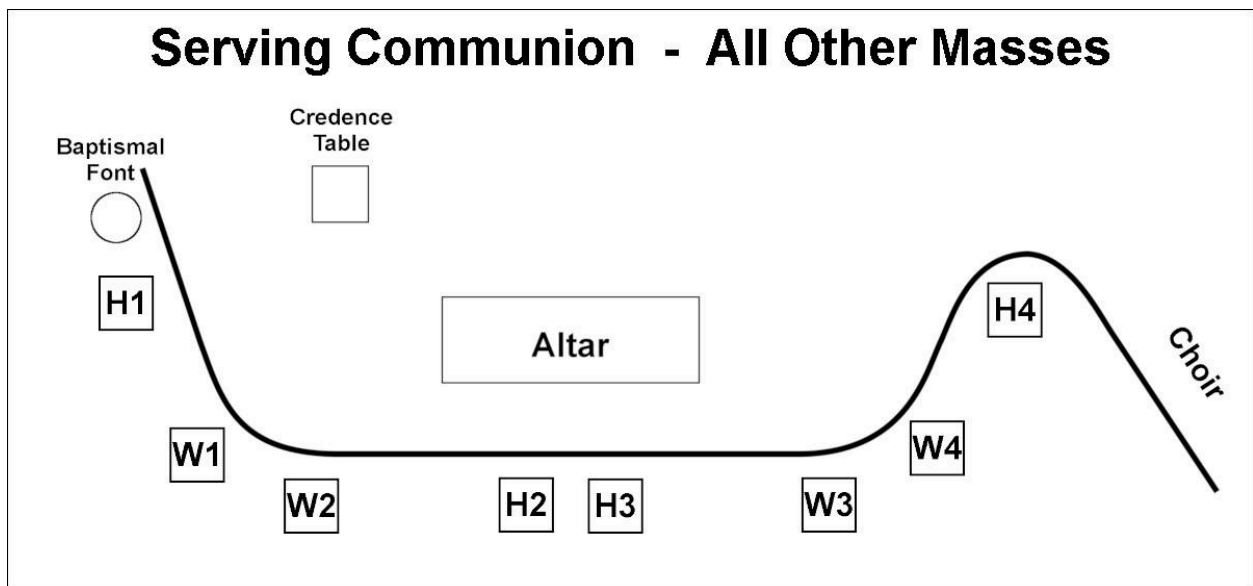
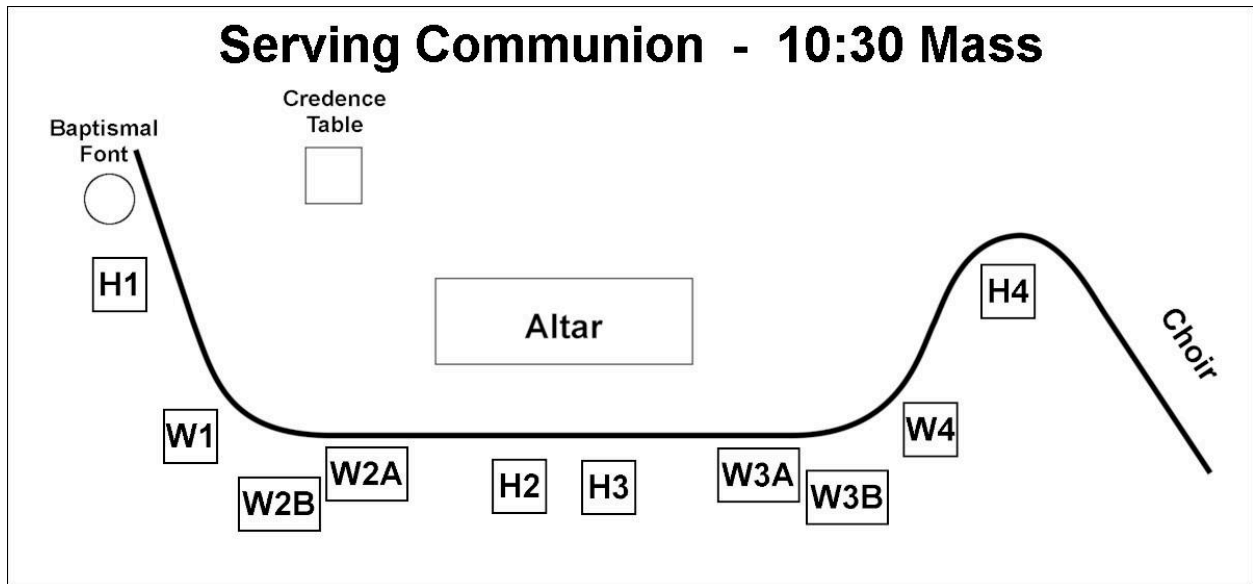
After Communion, each EMoHC will receive a Ciborium or a Chalice from the hands of a Priest or Deacon. You do not come up to the Altar and take the sacred vessels yourself.

The first person to receive the Body of Christ from the Priest is W1. The Priest will then continue down the rest of the line serving the Body of Christ, moving from right to left.

After W1 consumes the Body of Christ, Deacon will serve W1 the Precious Blood. W1 will then keep the Chalice and follow the Priest down the line serving the Precious Blood to the rest of the Eucharistic Ministers.

Meanwhile, a Deacon or the Priest will hand each Eucharistic Minister a Ciborium or a Chalice when they finish Holy Communion, after which they can move to their assigned position and begin serving.

Serving Positions



The serving positions around the sanctuary are marked with small pieces of blue tape on the floor.

Giving the Sacred Body of Christ

As each communicant approaches, the EMoHC presents the consecrated Host and says, "The Body of Christ." After the communicant responds with "Amen," the Eucharistic Minister places the Host on the communicant's tongue or in the communicant's hand. No other words should be added. The decision to receive the Host on the tongue or in the hand is made by the communicant, not the Eucharistic Minister. Special care should be taken to ensure that the Body of Christ is consumed

by the communicant in the presence of the Eucharistic Minister, so that no one walks away without consuming the Body of Christ.

Giving the Precious Blood of Christ

As each communicant approaches, the EMOHC presents the Chalice and says, "The Blood of Christ." After the communicant responds with "Amen," the Eucharistic Minister hands the Chalice to the communicant. After each communicant has consumed the Precious Blood, the Eucharistic Minister wipes the rim of the Chalice with the Purificator.

The Traveling Ciborium and Chalice (H5 and W5)

The procedures for The Traveling Ciborium and Chalice are not the same at all masses. Please ask your Mass Coordinator for specific instructions.

After Administering the Body of Christ (H1 - H5)

After Communion, Ciboriums are returned to the left side of the Altar.

1. When carrying the Body of Christ, **DO NOT** cover the Ciborium with a Purificator.
2. If a Deacon or Priest are at the Altar to receive the Ciborium, hand the Ciborium to the Deacon or Priest. Otherwise, leave the Ciborium on the left side of the Altar and make a small bow.
3. Take your Purificator to the Credence Table and leave the Purificator there. Cleanse your fingers in the bowl of water on the Credence Table. Dry your fingers with the small white towel next to the bowl.
4. Make a small bow at the Credence Table when you are done. When you reach the bottom of the steps, turn around and make a small bow to the altar. Then return to your seat in the pews.

After Administering the Precious Blood of Christ (W1 - W5)

After Communion, Chalices are returned to the Credence Table.

1. Chalices and Purificators should be returned to the Credence Table.
2. You should consume any Precious Blood remaining in your Chalice before placing the empty Chalice on the table.
3. Make a small bow at the Credence Table when you are done. When you reach the bottom of the steps, turn around and make a small bow to the altar. Then return to your seat in the pews.

SITUATIONS

Communicants Unable to Receive Holy Communion

The faithful who are unable to receive Holy Communion will sometimes approach the EMoHC with their arms crossed over their chest indicating their desire to receive a blessing.

EMoHC are not to extend their hand to offer a blessing and should not physically touch the person. Instead, you should say the following words, without a gesture:
“Receive our Lord Jesus Christ into your heart.”

When You Run Out of Consecrated Hosts or Precious Blood

If you run out of consecrated Hosts while people are still in line, ask them to wait. Go to the Priest or Deacon and ask for more Hosts. Then return to your position and resume serving.

If you run out of Precious Blood while people are still in line, stop serving and return your Chalice to the Credence Table.

If the Body of Christ Is Dropped

If a consecrated Host accidentally falls to the floor, use your Purificator to pick the Host up. At that point you have two options:

1. Consume the Host yourself and then continue with communion as normal. No other action is required.
2. If you would prefer not to consume the Host, wrap the Host in your Purificator and continue serving communion. When you are finished serving, return your Purificator to the Priest or Deacon at the Altar. Show the Priest or Deacon the consecrated Host in the Purificator and tell them that the Host fell onto the floor. The Priest or Deacon will take care of the dropped Body of Christ.

If the Precious Blood of Christ Is Spilled

If the Precious Blood is spilled, immediately cover the spill with your Purificator. Ask an usher to stand by the spill to make sure that no one steps on the Purificator. Go back to the Credence Table and get another Purificator. If there is no extra Purificator there, ask the Altar Server to get one for you. Then return to your position and resume serving the Precious Blood. When you are done serving, return your Chalice to the

Credence Table and inform the Priest or Deacon of the incident. They will make sure that the Precious Blood of Christ is properly cleaned.

For more information from the Archdiocese, please click the following link:

https://archsa.org/wp-content/uploads/06-16-2023_Guidelines-for-EMHC_EN.pdf

Remember, please return EMoHC Lanyards before leaving the Church.