



SALES DASHBOARD

HIGH LEVEL INSIGHTS INTO SALES PERFORMANCE
2021-2022

Delivery Country

Coupon Code

SKU

Buyer

1 gen 2022 - 31

Sales Revenue (\$)

251,0

Average Item Price (\$)

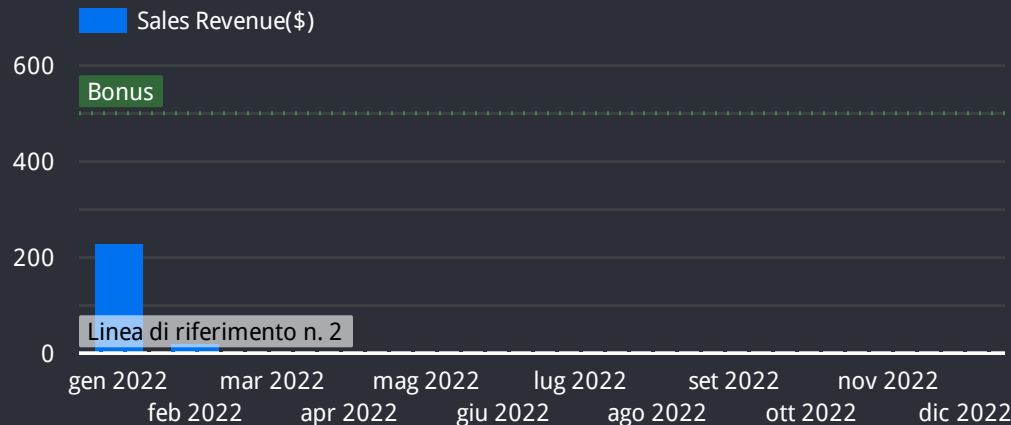
35,9

Total Item Sold

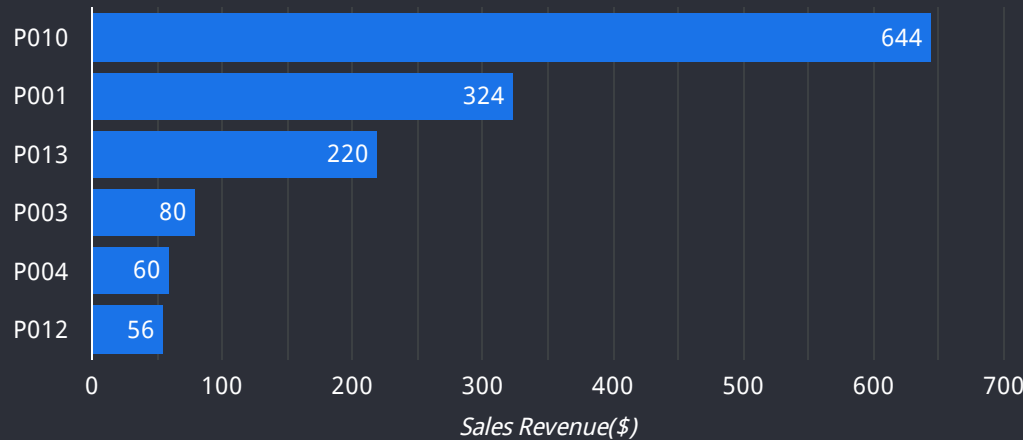
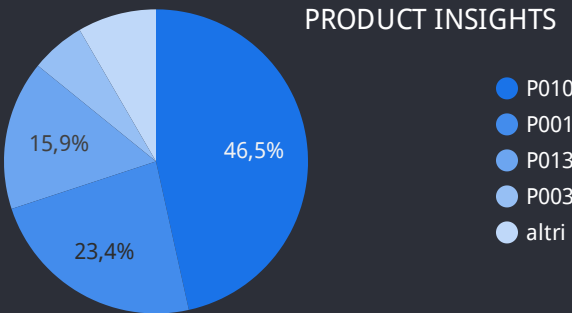
7,0

Buyer

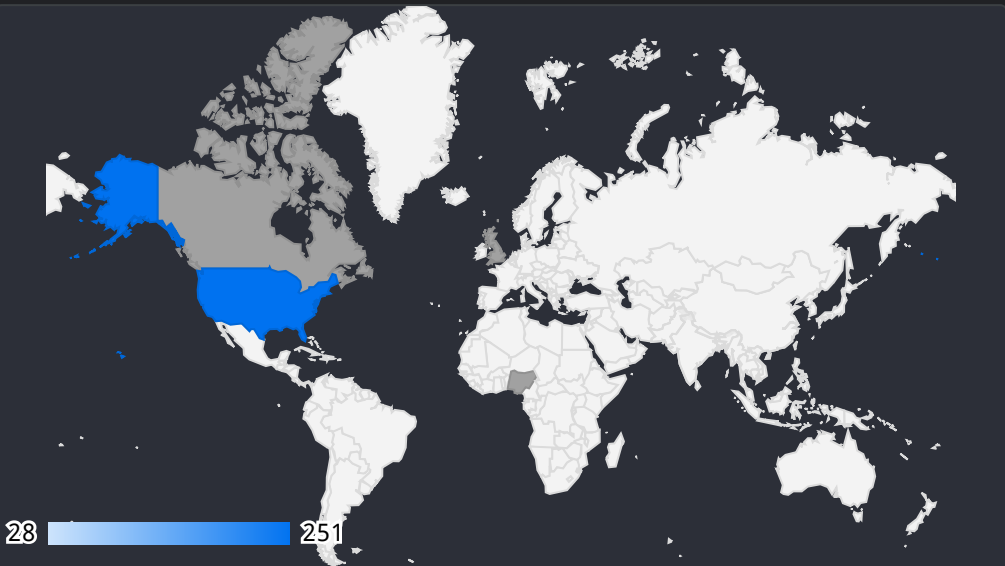
7,0



PRODUCT INSIGHTS



SALES MAP



CAMPAIGN INSIGHTS

	Promo Code (cleaned)	Sales Revenue (\$)	Discount Amount (\$)	Total Buyers
1.	null	251	0,0	7

0 5 10

1 - 1 / 1

Sales Revenue
2.068

	Transaction ID	Price	Discount Amount ^	Revenue After Discount
1.	2222222109	28	0	28
2.	2222222125	20	0	20
3.	2222222177	28	0	28
4.	2222222105	28	0	28
5.	2222222129	20	0	20
6.	2222222053	28	0	28
7.	2222222113	22	0	22
8.	2222222005	28	0	28
9.	2222222245	28	0	28
10.	2222222149	28	0	28
11.	2222222241	28	0	28
12.	2222222237	28	0	28
13.	2222222097	28	0	28
14.	2222222233	28	0	28
15.	2222222020	55	0	55
	Totale complessivo	2.068	93,5	1.974,5

1 - 69 / 69 < >