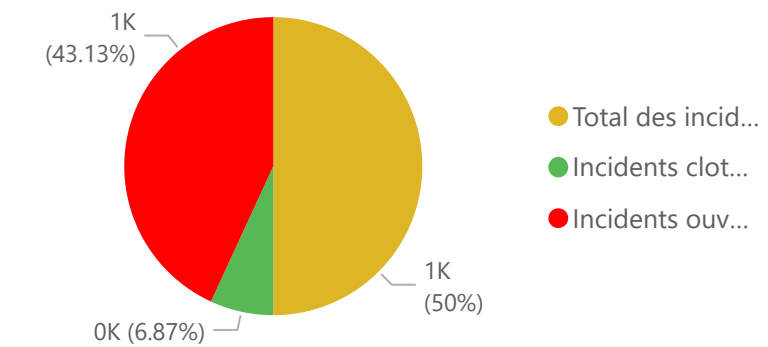


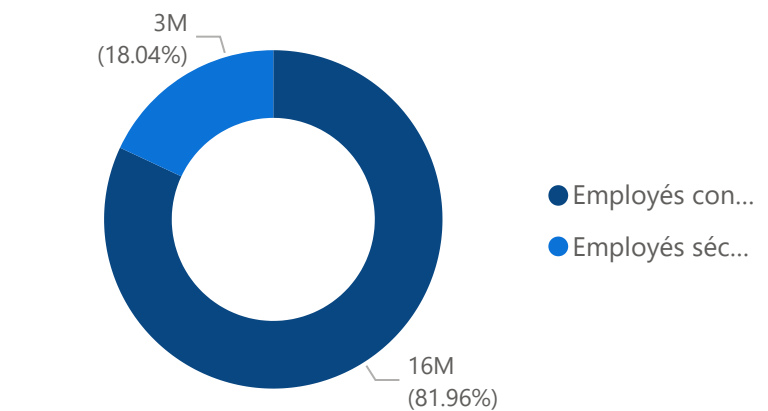
1,055

Actes de Violation de sécurité

Total des incidents, Incidents cloturés and Incidents ouverts



Employés concernés and Employés sécurisés



CountryBranch	Taille des données perdues (en GB)
Canada	7357
India	7325
United States	7313
Australia	7084
Germany	7048
Japan	6991
France	6869
United Kingdom	6079
New Zealand	6032
Netherland	5913
Sweden	5856
Denmark	5751
China	5536
South Korea	5482
Norway	5432
Italy	5429
Austria	5205
Total	138258



Map and filled map visuals are disabled. To enable them, go to File > Options and settings > Options > Global > Security. [See details](#)



CountryBranch



Australia



Department

All



Branch

All



Employee(who find out breach)

All



## TOTAL BREACHES

# 52

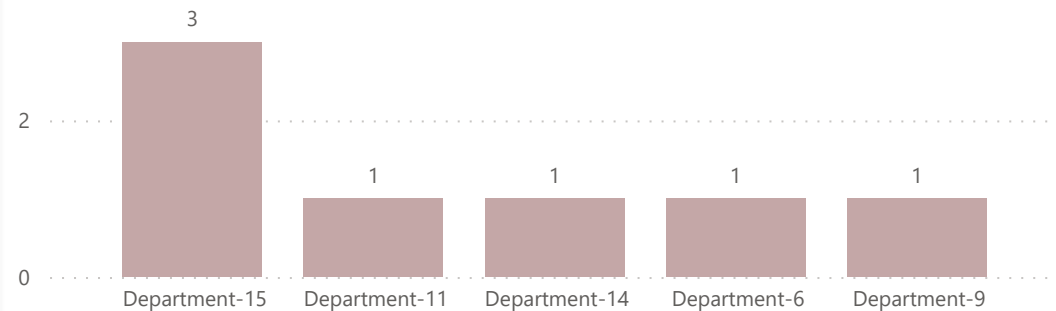


## TOP BREACH DEPARTMENT

### Department-15



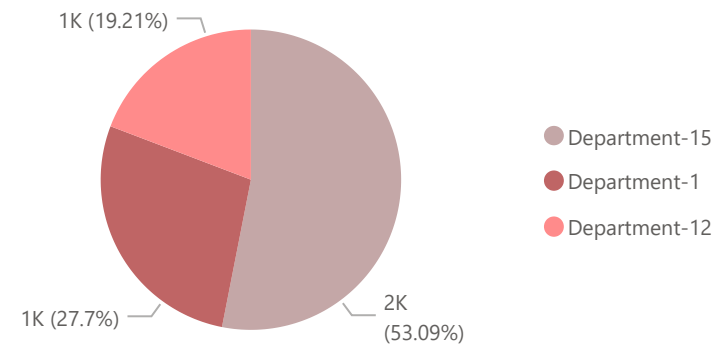
## Closed Breaches and Total Breaches by Department



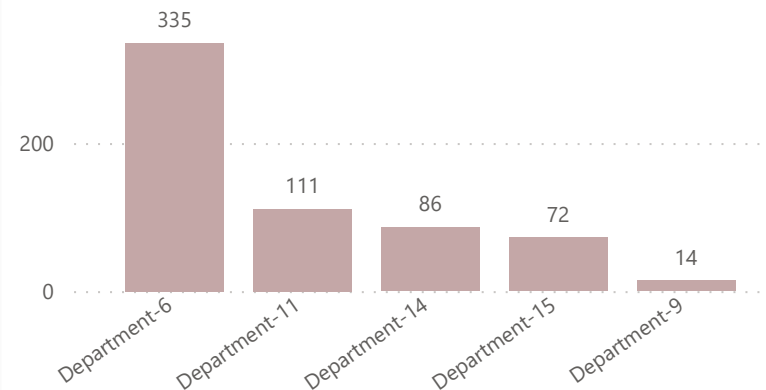
## Affected Employees and Total Employees Strength by Department



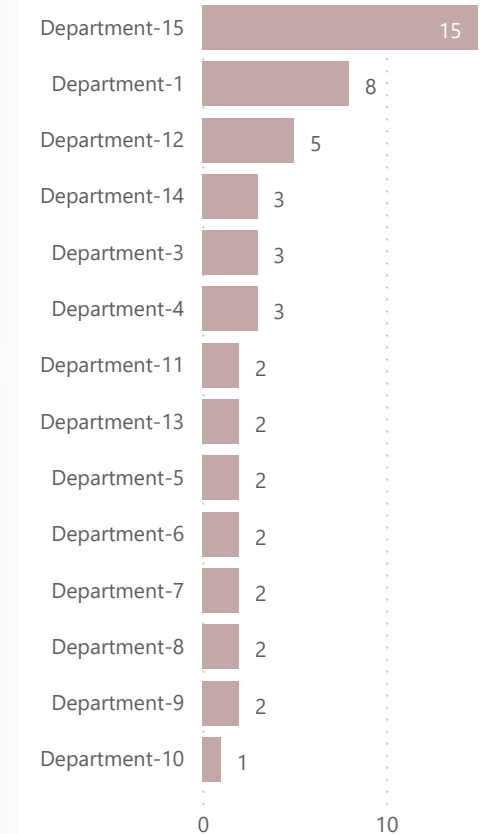
## Estimate Stole Data (GBs) Of Top 3 Department



## Avg Breach End Days Of Top 5 Department



## Total Breaches and Open Breaches by Department





# CYBERSECURITY BREACHES

[Home](#)[Employee Ranking](#)[Department Analysis](#)[Branch analysis](#)[Summary](#)

CountryBranch

Australia

Department

All

Branch

All

Employee(who find out breach)

All

## TOTAL BREACHES

# 52

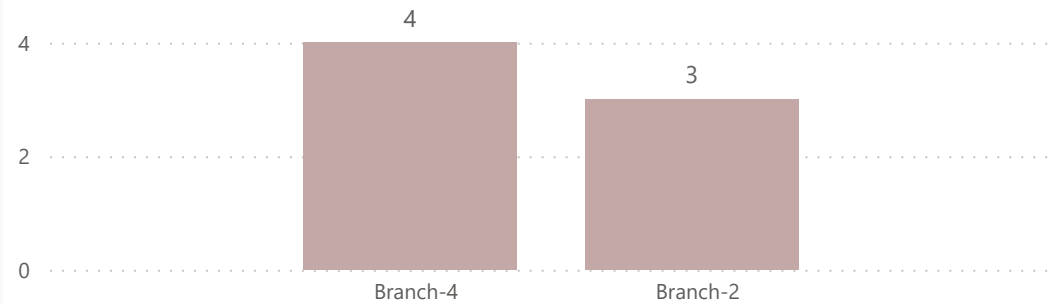


## TOP BREACH DEPARTMENT


### Branch-2



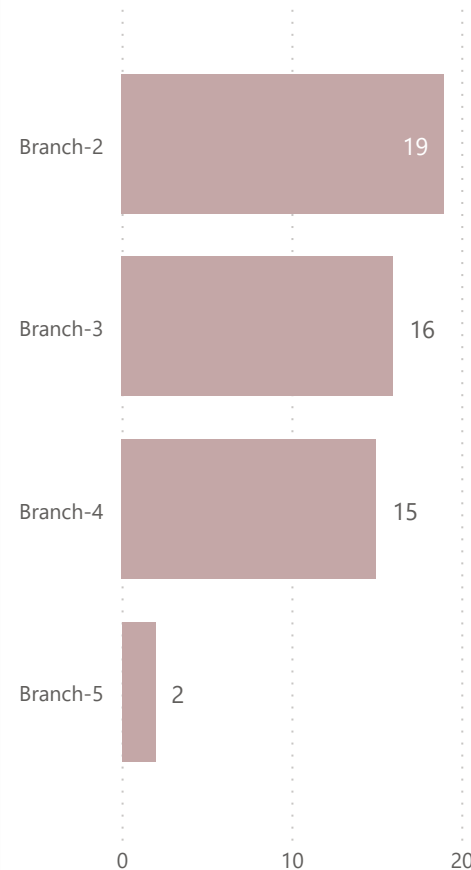
## Closed Breaches and Total Breaches by Branch



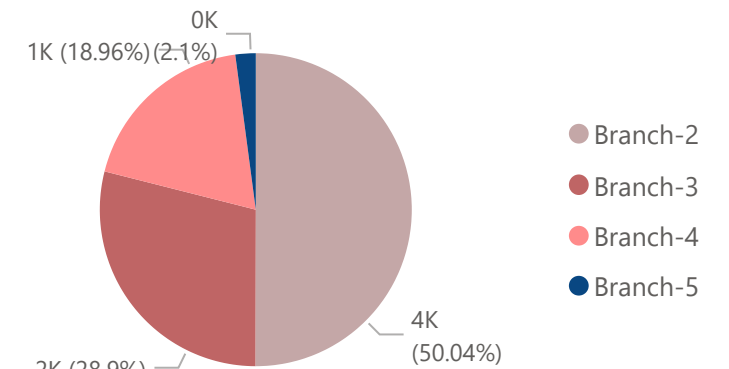
## Affected Employees and Total Employees Strength by Branch



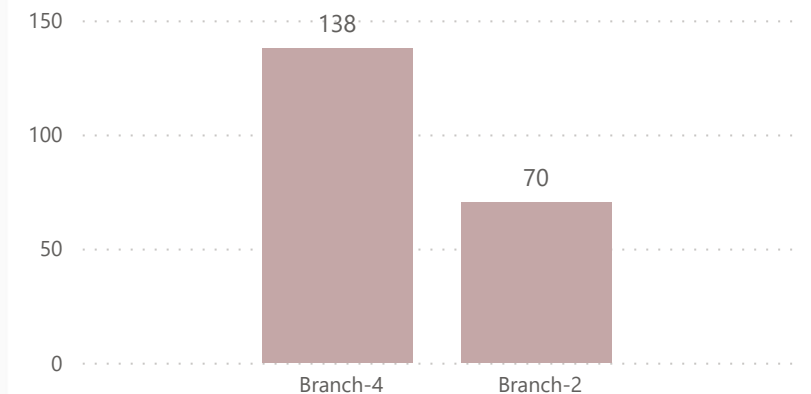
## Total Breaches and Open Breaches by Branch



## Estimate Stole Data (GBs) by Department



## Avg Breach End Days by Department





# CYBERSECURITY BREACHES

[Home](#)[Employee Ranking](#)[Department Analysis](#)[Branch analysis](#)[Summary](#)

CountryBranch



Australia



Department



All



Branch



All



Employee(who find out breach)



All



## TOTAL BREACHES

52



## OPEN BREACHES

45



## CLOSED BREACHES

7



## EMPLOYEES STRENGTH

364K



## AVG BREACH END DAYS

109.00



## ESTIMATE STOLE DATA (GB)

7084



## AFFECTED EMPLOYEES %

84.61%



## SECURED EMPLOYEES %

15.39%



## AFFECTED EMPLOYEES

308K



## SECURED EMPLOYEES

56K

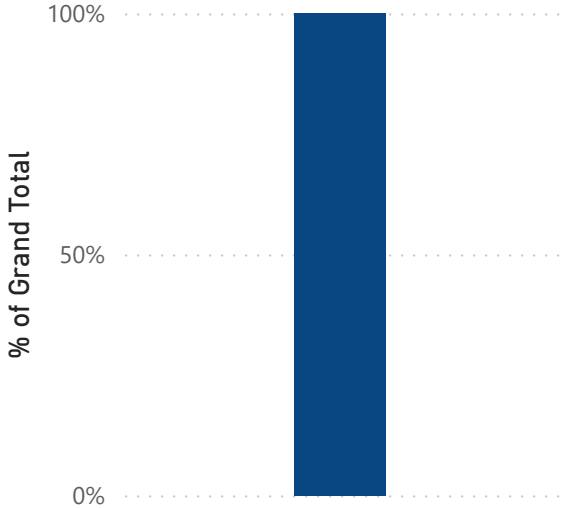


## FIND OUT BREACH EMPLOYEES

11

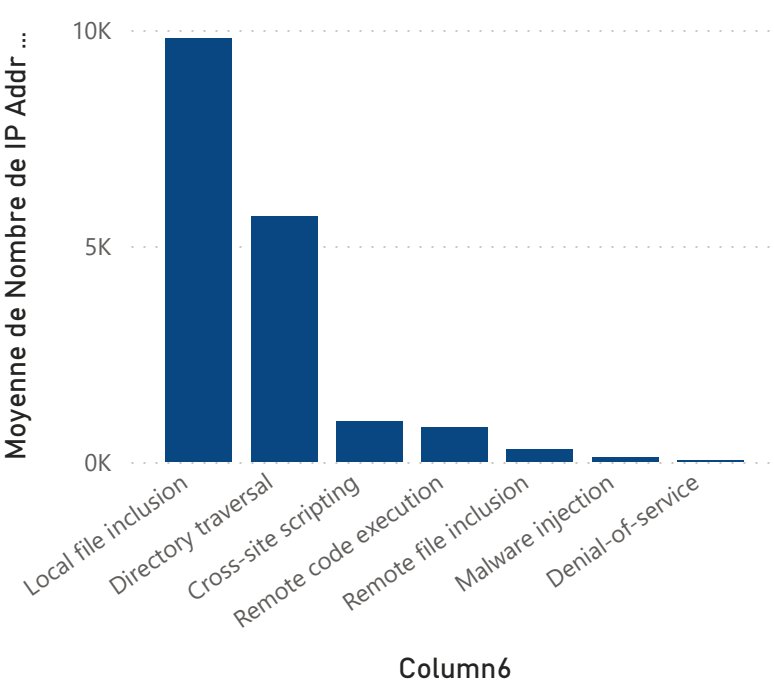


% of Grand Total

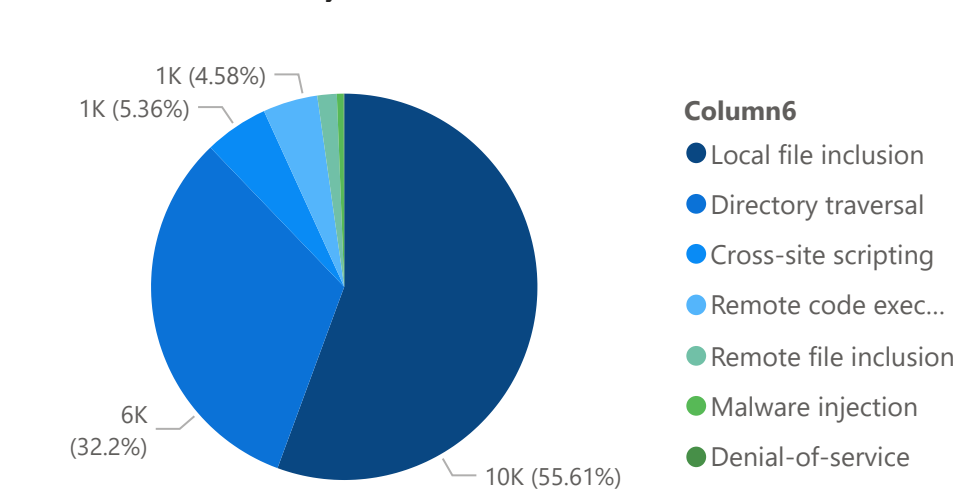


IP	Total Tentatives / IP	Date-Heure
201.6.53.88	200	[Tue Nov 15 12:48:08 2005]
210.245.233.251	200	[Tue Nov 29 06:12:12 2005]
220.194.61.230	105	[Thu Nov 17 21:46:53 2005]
200.94.105.213	93	[Tue Nov 22 05:43:21 2005]
219.239.227.58	76	[Sun Nov 20 14:36:29 2005]
218.144.240.75	53	[Thu Jul 21 03:37:30 2005]
218.144.240.75	48	[Thu Jul 21 03:37:28 2005]
218.144.240.75	47	[Thu Jul 21 03:37:24 2005]
218.144.240.75	44	[Thu Jul 21 03:37:26 2005]
218.144.240.75	44	[Thu Jul 21 03:37:27 2005]
218.144.240.75	44	[Thu Jul 21 03:37:29 2005]
218.144.240.75	42	[Thu Jul 21 03:37:31 2005]
218.144.240.75	40	[Thu Jul 21 03:37:32 2005]
12.5.232.2	39	[Thu Nov 24 07:48:32 2005]
202.133.98.6	37	[Sat Jun 11 03:03:10 2005]
210.245.233.251	35	[Tue Nov 29 06:12:13 2005]
<b>Total</b>	<b>17625</b>	

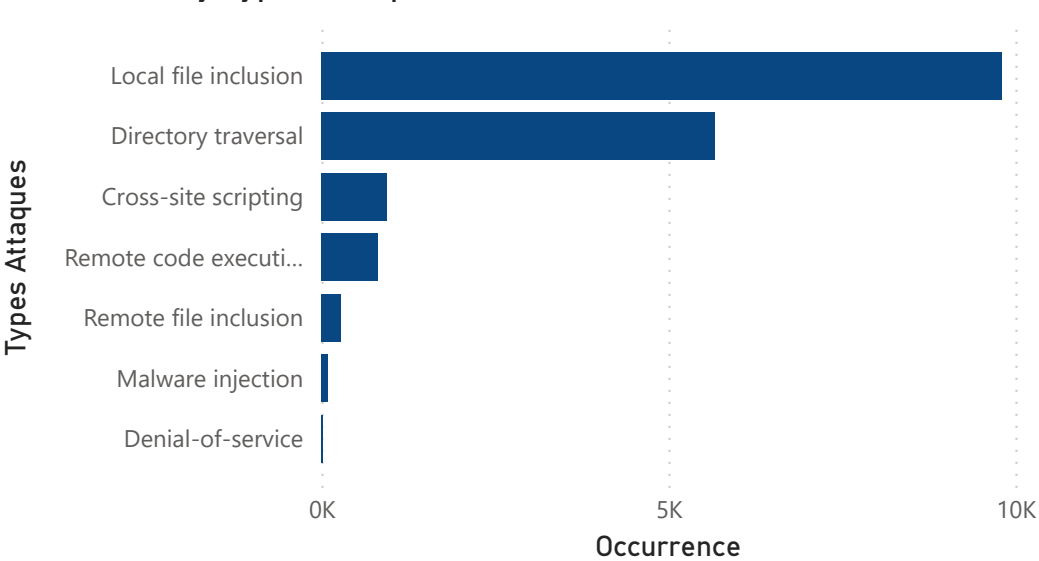
Moyenne de Nombre de IP Addr par Column6 by Column6



Total Tentatives / IP by Column6



Occurrence by Types Attaques



18K

Total Tentatives / IP

17.63K

Moyenne de Nombre de IP Ad...