

SALES PERFORMANCE DASHBOARD

DATE SELECTION

1/4/2011

12/31/2014



AVERAGE DISCOUNT

15.62%

Average of Discount

AVERAGE QUANTITY

3.79

Average of Quantity

TOTAL SALE

2.30M

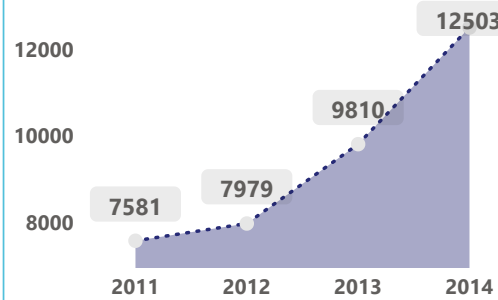
Sales

TOTAL PROFIT

286K

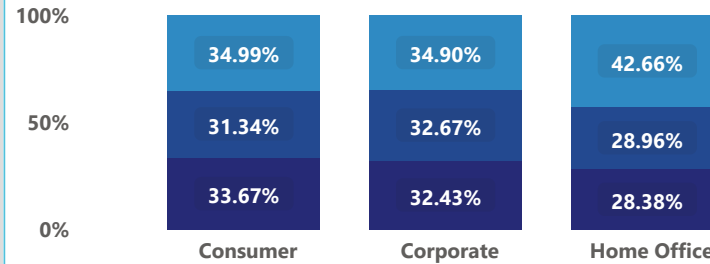
Profit

OF ORDERS

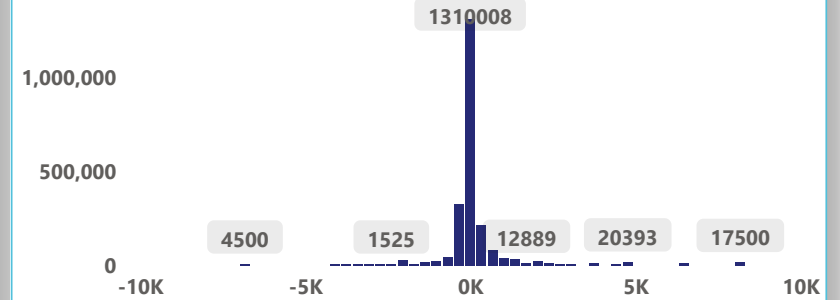


SALES BY SEGMENT & CATEGORY

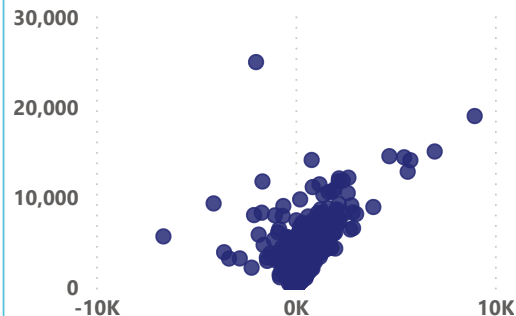
Category ● Furniture ● Office Supplies ● Technology



PROFIT IN BINS IN 1K

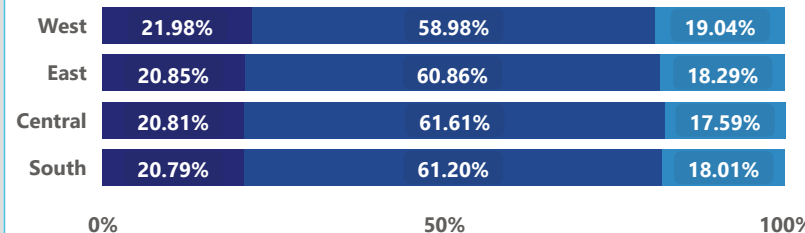


CUSTOMER SALES VS PROFIT



OF ORDERS BY REGION & CATEGORY

Category ● Furniture ● Office Supplies ● Technology



PROFIT BY CATEGORY

