

Sales and Transactions Reports by Period

Total Sales over the period amounts to \$147,429.38 and Total Number of Transactions is 305

Year

2016

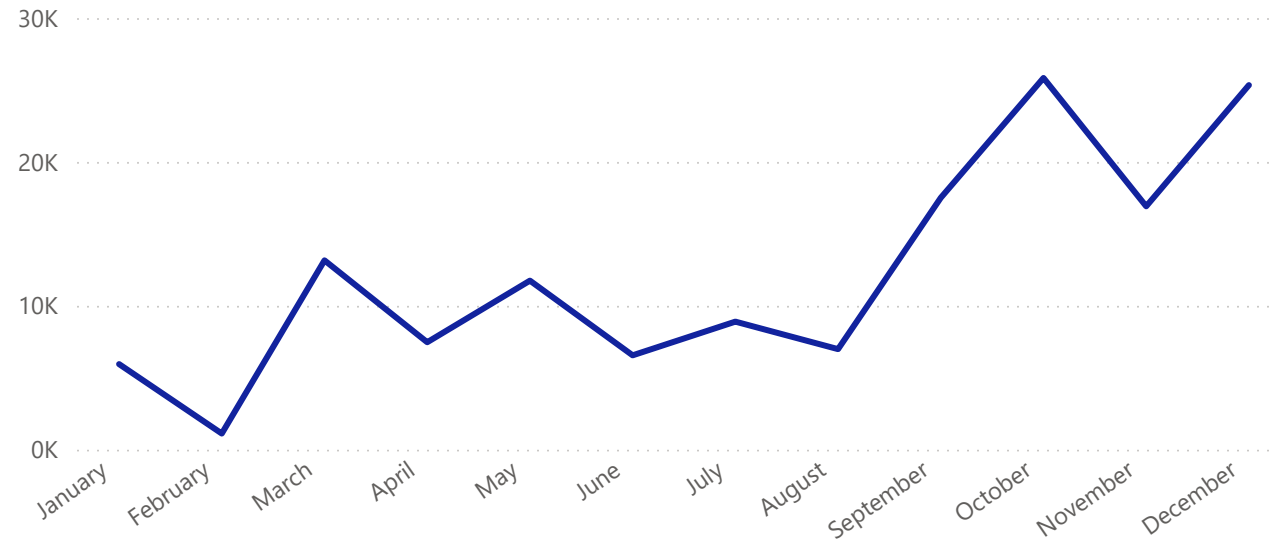
Region

Central

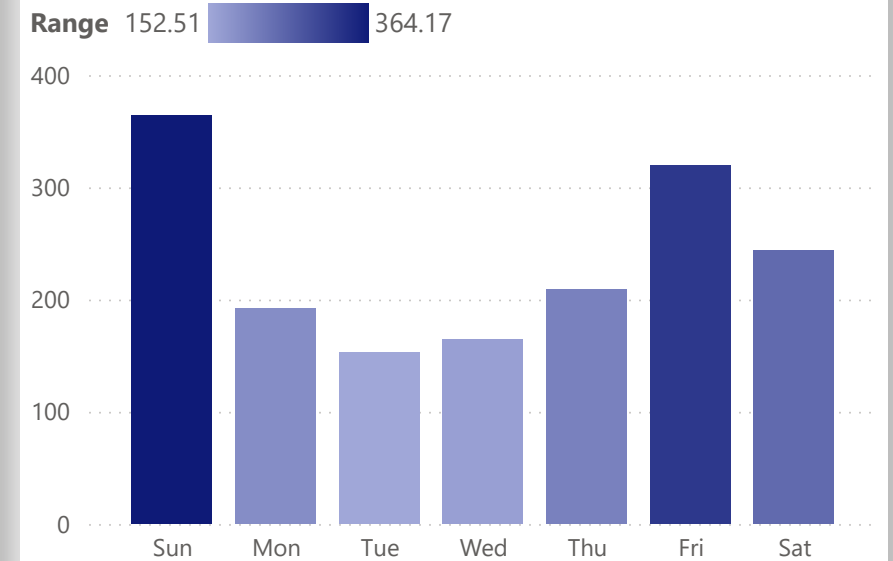
Category

All

How Sales trended over the months

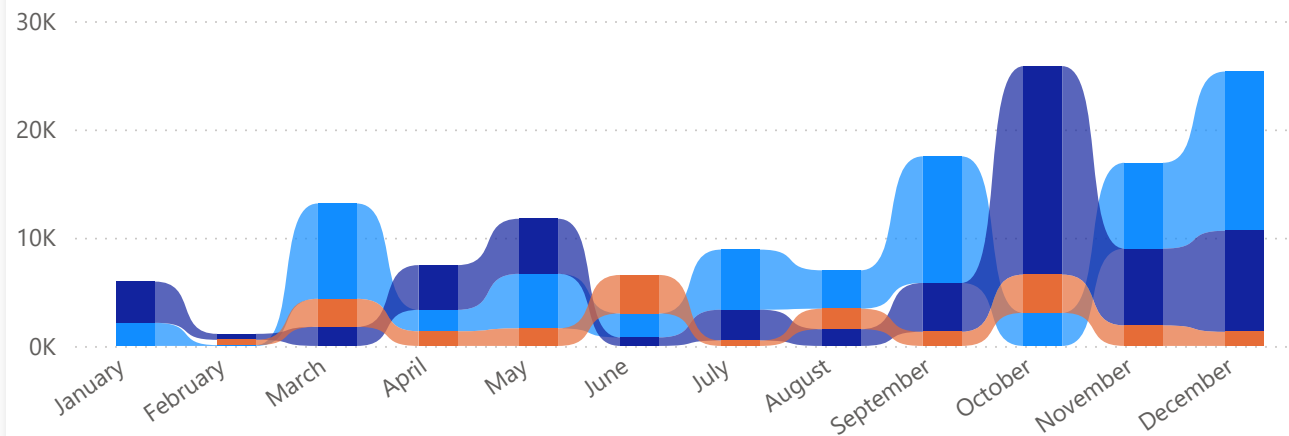


Average of Sales by Day of Week

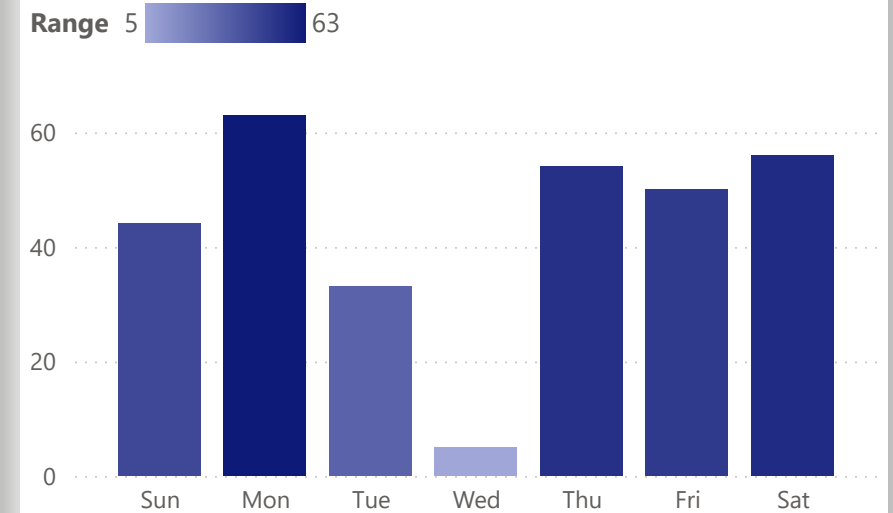


How Customer segment rank over the month

Segment ● Consumer ● Corporate ● Home Office





No of Transactions by Day of Week



Advanced Sales Exploration and Analysis

Total Sales over the period amounts to \$2,297,200.86 and Total Number of Transactions is 5009

Back to Default

 Help Q&A understand people better by adding synonyms. 

 Ask a question about your data  

Try one of these to get started

Top 5 states by sales

Show all suggestions

Sales and Transactions Reports by Location

Total Sales over the period amounts to **\$147,429.38** and Total Number of Transactions is **305**

Year

2016

Region

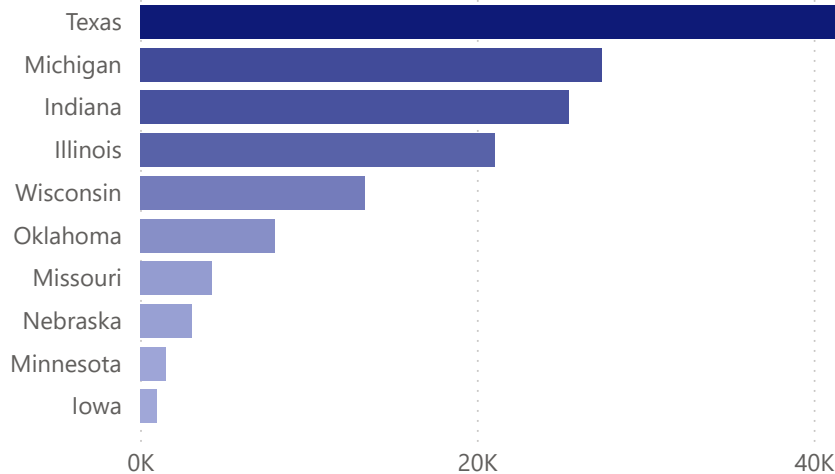
Central

Category

All

Top 10 States by Sales

Range 0.96K 41.69K

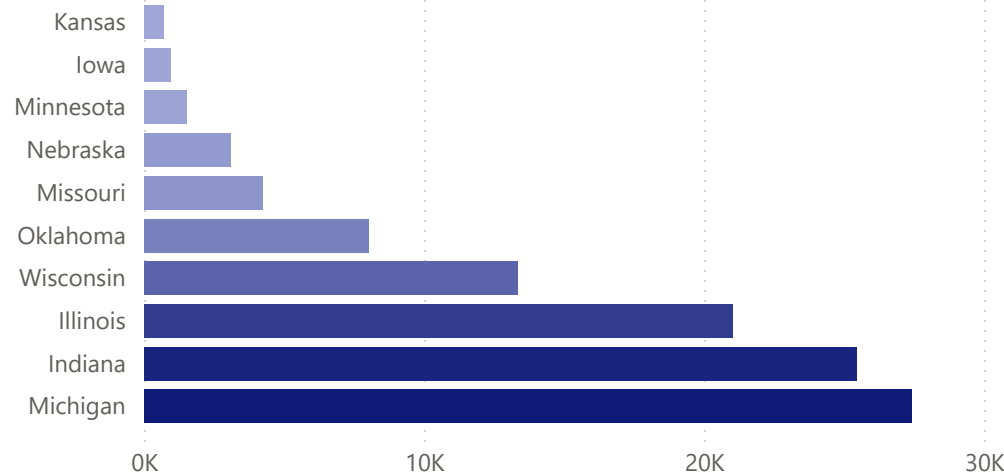


Percentage of the Transaction shipments of the Top 10 States

State	First Class	Same Day	Second Class	Standard Class
Illinois	14.93%	1.49%	22.39%	61.19%
Indiana	20.00%	5.00%	10.00%	65.00%
Iowa	16.67%	16.67%	33.33%	33.33%
Michigan	13.33%	3.33%	16.67%	66.67%
Minnesota	14.29%		28.57%	57.14%
Missouri			28.57%	71.43%
Nebraska	20.00%		20.00%	60.00%
Oklahoma	12.50%	12.50%	6.25%	68.75%
Texas	13.93%	4.92%	22.95%	58.20%
Wisconsin		5.00%	20.00%	75.00%

Bottom 10 States by Sales

Range 0.69K 27.42K



Sales distribution by City

