

COLLEGE CODE :-3108

COLLEGE NAME :-Jeppiaar Engineering College

DEPARTMENT :-Information Technology

STUDENT NM-ID:-864ede798ec83b4bdf74ce3e51474df8

ROLL NO :-310823205023

DATE :-15-05-2025

TECHNOLOGY-PROJECT NAME :-Energy Efficiency Optimization

SUBMITTED BY,

EBIMORES

Phase 5: Project Demonstration& Documentation

Title: Energy Efficiency Optimization

Abstract

The Energy Efficiency Optimization project aims to transform the way energy is consumed and conserved across various sectors, including industrial, commercial, and residential domains. By leveraging modern technologies such as machine learning, IoT-enabled sensors, and intelligent control systems, the project focuses on identifying energy inefficiencies and providing real-time solutions to mitigate waste. In this final phase, we emphasize the integration of predictive analytics, dynamic energy monitoring, and intelligent automation systems that adapt to real-world operational scenarios. This

document presents a detailed summary of the project journey, from conception to execution, outlining key implementation strategies, performance metrics, and technical documentation. It includes system architecture, source code references, evaluation reports, and future prospects. Designed with scalability and eco-consciousness in mind, this solution aspires to contribute significantly to the global effort in sustainable development.

1. Project Demonstration

Overview:

The Energy Efficiency Optimization system will be presented through a comprehensive demonstration tailored for stakeholders, highlighting key functionalities, performance benchmarks, and adaptive energy control mechanisms. This phase brings forward the practical implications of intelligent energy management, revealing how systems interact with real-time data sources to identify and resolve inefficiencies. The demonstration focuses on high-impact scenarios such as industrial load balancing, smart lighting systems, and HVAC optimization in commercial buildings. With real-time dashboards and predictive controls, stakeholders will observe how the system responds to fluctuating demands while maintaining optimal energy usage and minimizing environmental impact.

Demonstration Details:

- **System Walkthrough:** A live walkthrough showcasing the system's workflow, from energy consumption data acquisition to automated energy-saving actions.
- **Real-Time Monitoring:** Display of real-time data from IoT sensors such as electricity meters, temperature sensors, and motion detectors.
- **Optimization Algorithms:** Demonstration of how machine learning models adjust settings dynamically to achieve energy efficiency.
- **Performance Metrics:** Visualization of energy savings, load distribution, and peak-hour efficiency performance.
- **Security & Privacy:** Explanation of data encryption and system integrity checks in handling sensitive consumption data.

Outcome:

The demonstration will establish the system's ability to optimize energy consumption under various conditions, ensuring both cost-effectiveness and environmental sustainability. Stakeholders will witness first-hand how proactive energy strategies can be seamlessly integrated into existing infrastructures with minimal overhead.

2. Project Documentation

Overview:

Detailed documentation has been developed to support every aspect of the Energy Efficiency Optimization system. This comprehensive compilation includes architectural blueprints, algorithmic flowcharts, and user manuals for both end

users and system administrators. It ensures that future developers and users can maintain, expand, or replicate the system in other environments. The documentation also explains each module's role within the energy optimization pipeline, from sensor data collection to analytics and control logic. Accompanying diagrams provide clarity on system interdependencies, while code snippets and configuration guides enable quick onboarding for technical teams.

Documentation Sections:

- **System Architecture:** Visual and descriptive overview of system components, including IoT devices, data gateways, and optimization engines.
- **Code Documentation:** Annotated source code for all major modules including predictive models, control loops, and database operations.
- **User Guide:** Instructions for end users on configuring smart energy systems and interpreting performance feedback.
- **Administrator Guide:** Guidelines for network configuration, sensor calibration, and system updates.
- **Testing Reports:** Comprehensive test results covering performance efficiency, fault tolerance, and energy-saving accuracy.

Outcome: This documentation ensures that all components of the system are transparent and reproducible. It serves as a reference manual and a roadmap for enhancements, facilitating long-term maintenance and scaling to more complex environments.

3. Feedback and Final Adjustments

Overview:

Following the demonstration phase, structured feedback will be gathered from academic supervisors, industry stakeholders, and a selected group of pilot users. Their observations regarding system responsiveness, energy savings, and usability will provide a valuable foundation for final adjustments. The feedback process is critical for identifying edge cases and improving user experience. Areas such as interface design, control timing, and data accuracy will be refined based on constructive suggestions to align the system closer to user expectations and practical demands.

Steps:

- **Feedback Collection:** Opinions and suggestions will be gathered via interviews, structured forms, and performance logs during real-time tests.
- **Refinement:** System refinements will include code optimization, energy-saving calibration, and interface responsiveness adjustments.
- **Final Testing:** After refinements, the system will be rigorously tested again under controlled and live conditions to ensure stability, accuracy, and scalability.

Outcome:

The refined system will reflect the cumulative feedback from experts and end-users, ensuring a well-rounded, efficient, and user-friendly solution that's ready for widespread deployment.

4. Final Project Report Submission

Overview:

The final project report captures a detailed chronicle of the Energy Efficiency Optimization initiative. It

2

outlines objectives, key developments, technical achievements, and strategic learnings throughout all

phases of the project. This report also serves as a technical dossier and strategic planning document for future scalability and sustainability efforts, integrating performance metrics, test outcomes, and future expansion strategies.

Report Sections:

- **Executive Summary:** High-level summary capturing project vision, strategy, and key milestones.
- **Phase Breakdown:** Detailed analysis of each project phase, from requirement gathering and design to testing and deployment.
- **Challenges & Solutions:** Description of real-world challenges like sensor calibration discrepancies and response latency, along with implemented solutions.
- **Outcomes:** Summary of results achieved, energy conserved, and performance under simulated and real conditions.

Outcome

The report concludes with an in-depth analysis of the system's performance and readiness, providing documentation essential for academic review and industrial implementation.

5. Project Handover and Future Works

Overview:

This section covers the final handover of the Energy Efficiency Optimization system, accompanied by a plan for future development. Documentation, codebase, user manuals, and testing reports will be transferred to the next phase of stakeholders or maintainers. The project's modular design facilitates seamless enhancements, allowing future developers to add features such as renewable energy integration, AI-powered anomaly detection, and integration with smart grid systems.

Handover Details:

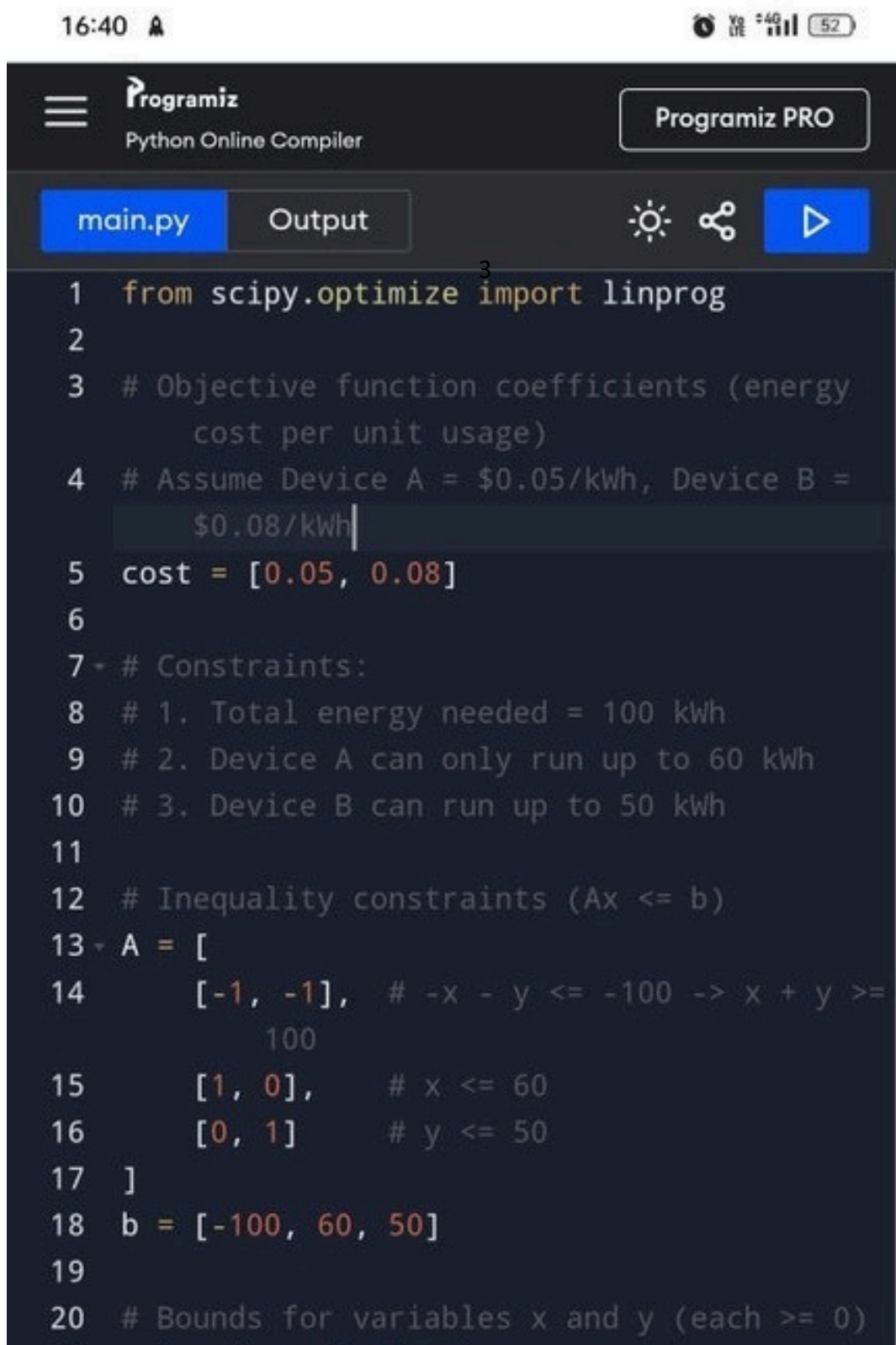
- **Next Steps:** Recommendations include implementing adaptive learning algorithms, expanding sensor compatibility, and deploying in additional facilities.
- **Documentation Delivery:** All necessary documents, code repositories, and user support

guides will be included. • Maintenance Guidelines: Long-term maintenance procedures, update cycles, and troubleshooting protocols will be specified.

Outcome:

The system will be officially transitioned with a roadmap that ensures continuity and paves the way for future enhancements. This guarantees that the energy optimization framework continues to evolve in alignment with advancing technologies and broader energy goals.


Screenshots of source code and Working final project.



```
16:40  4G  52%  
Programiz  
Python Online Compiler  
Programiz PRO  
main.py  Output  [Settings] [Share] [Run]  
1  from scipy.optimize import linprog  
2  
3  # Objective function coefficients (energy  
   cost per unit usage)  
4  # Assume Device A = $0.05/kWh, Device B =  
   $0.08/kWh  
5  cost = [0.05, 0.08]  
6  
7  # Constraints:  
8  # 1. Total energy needed = 100 kWh  
9  # 2. Device A can only run up to 60 kWh  
10 # 3. Device B can run up to 50 kWh  
11  
12 # Inequality constraints (Ax <= b)  
13 A = [  
14     [-1, -1], # -x - y <= -100 -> x + y >=  
           100  
15     [1, 0],   # x <= 60  
16     [0, 1],   # y <= 50  
17 ]  
18 b = [-100, 60, 50]  
19  
20 # Bounds for variables x and y (each >= 0)
```

```
    = 'highs' )  
26  
27 - if result.success:
```




Run

**Programiz**
Python Online Compiler

Programiz PRO

main.py

Output



Energy waste: 5.9999999999999997 kWh

=== Code Execution Successful ===

5