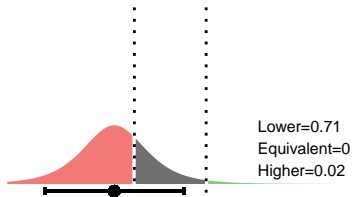
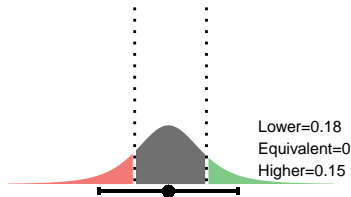


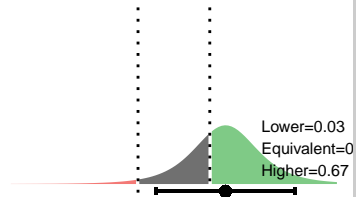
Sample mean 170cm



Sample mean 177.5cm

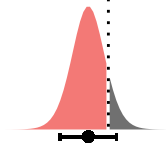


Sample mean 185cm

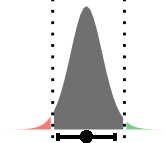


N=5

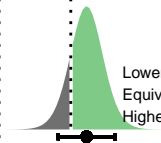
Lower=0.88
Equivalent=0
Higher=0



Lower=0.03
Equivalent=0
Higher=0.02

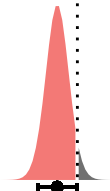


Lower=0
Equivalent=0
Higher=0.83



N=20

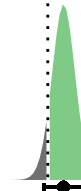
Lower=0.96
Equivalent=0
Higher=0



Lower=0
Equivalent=1
Higher=0



Lower=0
Equivalent=0
Higher=0.91



N=40