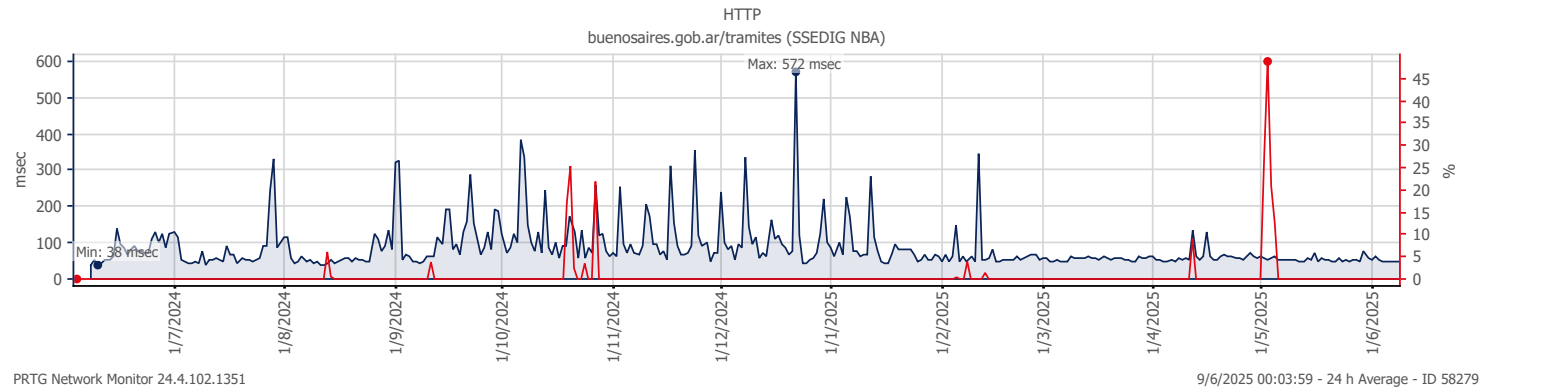
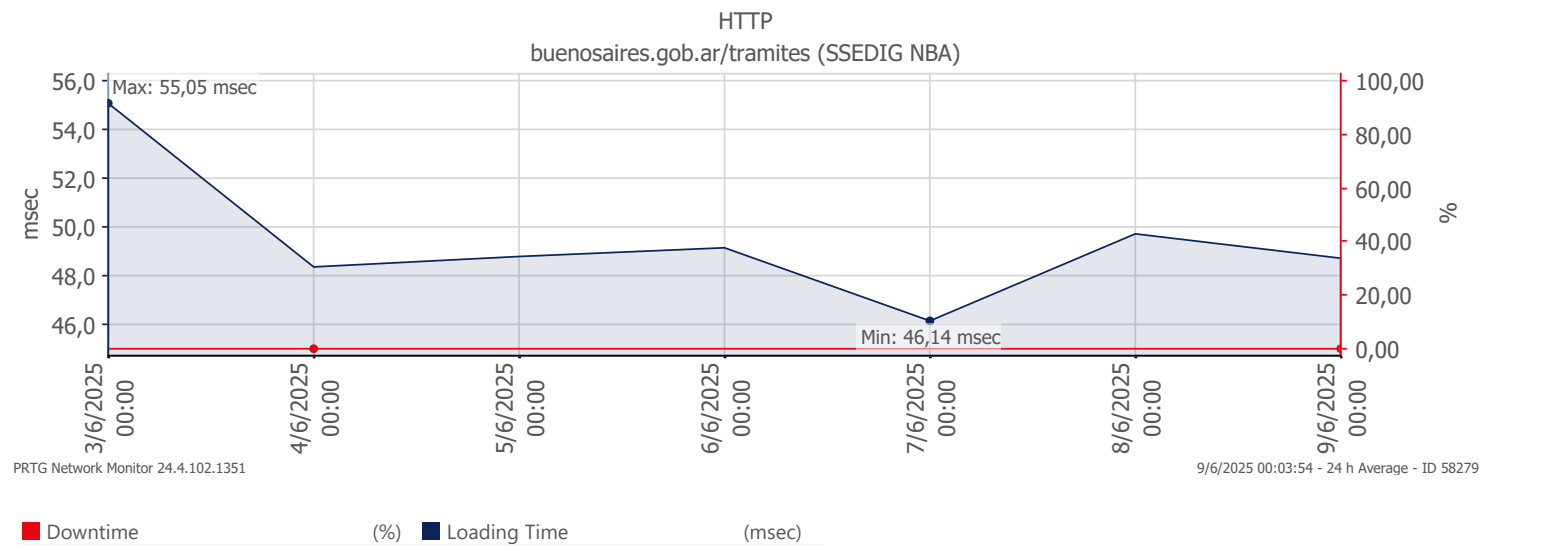


944790 Envío de Uptime SSED DGEDIG: HTTP

Report Time Span:	2/6/2025 00:00:00 - 9/6/2025 00:00:00			
Report Hours:	24 / 7			
Sensor Type:	HTTP (5 m Interval)			
Probe, Group, Device:	PRTG-SONDA 6 > DGEDIG > buenosaires.gob.ar/tramites (SSEDIG NBA)			
Uptime Stats:	Up:	100 %	[06d 23h 55m 01s]	Down: 0 % [00s]
Request Stats:	Good:	100 %	[2016]	Failed: 0 % [0]
Average (Loading Time):	49 msec			



Channel	Average	Percentile (95th)
Loading Time	49 msec	61 msec

Date Time	Loading Time	Downtime	Percentile (Loading Time)	Coverage
Averages (of 7 values)	49 msec	0 %		100 %

Date Time	Loading Time	Downtime	Percentile (Loading Time)	Coverage
8/6/2025	49 msec	0 %	51 msec	100 %
7/6/2025	50 msec	0 %	57 msec	100 %
6/6/2025	46 msec	0 %	54 msec	100 %
5/6/2025	49 msec	0 %	68 msec	100 %
4/6/2025	49 msec	0 %	62 msec	100 %
3/6/2025	48 msec	0 %	62 msec	100 %

Date Time	Loading Time	Downtime	Percentile (Loading Time)	Coverage
2/6/2025	55 msec	0 %	67 msec	100 %

### Sensor Status History

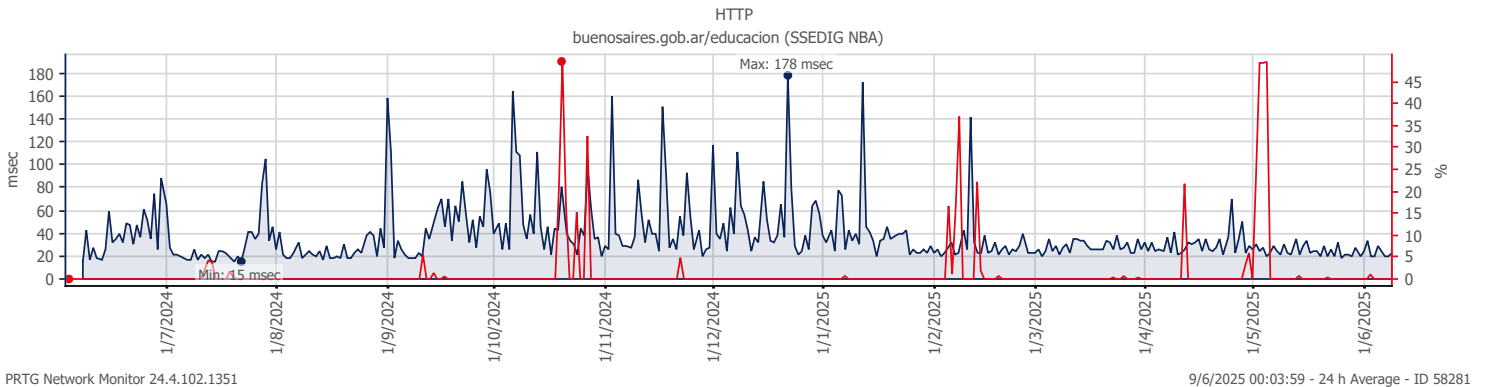
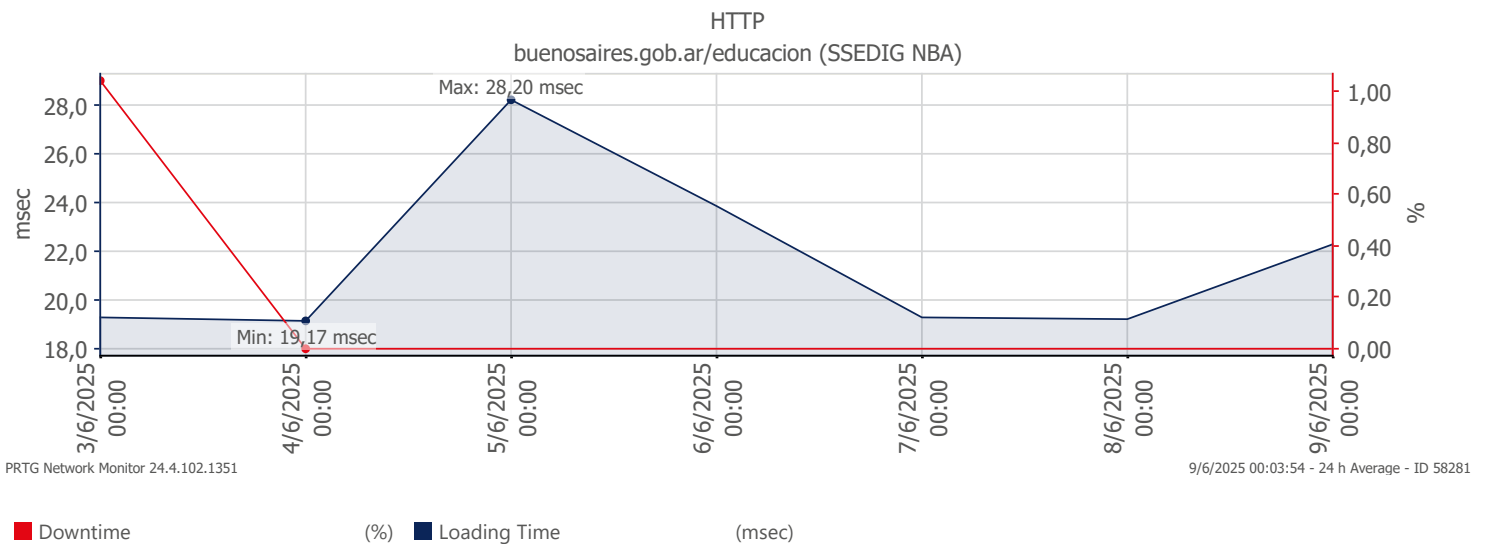
Status	Date Time		
Up	2/6/2025 00:04:42 – 8/6/2025 23:59:43	<div></div>	(=06d 23h 55m 01s)
Unknown	2/6/2025 00:00:00 – 2/6/2025 00:04:42	<div></div>	(=04m 42s)


**PAESSLER**
24.4.102.1351+

9/6/2025 00:03:49

## 944790 Envío de Uptime SSED DGEDIG: HTTP

Report Time Span:	2/6/2025 00:00:00 - 9/6/2025 00:00:00			
Report Hours:	24 / 7			
Sensor Type:	HTTP (5 m Interval)			
Probe, Group, Device:	PRTG-SONDA 6 > DGEDIG > buenosaires.gob.ar/educacion (SSEDIG NBA)			
Uptime Stats:	Up:	99,851 %	[06d 23h 44m 13s]	Down: 0,149 % [15m 00s]
Request Stats:	Good:	98,867 %	[2007]	Failed: 1,133 % [23]
Average (Loading Time):	22 msec			



Channel	Average	Percentile (95th)
Loading Time	22 msec	26 msec

Date Time	Loading Time	Downtime	Percentile (Loading Time)	Coverage
Averages (of 7 values)	22 msec	<1 %		100 %

Date Time	Loading Time	Downtime	Percentile (Loading Time)	Coverage
8/6/2025	22 msec	0 %	24 msec	100 %
7/6/2025	19 msec	0 %	25 msec	100 %
6/6/2025	19 msec	0 %	25 msec	100 %
5/6/2025	24 msec	0 %	33 msec	100 %
4/6/2025	28 msec	0 %	26 msec	100 %
3/6/2025	19 msec	0 %	24 msec	100 %

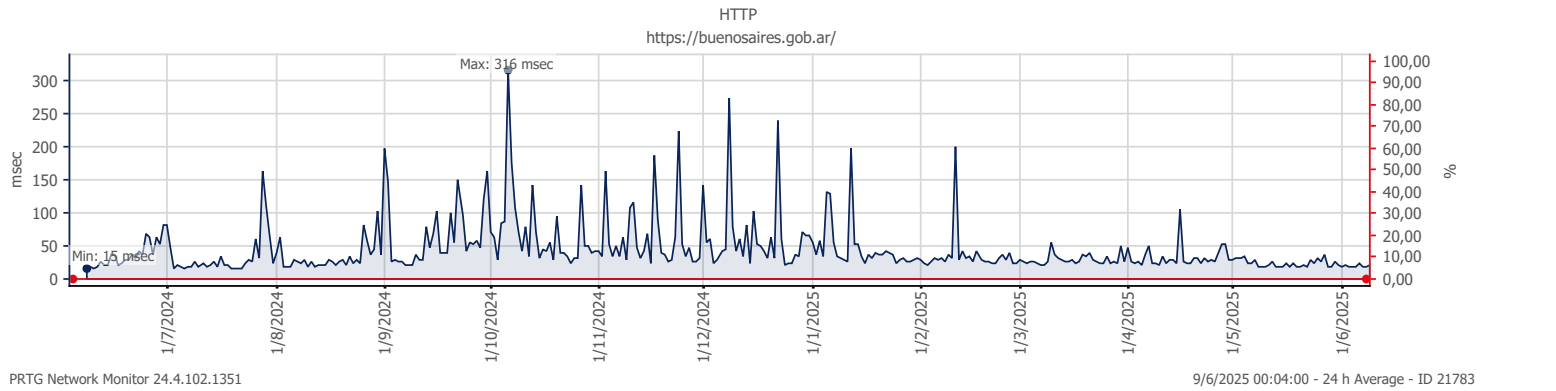
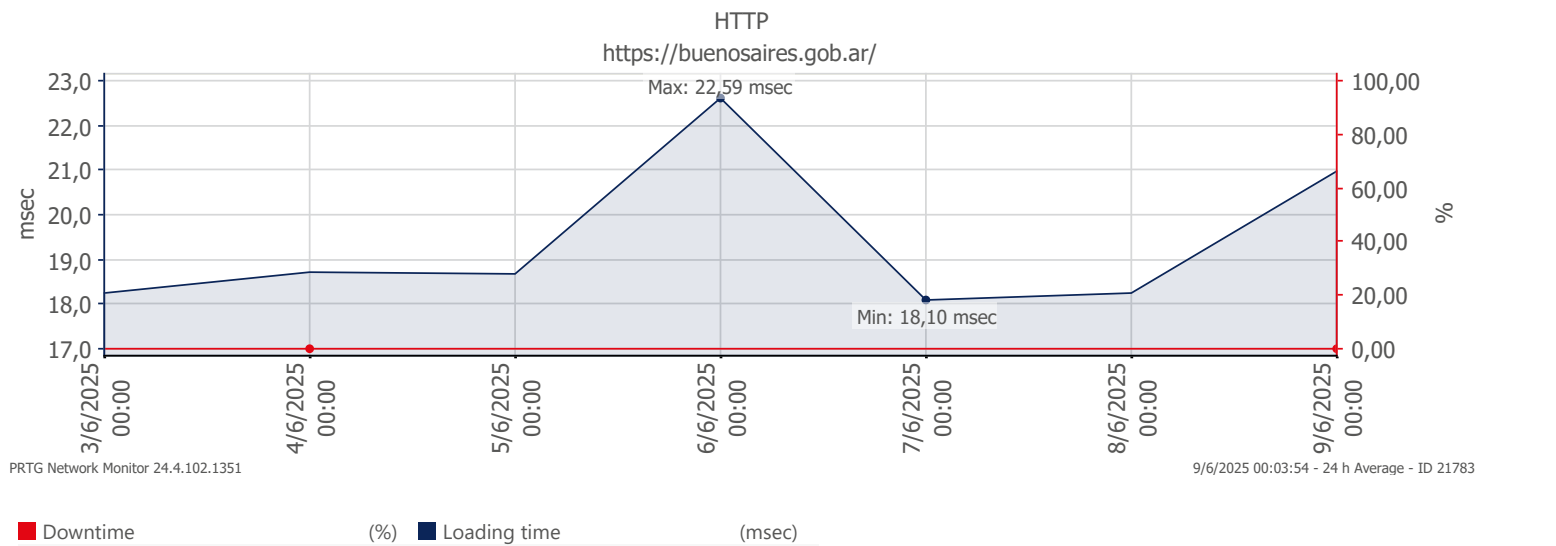
Date Time	Loading Time	Downtime	Percentile (Loading Time)	Coverage
2/6/2025	19 msec	1 %	25 msec	100 %

### Sensor Status History

Status	Date Time		
Up	2/6/2025 17:35:47 – 9/6/2025 00:00:00	<div></div>	(=06d 06h 24m 12s)
Down	2/6/2025 17:30:47 – 2/6/2025 17:35:47	<div></div>	(=04m 59s)
Up	2/6/2025 15:25:47 – 2/6/2025 17:30:47	<div></div>	(=02h 05m 00s)
Down	2/6/2025 15:15:47 – 2/6/2025 15:25:47	<div></div>	(=09m 59s)
Up	2/6/2025 00:00:47 – 2/6/2025 15:15:47	<div></div>	(=15h 14m 59s)
Unknown	2/6/2025 00:00:00 – 2/6/2025 00:00:47	<div></div>	(=47s)

944790 Envío de Uptime SSED DGEDIG: HTTP

Report Time Span:	2/6/2025 00:00:00 - 9/6/2025 00:00:00			
Report Hours:	24 / 7			
Sensor Type:	HTTP (5 m Interval)			
Probe, Group, Device:	PRTG-SONDA 6 > DGEDIG > https://buenosaires.gob.ar/			
Uptime Stats:	Up:	100 % <div></div> [06d 23h 56m 29s]	Down:	0 % <div></div> [00s]
Request Stats:	Good:	100 % <div></div> [2017]	Failed:	0 % <div></div> [0]
Average (Loading time):	19 msec			



Channel	Average	Percentile (95th)
Loading time	19 msec	26 msec

Date Time	Loading time	Downtime	Percentile (Loading time)	Coverage
Averages (of 7 values)	19 msec	0 %		100 %

Date Time	Loading time	Downtime	Percentile (Loading time)	Coverage
8/6/2025	21 msec	0 %	23 msec	100 %
7/6/2025	18 msec	0 %	27 msec	100 %
6/6/2025	18 msec	0 %	23 msec	100 %
5/6/2025	23 msec	0 %	30 msec	100 %
4/6/2025	19 msec	0 %	25 msec	100 %
3/6/2025	19 msec	0 %	27 msec	100 %

Date Time	Loading time	Downtime	Percentile (Loading time)	Coverage
2/6/2025	18 msec	0 %	26 msec	100 %

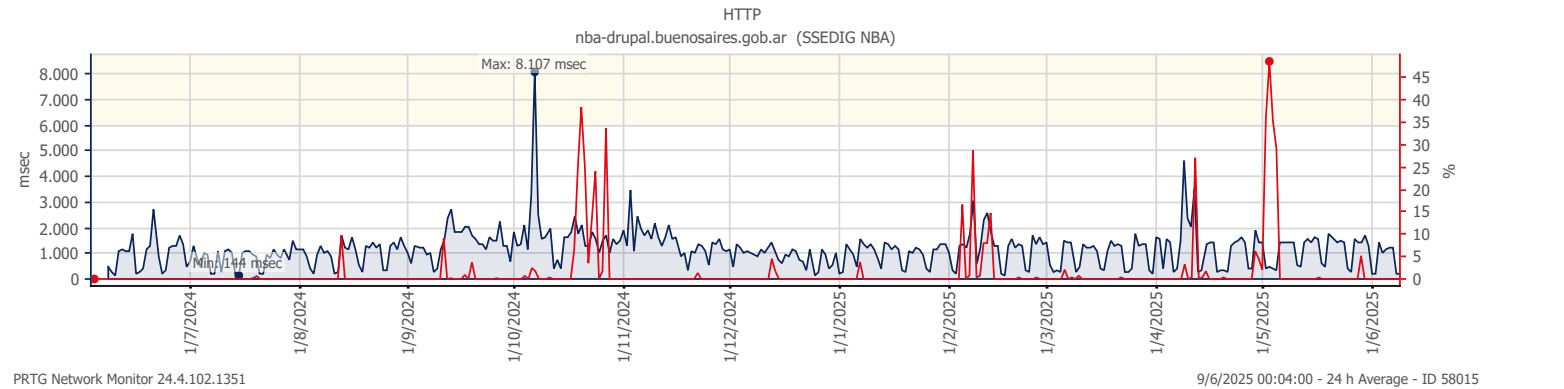
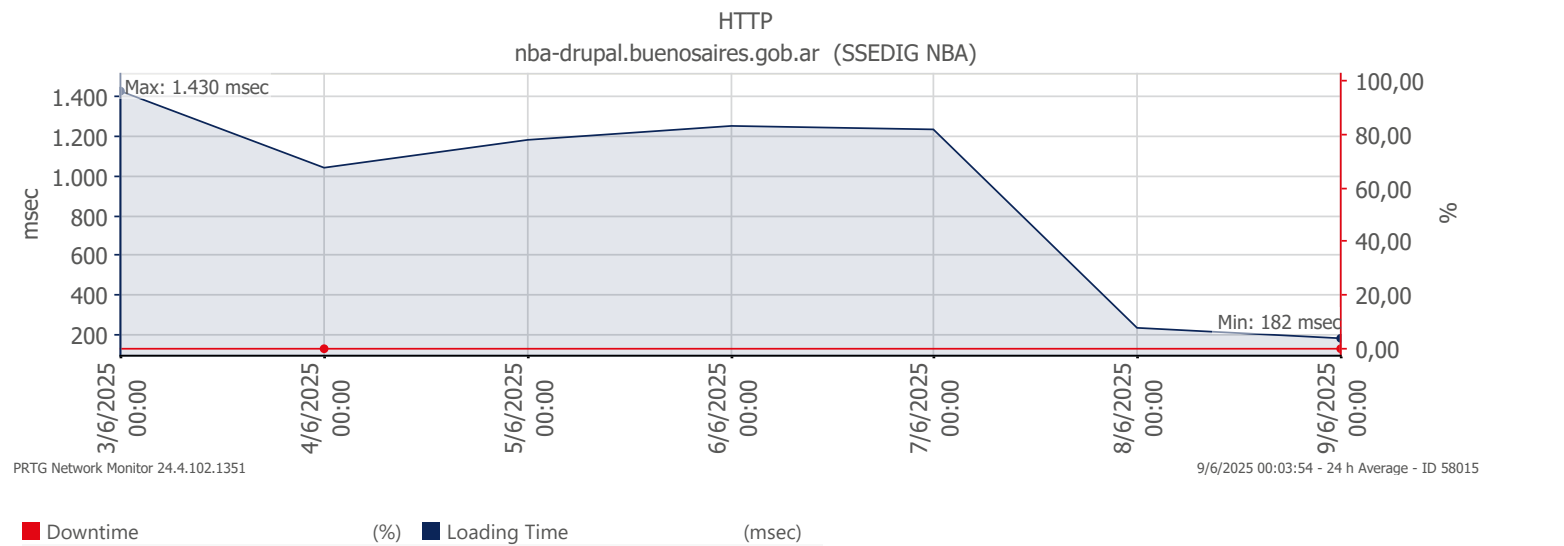
### Sensor Status History

Status	Date Time	
Up	2/6/2025 00:03:31 – 9/6/2025 00:00:00	<div></div> (=06d 23h 56m 28s)
Unknown	2/6/2025 00:00:00 – 2/6/2025 00:03:31	<div></div> (=03m 31s)


**PAESSLER**
24.4.102.1351+
🕒 9/6/2025 00:03:51

944790 Envío de Uptime SSED DGEDIG: HTTP

Report Time Span:	2/6/2025 00:00:00 - 9/6/2025 00:00:00			
Report Hours:	24 / 7			
Sensor Type:	HTTP (5 m Interval)			
Probe, Group, Device:	PRTG-SONDA 6 > ASH y NBA-DRUPAL > nba-drupal.buenosaires.gob.ar (SSEDIG NBA)			
Uptime Stats:	Up:	100 % <div></div> [06d 23h 58m 13s]	Down:	0 % <div></div> [00s]
Request Stats:	Good:	99,95 % <div></div> [2017]	Failed:	0,05 % <div></div> [1]
Average (Loading Time):	937 msec			



Channel	Average	Percentile (95th)
Loading Time	937 msec	3.642 msec

Date Time	Loading Time	Downtime	Percentile (Loading Time)	Coverage
Averages (of 7 values)	937 msec	0 %		100 %

Date Time	Loading Time	Downtime	Percentile (Loading Time)	Coverage
8/6/2025	182 msec	0 %	2.007 msec	100 %
7/6/2025	234 msec	0 %	2.471 msec	100 %
6/6/2025	1.235 msec	0 %	3.697 msec	100 %
5/6/2025	1.254 msec	0 %	3.645 msec	100 %
4/6/2025	1.182 msec	0 %	3.643 msec	100 %
3/6/2025	1.040 msec	0 %	3.664 msec	100 %

Date Time	Loading Time	Downtime	Percentile (Loading Time)	Coverage
2/6/2025	1.430 msec	0 %	3.847 msec	100 %

### Sensor Status History

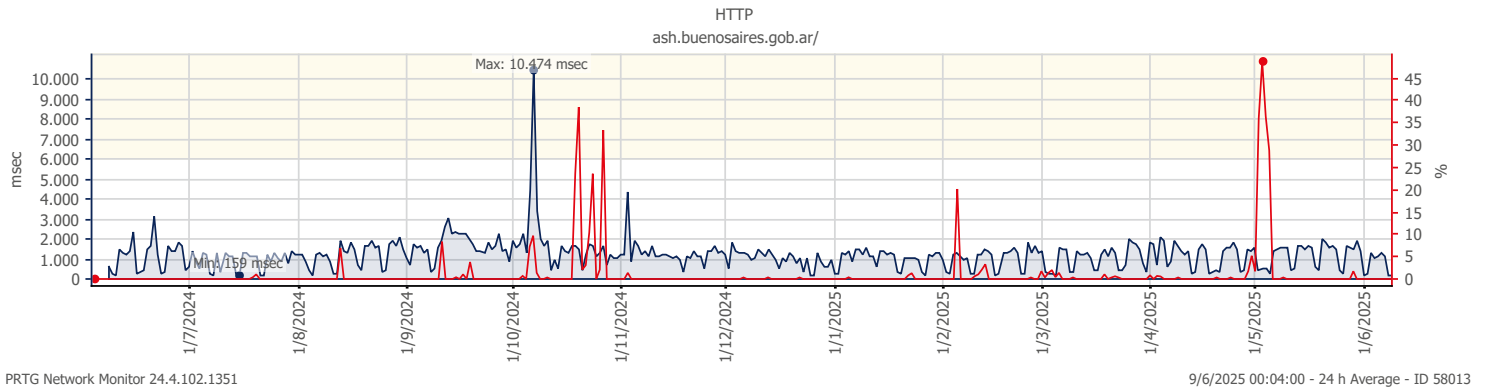
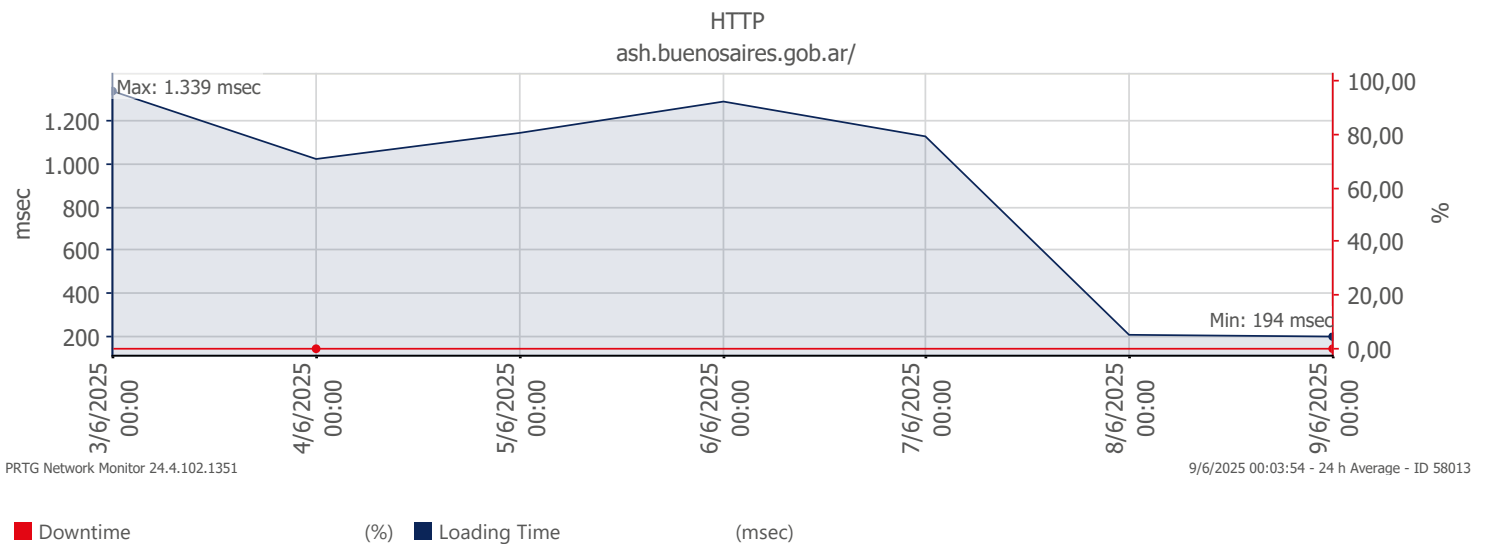
Status	Date Time	
Up	2/6/2025 00:01:47 – 9/6/2025 00:00:00	<div></div> (=06d 23h 58m 12s)
Unknown	2/6/2025 00:00:00 – 2/6/2025 00:01:47	<div></div> (=01m 47s)


**PAESSLER**
24.4.102.1351+
🕒 9/6/2025 00:03:52



## 944790 Envío de Uptime SSED DGEDIG: HTTP

Report Time Span:	2/6/2025 00:00:00 - 9/6/2025 00:00:00			
Report Hours:	24 / 7			
Sensor Type:	HTTP (5 m Interval)			
Probe, Group, Device:	PRTG-SONDA 6 > ASH y NBA-DRUPAL > ash.buenosaires.gob.ar/			
Uptime Stats:	Up:	100 %	[06d 23h 56m 21s]	Down: 0 % [00s]
Request Stats:	Good:	99,95 %	[2018]	Failed: 0,05 % [1]
Average (Loading Time):	905 msec			



Channel	Average	Percentile (95th)
Loading Time	905 msec	3.664 msec

Date Time	Loading Time	Downtime	Percentile (Loading Time)	Coverage
Averages (of 7 values)	905 msec	0 %		100 %

Date Time	Loading Time	Downtime	Percentile (Loading Time)	Coverage
8/6/2025	194 msec	0 %	2.157 msec	100 %
7/6/2025	208 msec	0 %	2.190 msec	100 %
6/6/2025	1.131 msec	0 %	3.691 msec	100 %
5/6/2025	1.289 msec	0 %	3.883 msec	100 %
4/6/2025	1.143 msec	0 %	3.782 msec	100 %
3/6/2025	1.028 msec	0 %	3.799 msec	100 %

Date Time	Loading Time	Downtime	Percentile (Loading Time)	Coverage
2/6/2025	1.339 msec	0 %	3.979 msec	100 %

### Sensor Status History

Status	Date Time	
Up	2/6/2025 00:03:39 – 9/6/2025 00:00:00	<div></div> (=06d 23h 56m 20s)
Unknown	2/6/2025 00:00:00 – 2/6/2025 00:03:39	<div></div> (=03m 39s)


**PAESSLER**
24.4.102.1351+

9/6/2025 00:03:53