



# ADIDAS US SALES ANALYSIS

Region

All

Invoice Date

01/01/2020

31/12/2021

TOTAL SALES

\$899.9M

OPERATING PROFIT

\$332.13M

AVG PRICE PER UNIT

\$45

UNITS SOLD

2M

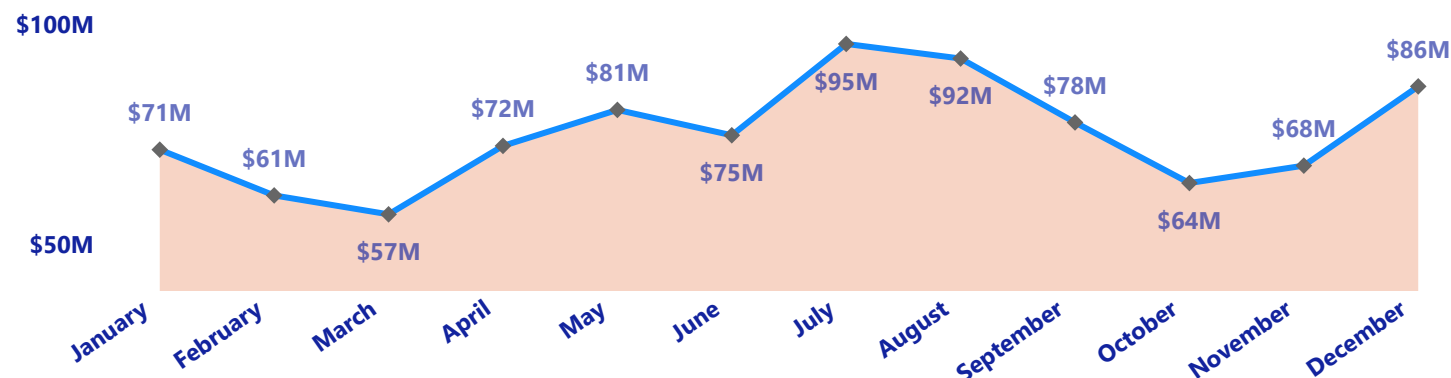
AVG UNITS  
SOLD

257

OPERATING MARGIN

42%

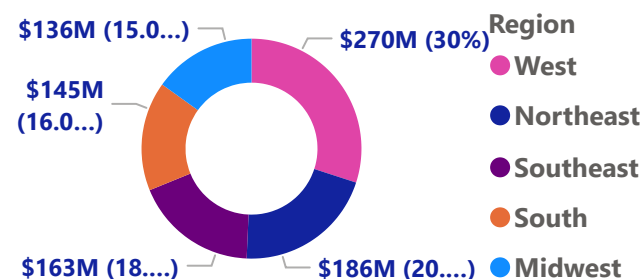
## TOTAL SALE BY MONTH




## TOTAL SALE BY STATE



## TOTAL SALE BY REGION



## TOTAL SALE BY PRODUCT



## TOTAL SALE BY RETAILER

