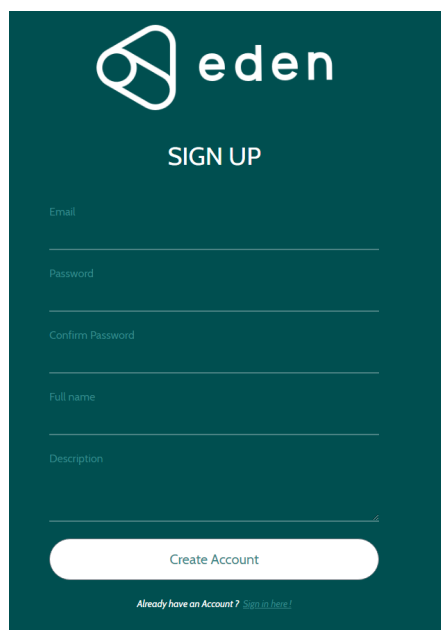


User's Manual

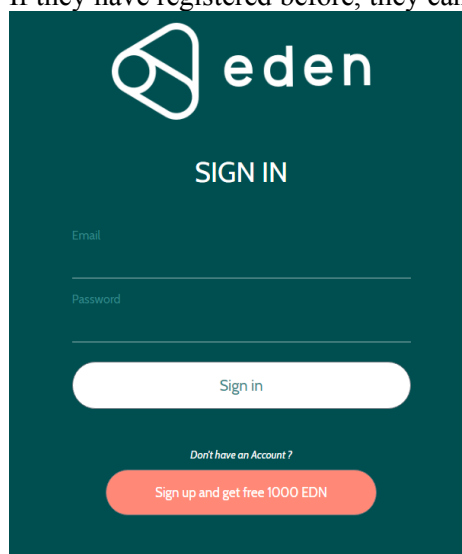
1.0 GETTING STARTED

1.1 Logging On

Each individual user will need to email a form that can be acquired on the Showcase website. From there, system will register email, the username and password. Users can access immediately after registering and achieve 1000 EDN

The image shows a 'SIGN UP' form for Edenchain. At the top is the Edenchain logo, which consists of a stylized white 'e' inside a dark teal circle, followed by the word 'eden' in a white sans-serif font. Below the logo, the text 'SIGN UP' is centered in white. The form contains five input fields, each with a label above it: 'Email', 'Password', 'Confirm Password', 'Full name', and 'Description'. Each field is represented by a horizontal line. At the bottom of the form is a large, rounded white button with the text 'Create Account' in dark teal. Below the button, there is a link that reads 'Already have an Account? [Sign in here!](#)' in a small, light teal font.

If they have registered before, they can logon through the Showcase's main page.



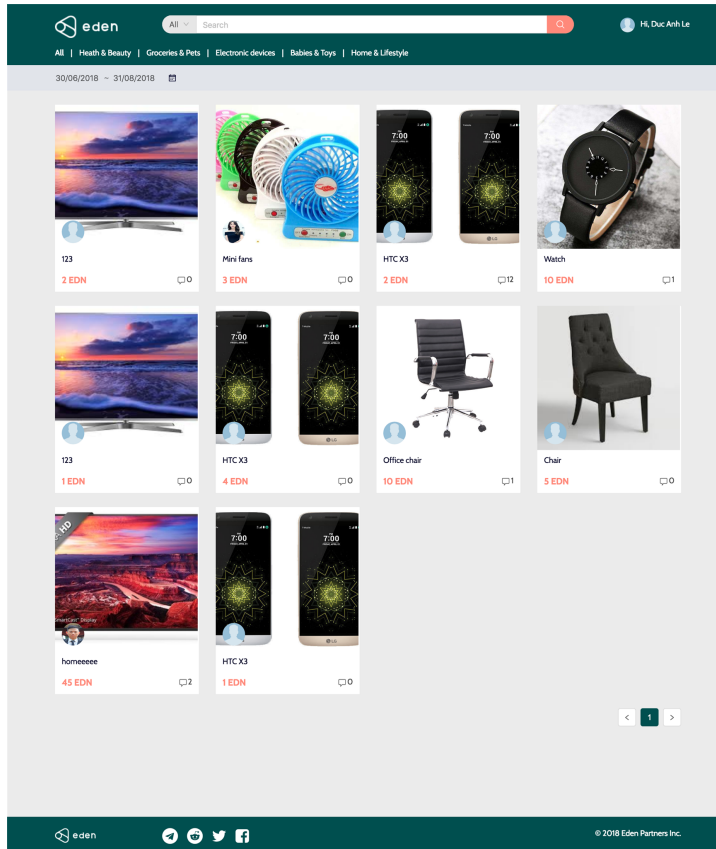
1.2 User Menu

When an user goes to main page, there will be a top header menu (that will appear when user clicks on his own name) containing menu links that appear also on the top-right-hand side menu. On the center, there will be the market and below that, user can view list of all products that are sold by sellers.

- My info
- My Dashboard
- Revenue
- Transaction List
- Product Management
- Message box
- Sign Out

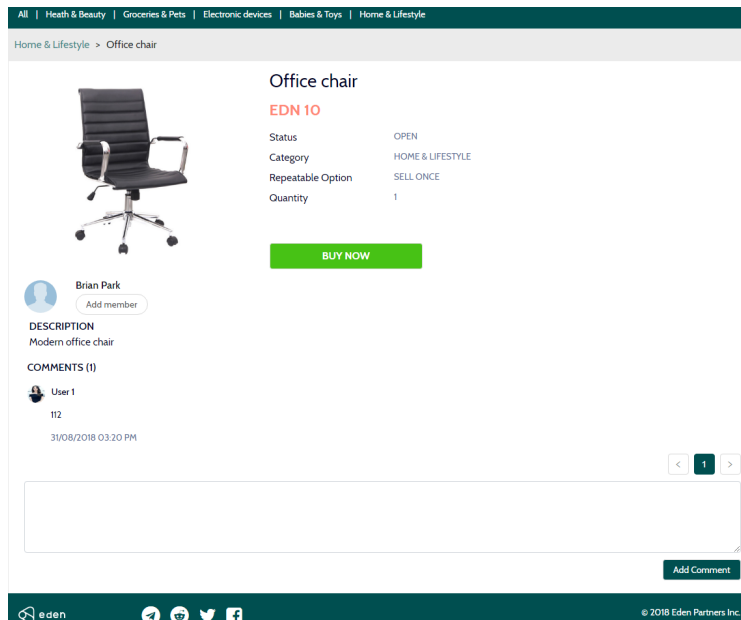
2. Store

This link will redirect the user back to the Market main page. User can view list by categories, date or search by name of product



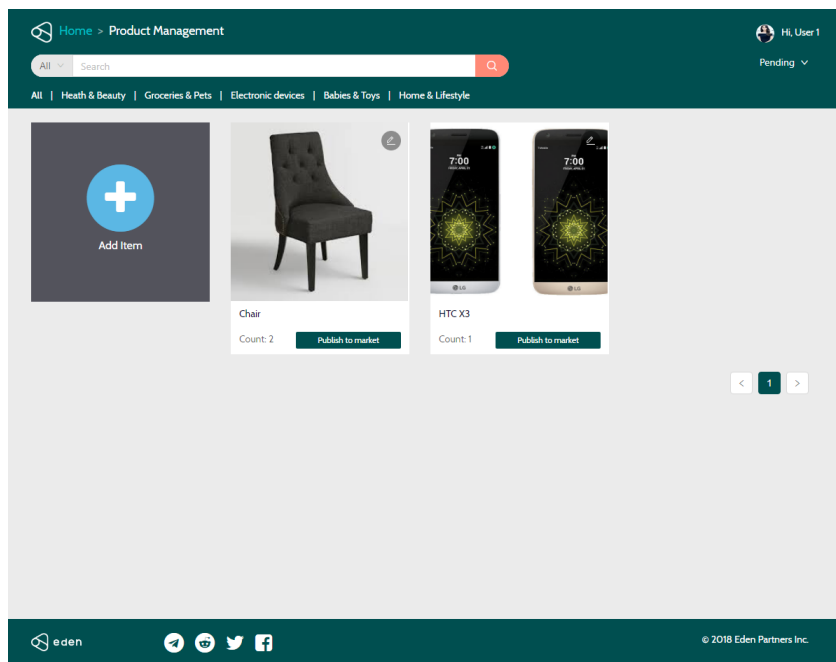
2.1. Item details

This link takes the user to the details of item that describe information, price, seller and comment of other users about this product. From there user can buy item or add seller as his member, also leave comment for this item.




2.2 Product management

This link will take the user to a page in which they can create items and manage items that he bought on market.





2.2.1 New assets

This link will take the user to create new item and publish to Market

 Home > New Assets Hi, User 1

Product Image



Information






Category Electronic devices

Item Name Mini Fans

Description The clip-on fans stylish appearance and exquisite design make you feel cool in summer. The body is made of high-quality ABS. It has a strong structure and pressure resistance and is safe to use. This is a must-have for summer.

Count 1

Create Cancel

     © 2018 Eden Partners Inc.


The screenshot shows the 'Register To Market' modal form on the Edenchain Product Management page. The background is a dark teal header with 'Home > Product Management' and a user profile 'Hi, User 1'. Below the header is a search bar and a category list: 'All | Heath & Beauty | Groceries & Pets | Electronic devices | Babies & Toys | Home & Lifestyle'. The modal form is white and contains the following fields and options:

- Price:** A text input with '0' and a dropdown menu set to 'EDN'.
- Quantity:** A text input with '0'.
- Repeatable:** Two radio button options: 'Execute One' (selected) and 'Execute One per Participant'.
- Limit to public key:** A checkbox that is currently unchecked.
- Buttons:** A blue 'Register' button and a grey 'Cancel' button.

At the bottom of the page, there is a footer with the Edenchain logo, social media icons, and the copyright notice '© 2018 Eden Partners Inc.'.


3.1 My profile

This link will take the user to a page of his information. From there he can update new information and get public key.

 [Home](#) > [My Profile](#)

Hi, User 1

My Information



Upload profile image

ID

testuser1.gemhanoio@yandex.com

Password

Change pass

Full Name

User 1

Description

Public Key

O28b621dba974f57b919bae8bb831363d

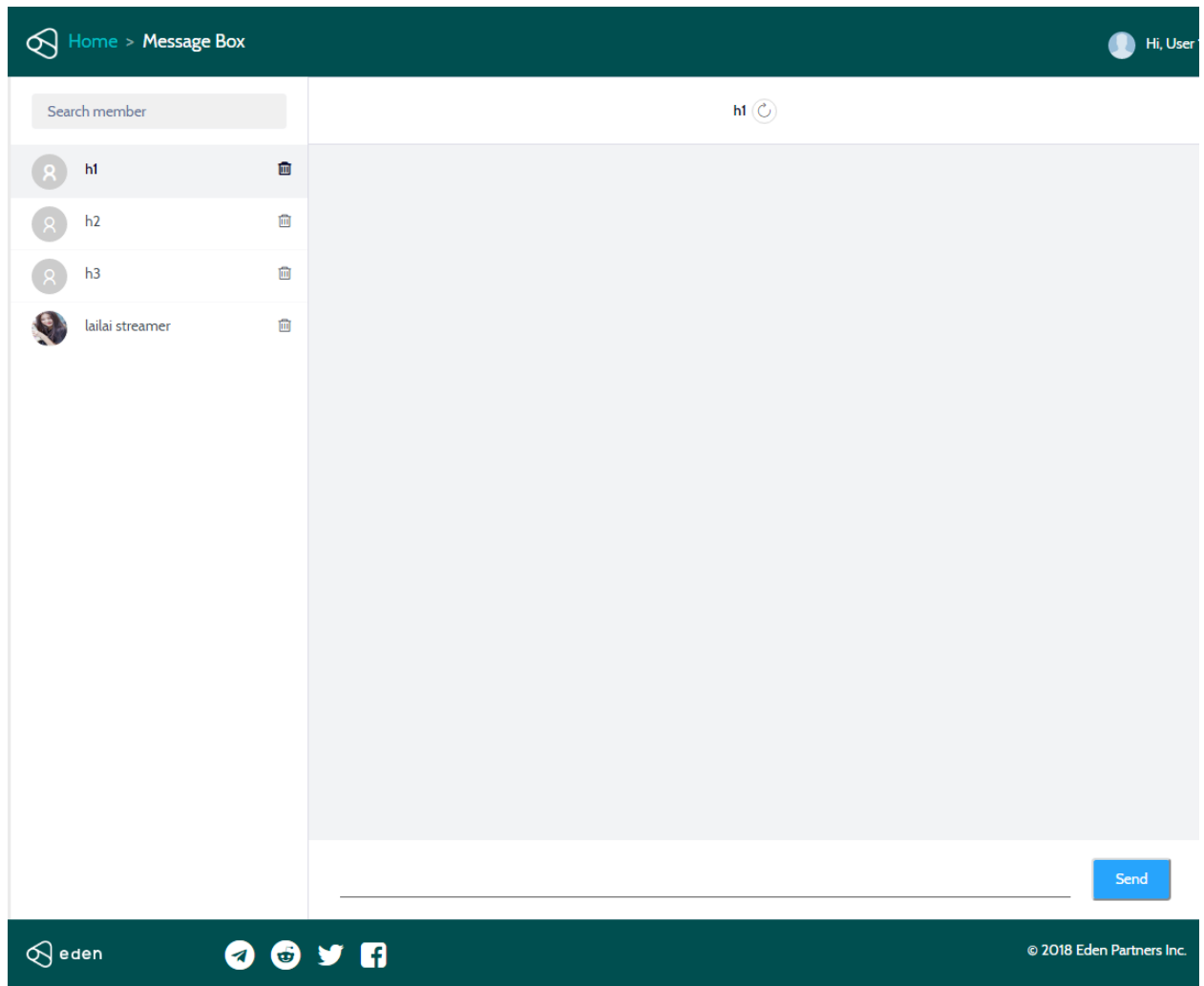
Copy Key

Save Change

Cancel

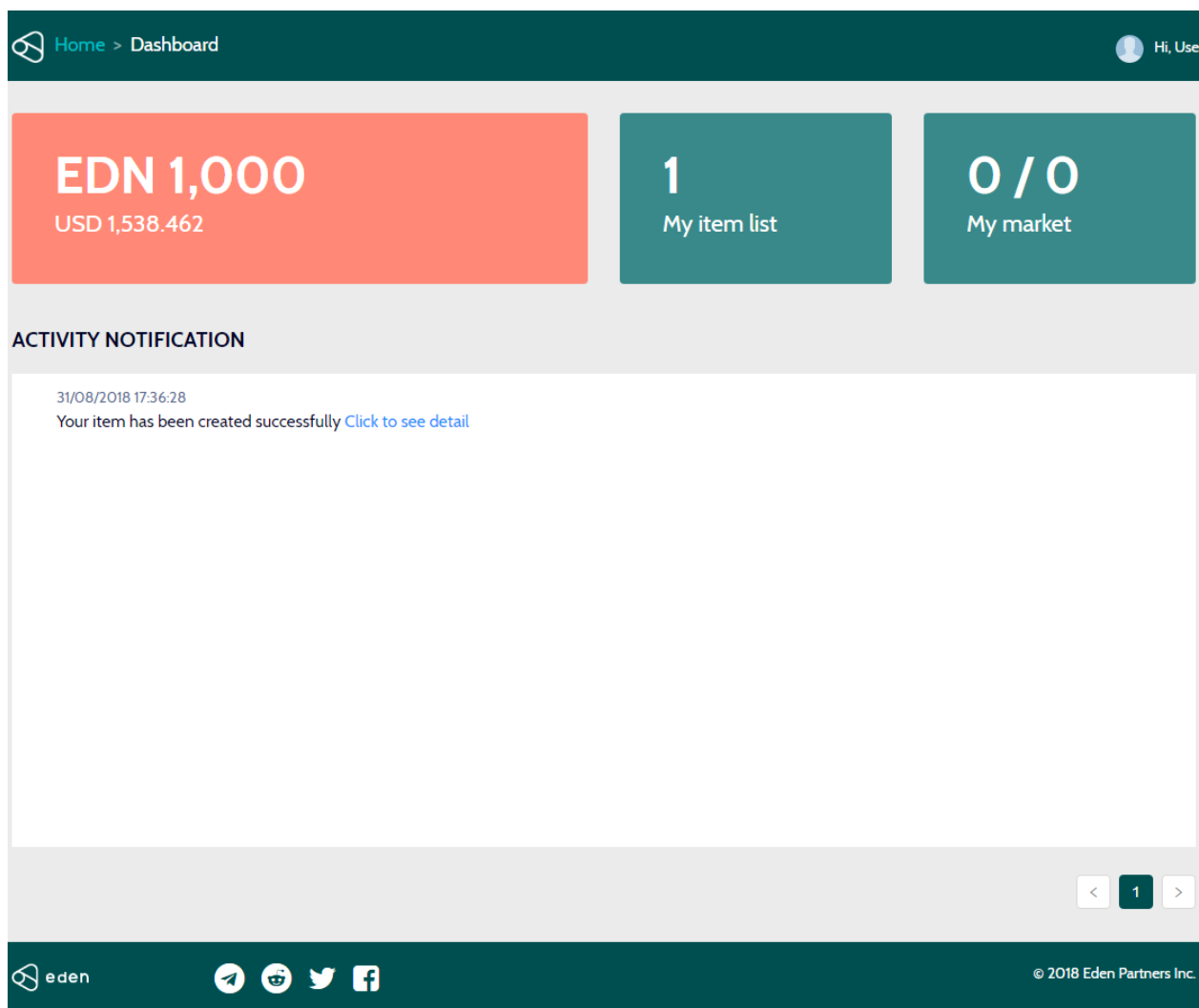
3.2 Message box

This link will take the user to a page in which contains list of member and history message. From there, user can redirect to view member's profile when clicking on name member



4.1 Dashboard

This link will take the user to a page in which they can view activity log, balance EDN and total item list.



4.2 Revenue

This link will take the user to a page in which they can view detail of products that you have bought or sold.

EDN 1,000

USD 1,538.462


Product Management


30/06/2018 ~ 31/08/2018


		IN 1000	OUT 0	
Date	Description	In	Out	Balance
31/08/2018 05:35 PM	Your balance has been charged 1000 EDN	1000	0	1000


< 1 >


4.3 Transactions


 Home > My Transactions Hi, User

All 



Search 






30/06/2018 ~ 31/08/2018 

Type 

Status 

No.	Type	Title	Price	Status	Partner	Comments
1	Purchases	EDN	1,000	completed		0

 1 

     © 2018 Eden Partners Inc.

